

Online Instructor's Solutions Manual

to accompany

US CORNHIGHT IS PROTECTED BY INSTRUCTORS, USE ONLY, FOR **Applied Mechanics for Engineering Technology**

Keith M. Walker Affiliation



Upper Saddle River, New Jersey Columbus, Ohio

This work is protected by United States copyright laws and is provided solely for the use of instructors in teaching their courses and assessing student learning. Dissemination or sale of any part of this work (including on the World Wide Web) will destroy the integrity of the work and is not permitted. The work and materials from it should never be made available to students except by instructors using the accompanying text in their classes. All recipients of this work are expected to abide by these restrictions and to honor the intended pedagogical purposes and the needs of other instructors who rely on these materials.

Copyright © 2008 by Pearson Education, Inc., Upper Saddle River, New Jersey 07458.

Pearson Prentice Hall. All rights reserved. Printed in the United States of America. This publication is protected by Copyright and permission should be obtained from the publisher prior to any prohibited reproduction, storage in a retrieval system, or transmission in any form or by any means, electronic, mechanical, photocopying, recording, or likewise. For information regarding permission(s), write to: Rights and Permissions Department.

Pearson Prentice HallTM is a trademark of Pearson Education, Inc. **Pearson**[®] is a registered trademark of Pearson plc **Prentice Hall**[®] is a registered trademark of Pearson Education, Inc.

Instructors of classes using Walker, *Applied Mechanics for Engineering Technology*, may reproduce material from the instructor's solutions manual for classroom use.



10 9 8 7 6 5 4 3 2 1

ISBN-13: 978-0-13-173455-5 ISBN-10: 0-13-173455-5

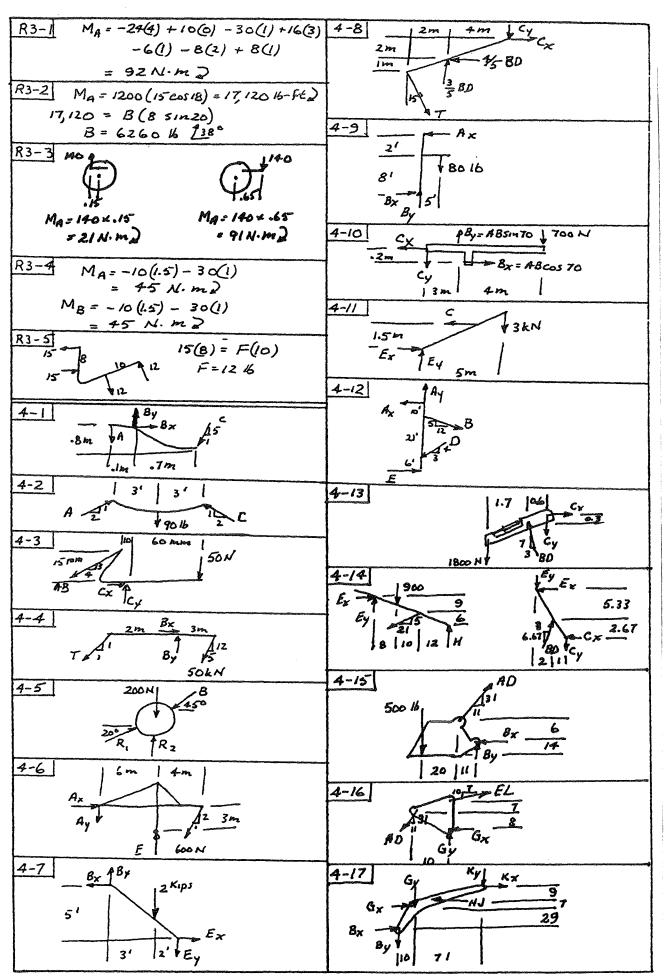
-1 24 + 8x - 12x = 8x	1-17 R = 5in 0 = 36.9°
8x - 12x - 8x = -24	R=131n -= 67.4°
X = 2	R = 17 += 28.1°
1-2 12+6X+3=27 $6X = 27-12-3$	1-18 tan 20 = A A = 2.18 in
x = 2 $1-3$ $28 = 3x + 5x$	tan 40 = A = 3.36 Ff
72 ~	'
$=\frac{4}{12} \times + \frac{5}{12} \times$	$tan 55 = \frac{20}{A} A = 14 m.$
$=\frac{14}{12}\chi$	1-19 SING = 25 0 = 38.7°
$\frac{28 \times 12}{14} = X$ $\chi = 24$	1-20 tan 65 = 4 y = 8.58 mm
$ \begin{array}{c ccccccccccccccccccccccccccccccccccc$	$ -21 $ $Sin \Theta = \frac{33}{72}$ $\Theta = 27.3^{\circ}$
46 y = 80 y = 1.74	1-22 C2 = 152 + 422 - 2(15)(42) Cos 120
	C = 51.2 cm
$1-5$ 0×8 $176 \times + 24 y = 968$ 2×3 $39 \times -24 y = 168$	1-23 C2=152+252-2(15)(25) Cos 65
215x + 0 = 1136	C = 23.1 Ft
× = 5.28	1-24 (5.5) = 32 + 42 - 2(3)(4) cos +
$1-6$ $X = +2 \pm \sqrt{4 - (4)(13) - 8)^{1}}$	0 = 17.36 (2nd quedrant)
(2)(3) = +2 ± 20.5	$1-2\frac{\pi}{2}$ $(c8)^2 = 55^2 + 90^2 - 2(55)(90)\cos 25$
26	1
= 0.865 01-0.7/2	$\frac{CB = 46.2 \text{ in.}}{1-26}$ $\frac{1-26}{4^2 = 6^2 + 8^2 = 36 \sqrt{8} \sqrt{6} \sqrt{6} \sqrt{6} \sqrt{6} \sqrt{6} \sqrt{6} \sqrt{6} 6$
$\frac{1-7}{x}$ $(3x)x + \frac{5}{x}(x) = 8(x)$	2 2 2 2 2 2 2 2 2 2 2 2 2 2 2 2 2 2 2 2
3x2-8x+5=0	d = 12.7 m
$x = -(-8) \pm \sqrt{(-8)^2 - (4)(3)(5)^2}$	1-27 (CD)2 = (25)24(4)2-2(25)(4) cos 160
$x = +8 \pm \sqrt{64-60}$	$\frac{c0 = 0.174 m}{1-281 A}$
6	$\frac{1-281}{5in/20} \frac{A}{5in/20} = \frac{50}{5in/20} A = 12719.$
$x = 1.67$ or 1 1-8 $a = 35^{\circ}$ opposite angle	1-29 AC = 640 AC = 913 Ft
b = 180 - 35 - 90 = 55° C = 180 - 55 = 125°	AD 640 AD = 865 Ft Sin42
1-9 a= 80° opposite angle	$\frac{1-30}{5m40} \frac{d}{5m40} = \frac{14}{5m105} d = 9.32 m$
b = 180-80 = 100° C = 100° opposite angle	5 m 40 S m 105
1-10 a=90-40=50°	48
b = 15° opposite angle C = 180-50-15 = 115° d = 180-115 = 65°	1-32 6 X Sin70 Sin40 10 34
e = 65° apposite angle	x = 4.15t n 6
$\frac{1-11}{7} = \frac{ED}{5} = \frac{ED}{5} = \frac{21}{5} \times 5 = 15 \text{ in.}$	1021
1-12 $CE = 12.5 8 = 5 $ $CE = 12.5 + 8 = 20m$	11.46 included angle = 11.46
$1-13$ $A=20 \sin 38^\circ = 12.3 m$	$\frac{1-34}{10}$ $\cos 50 = \frac{y}{10}$ $y = 6.43 \text{ in}$
1-14 COSO = 4 0 = 66.4°	h = 10 - 6.43 = 3.57 in.
1-15 tano = 6 A = 16.5 Ft	1-35 X = 3.3 COS 55 = 1.9 in.
1-16 tan 70° = 4 y = 11m	$y = 3.3 \sin 55 = 2.7 in.$
y=1/m	1-36 Corner Width = 1.875/cos30 = 2.17 in.

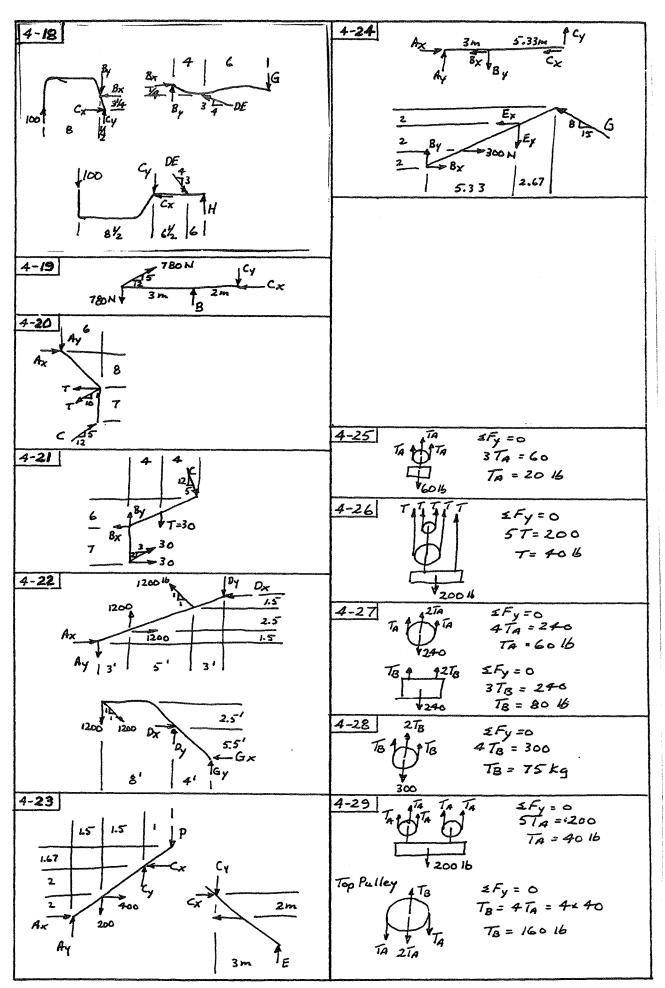
d2 = (3.75)2+(3.75)2-2(3.75)2cos/20 $\frac{RI-4}{5in\phi} = \frac{2.8}{5in40}$ $\phi = 53.5^{\circ}$ d=6.49 cm > c2 = .52+22-2(.5/2) cos 105 1-381 @= 180-40-53.5 = 86.5° RI-5 (160)2=(120)2+(85)2-2(120)(85)cos = C=2018 m 2.18 - 5 d= 12.8° Sin/of Sind :- 0= 12.8° 0 = 101° R1-6 $\frac{5}{\sin 40} = \frac{3}{\sin 4}$ 0 - 22.69° x2 = 202 - 92 X = 19.979 Ø=180-2269-40= 117.30 tan 340 = d R = 5 | R = 6.91 m d = 13.476 RI-7 original triangle ABC h = 13.476+.33 = 13.867m 1-40 0 (BD) = 32+22-2(3)(2) cos 120 $\frac{2}{\sin \phi} = \frac{1.8}{\sin 50}$ $\phi_1 = 5830$ BD = 4.36 m $(2)(80)^2 = 3^2 + 2^2 - 2(3)(2) \cos 50$ 180-50-58.3=71.70 AC = 1.8 AC = 2.23 BD = 2.29 final triangle ABC A drops 4.36-2.29 = 2.07m 1-41 $x_1 = \frac{2}{\tan 30} = 3.47$ 3 / (BC) = 22+2.232-2×2.23 Cos 80° BC = 2.72 dz=6 325 d,= 2 = 4 $\frac{2}{\sin \phi_2} = \frac{2.72}{\sin 80} \quad \phi_2 = 46.4^{\circ}$ 5/n = 3.25 : 0 = 1/2.7° 0=717-46.4=25,3° R1-8 | (AC)2=.52+.22-2(.2)(.5) cos 6° Ø= 37.3° $\frac{\chi_2}{\sin 37.3} = \frac{3.25}{\sin 30}$ $\chi_2 = 3.94$ AC = 0.302 302 5 5/n6° 5/n6 0 = 170° Moriz. dist. = 3.47+3.94=7.4/m. 1-42 511105 = 2.5 511105 = 5110-0 -G-= 23.7° Φ=360-170-80-70 -2 B Ø= 186-23-7-105 = 57.30 (B1)2=(2)2+(302)2-2(-2)(302) Cos 40 $\frac{d}{5 \ln 5/.3} = \frac{6}{5 \ln \log 5} d = 4.85 m$ CB' = 0.197m X = 2.5 sin 51.3 = 1.95 m RI-9 (AB)2 = (20)2+(60)2-2(20)(60)605115 1-43 5in Q = 13.5 AB = 70.81 Di = 21.10 20 = 70.81 = 14.86 : 02 = 4-2.2° SIn 115 €3 = 42.2° $\frac{8}{5in\phi_i} = \frac{5}{5in_{30}} \phi_i = 126.870$ R1-10 04 = 21.1° -= 90-21.1 = 68.9° .:d, = 23./3° 0 = 68.9+42.2=111.1° $\frac{X_1}{\sin 23.13} = \frac{5}{\sin 30}$ $X_1 = 3.928$ RI-1 X = 15 cos 25 = 13.6 m y = 15 sin 25 = 6.34 m $\frac{8}{\sin \phi_2} = \frac{5}{\sin 20} \quad \phi_2 = 146.82^\circ$ R1-2 cos $18 = \frac{4.5}{B}$ B = 4.73 m:.d, = /3.18 ° tan 18 - A = 1.46 m $\frac{x_2}{\sin 3.18} = \frac{5}{\sin 20} \quad x_2 = 3.333$ 92 = 62 +5-2 - 2(6)(5) cos & horiz. dist. of C = 3.928-3.333 = 0.595 in or 0 = 109.5° (2nd quadrant) RI-11 (40)2=(35)2+(45)2-2(35)(45) Cos + 0 = 58.4°

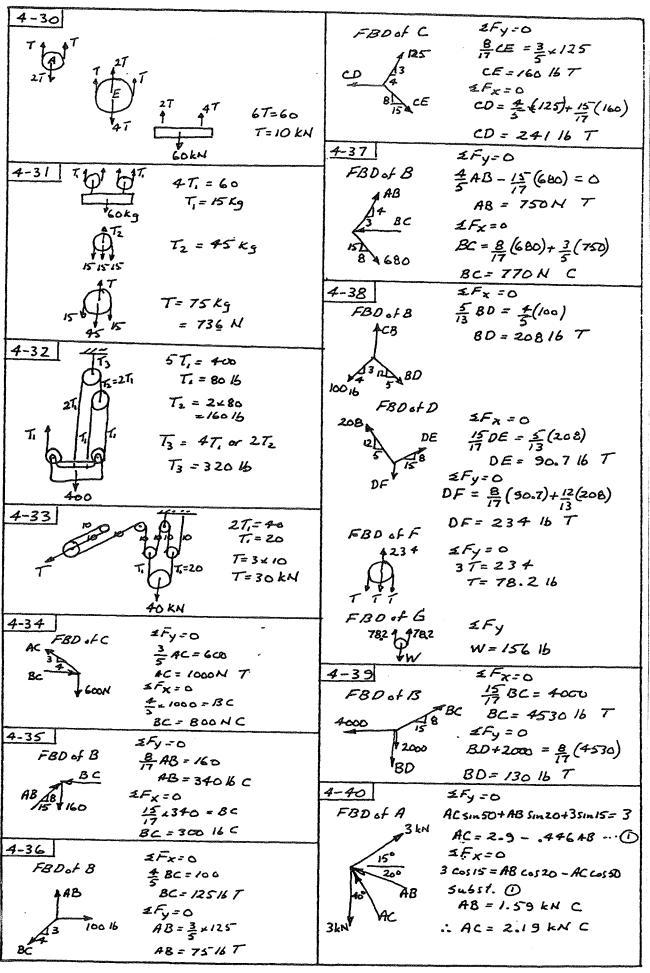
R1-121 AC2 = 42+52-24445 Cas 1431 2-14 $R^2 = 400^2 + 150^2 - 2(400)(150)(6540)$ AC = 8.54 h = 5 sm 36.9 = 3 R = 301 16 48.79 (0) 0 = 4 0 = 60° 301 301 = 150 Sin40 = Sin & -O- = 18.7° (AC') = 4452 2×9×5 COS60 30+187=48.70 AC' = 4.58 2-15 Sin 0 = 2.5 0 = 22.6° AAC = 3.96 m 100 16 A 22.60 R = 42.7 16 A8 Sin 134.8 = 100 Sin 22.60 2-2 60.216 My 126 16 M. 3 1060 16 32.6 R= 18516+ R = 80.816 21. R=53915 1682 (11.3 $\frac{R}{\sin 157.4} = \frac{100}{\sin 11.3}$ R = 7210 16 327 2-4 R= 15.2 KN 23.20 R = 196 16 1120 R = 10.2 MN 78.7 R = 25 N \$36.9 2-/6 R= 632 N 35 2-5 *→ - 3*6.9° R = 17 16 A 15 180 - 55 - 36,9 = 88.16 R = 5 Kips /88.16 2-7 ⊕ = 9.5°° tan & = 250 2-17 .. R = 1.5N KN [29.5° Px = 25 5120 = 8.5516 Py = 25 Cos 20 = 23.5 16 \$ $2-8 \mid R = \sqrt{(1.5)^2 + 4^2} = 4.27$ Px = 2 Cos50 = 1.29 Kips -€ : 69.4° Py = 2 SIN 50 = 153 Kips 9 69.4412 = 81.4° Px = 20 cos 30 = 17.3 16 = R = 4.27 kN /81.40 Py = 20 sin 30 = 10 16 \$ 2-9 R= 1302+2021 ten 30 = 56.3° = 36.1 16 76.30 2-18 Fx = 8/7 285 = 40 N -56.3+20 = 76.30 Fy = 15/17 x 85 = 75N P Fx = .707 × 40 = 28.3 KN 2-10 R2 = 1202 + 2502 - 2(120)(250) cos 122 Fy= .707x40 = 283 KN + R = 300 N 80 Fx = 4/5 × 120 = 96 N -> 330 = 250 A = 40° Fy= 3/5×120 = 72N 1 SINIZZ SING 40+40=800 Fx = 12/2 x 52 = 48 kN . Fy = 5/3 = 52 = 20 KN+ R2= 302+402-2(30)(40) cos 130 2-11 2-19 Fy = 3016 7 Fx = 5216 -> R= 63.6 KN /38.8° Fy = 75.2 Kips + Fx = 27.4 Kips Sin \$ = 31n50 d = 28.8° Uy = 400 F/sec 1 Ux = 300 F/sec = Uy = 16 mph + Ux = 30 mph -R2= 202+152-2(20)(15) cos 100 2-20 Fx = 200 Cos 38 = 158 16= R=27 15 /61.80 Fy = 200 Sin 38 = 123 16 T O = 46.8 6 20 Fx = 28 Sm 25 = 11.8 Ft/sec= SINION SINO 46-8+15=61.86 Fy = 28 cos 25 - 25.4 Ft/sec + R2 = (6.5)2+(8) - 2(6.5)(8) cos 151.60 Fx = 190 Sin 63 = 169 16-2-18 Fy=190 cos63= 86.316 \$ R= 197.7 Fx = 860 Cos 20.5 = 806 16 R = 14.1 KN 33.50° Fy = 860 Sin 205 = 301 15 $\frac{6.5}{5in\phi} = \frac{14.1}{5in/57.6} \qquad \phi = 12.7 \circ 21.8 + 12.$ 21.8+12.7=34.50 Fx = 1.8 cos 80 = 0.3/3 kN-2-21 Fy=18 SIN80 = 1.77 KN + 2-22 Ax = 637.6 cos 45 = 45/ N-Ay = 451 N+

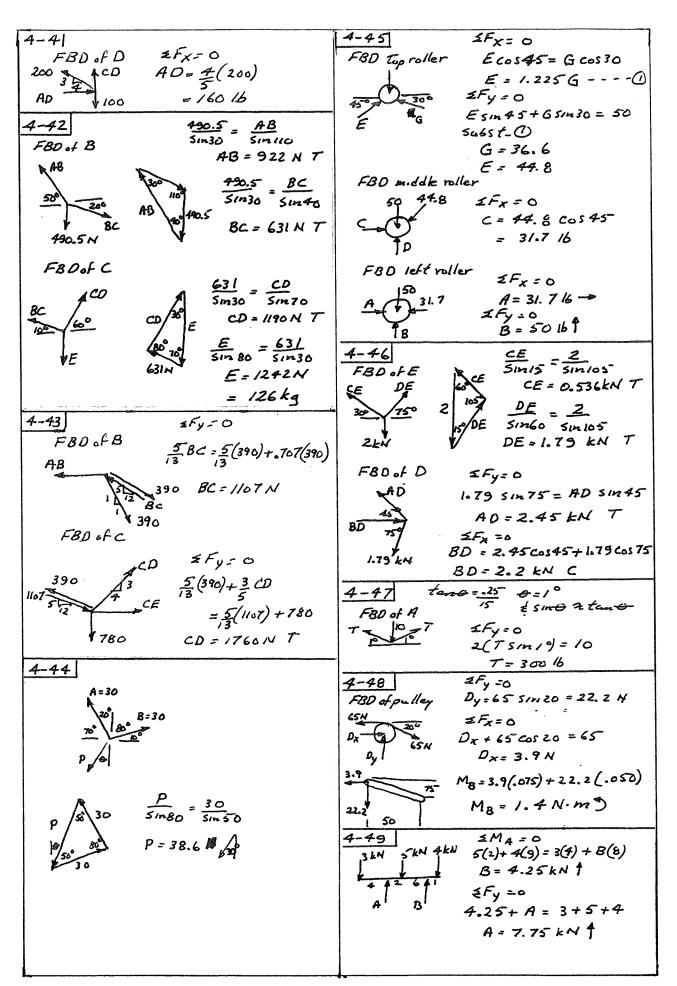
7	
2-23 Py= 100 sin 40 = 64.3 N 20	$\frac{2-35}{13}$ $R_{x} = \frac{12}{13}$, $52-20-\frac{3}{5}(30)-40$ cas 80
Px = 100 cos40 = 76.6N 200	
	= +3.054
$Q_y = 12 \cos 10 = 11.8 \text{ kN} \sqrt{70^{\circ}}$	$R_y = 5(52) + 4(30) - 40 sin 80$
Qx = 12 sin 10 = 2.1 kN /200	
Ry = 40 sin 16.8 = 11.6 N \$700	= 4.608 R = 5.53 kN 56.5°
Rx = 40 cos 16.8 = 38.3 N 20°	K = 5.53 KN /30.3
2 2/1	2-36 Rx = 70 cos 25 + 150 sin 30 + 200 cos 70
	× 206.8
D < 1/15/	Ry = 70 sin 25 - 150 cos 30 + 200 sin 70
P=1.29 kN	= 87. 6
2-25 Fx = 20 51230 = 1016 15°	R = 225 h 23°
2-26 Py = 80 sm3z = 42.4 N \ 1700	2-37 Rx = -40 sm 20-20 cos40 + 12 (39)
Px = 80 Cos 32 = 67.8N /20°	= +6.99
2-27 120 25 COS/2° = F	Ry=406520-205m40-5-239
F= 24.5 16 /300	0.77
	R = 12/5/54.36
2-28 Px = 400 Cos 10 100	R2-1 R = 65 N . R
P 400 41 106	2 0 50111 / 5
Py = 400 SIN 106 = 69.5 N 106	R= 8.54 kN /8 R= 102 N /8 15
2-29 Ry = \$ 150 + 5 152 = 60 M 7	R2-2 tand = 6 0 = 63.40
$R_{x} = \frac{12}{13} £52 = \frac{3}{5} £50 = 19 N \longrightarrow$	180-30-63.4=86.66
R = 62.6 N \$10	R = 6.7 Kys 869
	R2-3 Rx=-180:cos 4x - 300 cos 10
$\frac{2-30}{5} R_y = \frac{3}{5} \times 50 + \frac{1}{4.12} \times 100 = 54.316$	= - 422.7
Rx = \$x 50 +65 -25 - 4 100 = 17 15 -	Ry = 1805/n45 + 3005/n10 = + 179.4
R = 56.9 16 220°	R = 459 N 230
2-31 Rx = 15(204) - 160 Sm15 + 70 Cos 65	R2-4 Fx= 80 SIN 15 = 20.7 164
= 168.2	Fy = 80 cos 15 = 77.3 16 1
Ry = B(204) - 16 0 COS 15 - 70 SIN65	75 10 6 27 - 15 2 Ft/s -
= - 73.9	Ux = 19 cas 37 = 15.2 Ft/se
R= 184N \23.70	Uy = 19 sm37 = 11.4 Ft/sec 1
	Fx = 2 cos 48 = 1.34 15 ->
2-32 Rx= 90 sm75-70 Cos10-5x104	Fy = 2 sm 48 = 1.49 16 +
= -22	Fx = 920 cos 21.8 = 390 16
Ry= +80 +90 COS 75 +70 SINIO+12-104	Fy = 420 Sin 21.8 = 15616 +
= + 2/1.5	R2-5 Ux = 6 cos 55 = 3.44 m/s=
R = 2/3 15 84.10	Vy = 6 sin 55 = 4.91 m/s
2-33 Rx = 451120+2-3cos 30-55115	
= -0.524	5y = 18 cos 10 = 17.7 m 1
$R_y = 4\cos 20 - 3\sin 30 + 5\cos 15$	
= + 7.09	776) - 37 m/c2
R = 7.11 kn 85.3°	$a_y = 8/7(68) = 32 \text{ m/s} = 1$
	Px= 2/3-(65) = 36.1 N-
2-34 Rx = -1200cos20-700 s/m35	1
= -1530	Py = 3.605 (65) = 54.1 NP
Ry= 1200 SIn20 -700cos 35 - 800	R2-6 mitial Fx = 3 cos 6 = 2.98 KN 2400
= - 963.4	
R = 1810 16 57.87	Final Fx= 3 cos15 = 2.9 kN 1406
Personal and the second of the	

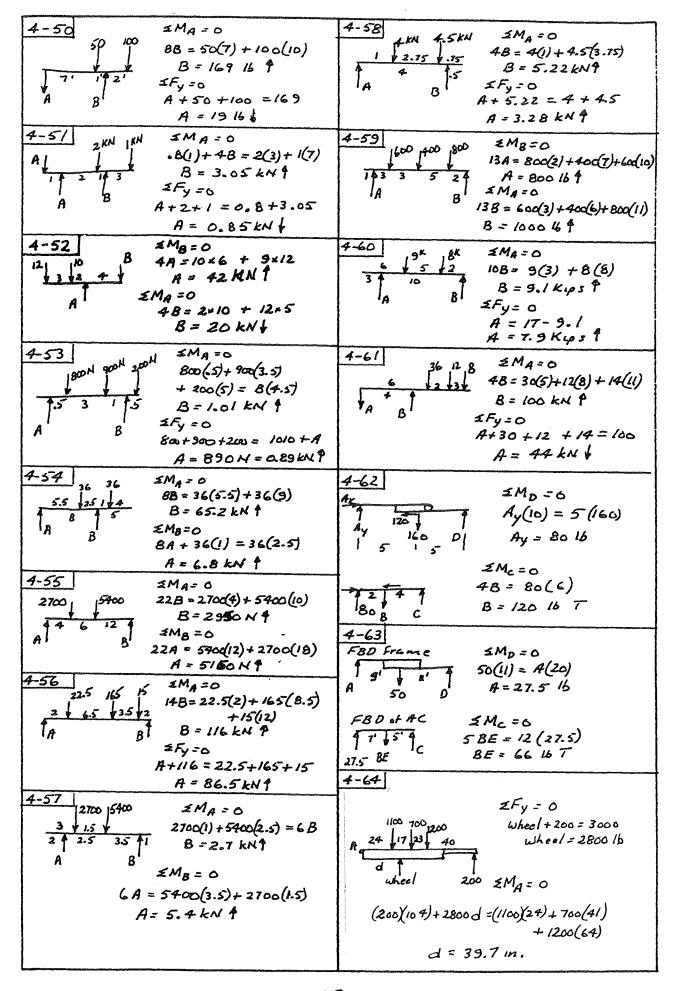
R2-1 Fx = -400 Cos 10+150 Cos 50+200 Sin 15	$\frac{3-17}{1}$ M ₄ = -4000(8) - 1500 (68)
= -245.7	= -134,000 16-in = 11.2 Kip-ft 2
$F_{y} = +300 + 400 \sin 10 + 150 \sin 50 - 200 \cos 15$ = $+291.2$	Mg = 4000 (38) - 1500 (22)
R = 381 N 49.8°	= 1/9,000 15-12
	= 9.92 Ky-Ft)
$R_{2}-8$ $R_{x}=120-\frac{12}{13}(26)-\frac{8}{17}(170)$	3-18 Moment about wheels = hitch load x 2
= +16	= 45x2
Ry = -90 -5/26) + 15 (170)	290 N.M
= +50	Moment about wheels = dolly load x 1.5
R = 52.5 N /n.3°	dolly load = 60N
3-1 M4 = -12x2 -9x1-24x2 +10x4	3-19 Top Arm MB = (30 cos 21.1)(34)
+30 ±3 - 16±3	= 952 16-In)
MA = 1 16-FE)	Bottom Arm Mc = (30 cos21.1)(32.77)
3-2 MA = -48+2 +36+1-20+4+15+3	= 917 b. ind greater moment in upper arm
$M_A = 95 \text{ N·m} 2$	3-20 MA = MB = 8(2) = 16 N-m 2
$M_{A} = + (60)(20) + (36)(32)$	$\frac{3-21}{M_{A}}M_{A}=1.294(.3)-2(.5)$
MA = 2350 16-12)	= 0.612 kN·m 2
$3-4$ $M_A = -5.66(.5) - 3(.5) - 5.2(.3) - 4(.4)$	3-22 MA = -10(4 cos10) + 8(6)
$M_A = 7.49 Nm 2$	= 8.6 16-FE*)
3-5 MA = -160(7) + 400(10) - 800 (2)	3-23 po 160 MA = -Am/2) - 60(4.2) = -4/2
Ma = 1280 B-FE)	$\frac{3-23}{60} = \frac{80}{412} = \frac{412}{60} = $
3-6 Ma = - 800 (5 Sin 38)	
= 2460 N·md	30N MA = 30x.376 = 11.3 N·m 2
3-7 MA= 850 (6351n30) = 26,800 16-12	3-25 MA = 10(8) -25(15)
3-8 Mc = 1800 × 2.3 = 4140 N·m)	= 2.80 15-192
MB = (1800)(1.7) = 3060 N·m3)	3-26 1500 500(4) = F x . 15
3-9 MA = 360(24) -150(18) = 594016-129	
3-10 Mp = -36(15)+15(8) = 42016-12	8 : A = 13 3 00 - 8 500 B = 13 300 4
3-11 MA = F = d 500 = PCOSZB(1.B) P = 3 15 N 750	
3-12 MA= 200(3)+360(6)-150(4)	3-27 M = 20 x 8 40 by 4, \$40 b
= 2160 Nm)	3-28
3-13 MA = 90(.1) -120(.24)	613 = F(4) F= 4.5 N 4.5N 4.5N
= 19.8 H.m2	2 - 2/3
3-14 MA = -60(3) + 240(1) + 200(0) + 80(0)	0.4(B)=F(.25) 12.8/
= 60 kN·m2	F=12.8kN 12.8
3-15 MA = (1200 cos20) 1- (1200 sin20) 9.5 + (600) 4.5	3-30 26.7 H 26.7 N
+(160)15 +(120)6 = 889 16-5£7	$4(2000) = F(300) \frac{1}{300}$ $F = 26.7 \text{ M}$
3-16 Ma = (500 sin/5)(2 cos 25)	
+(500 cos 15)(2 51m25)	3-31 4(2000)= 50 F 160H
= 643 N m 2	F=160 N 50 mm
643 = Fx .8 Cos25	John 1
F= 887 N	

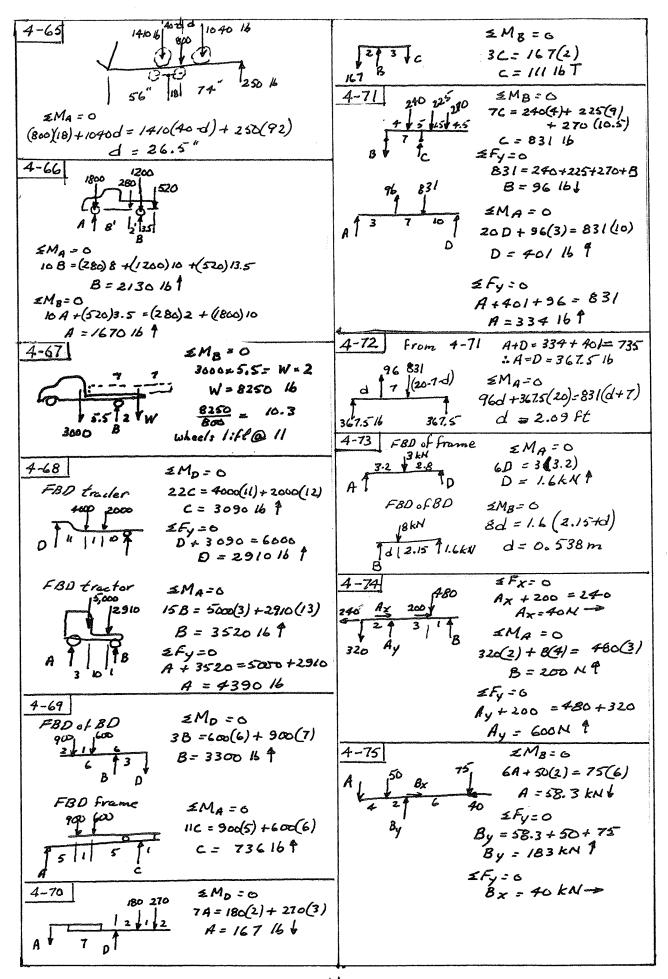


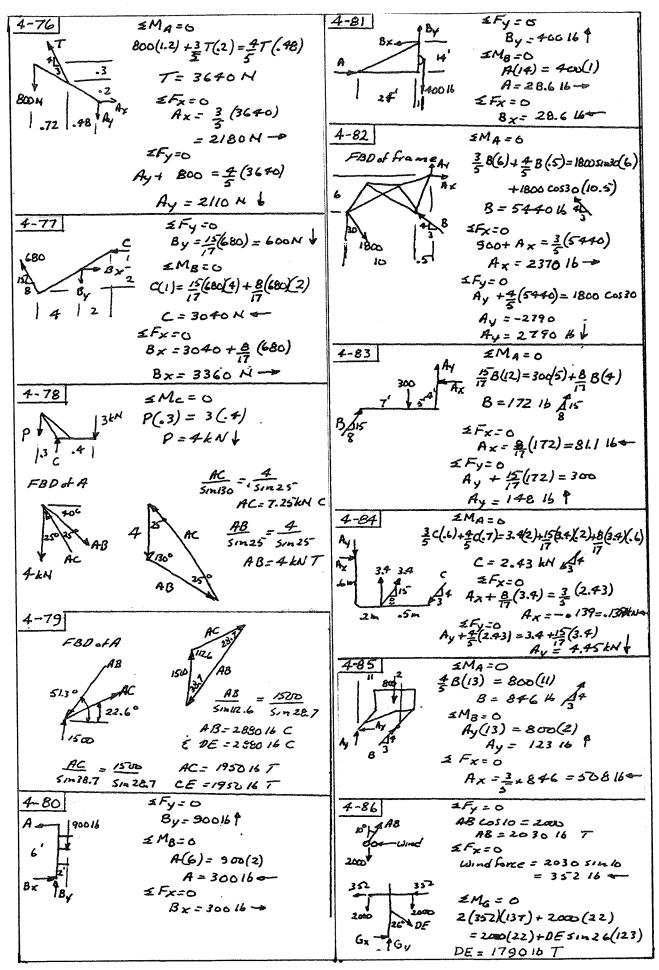


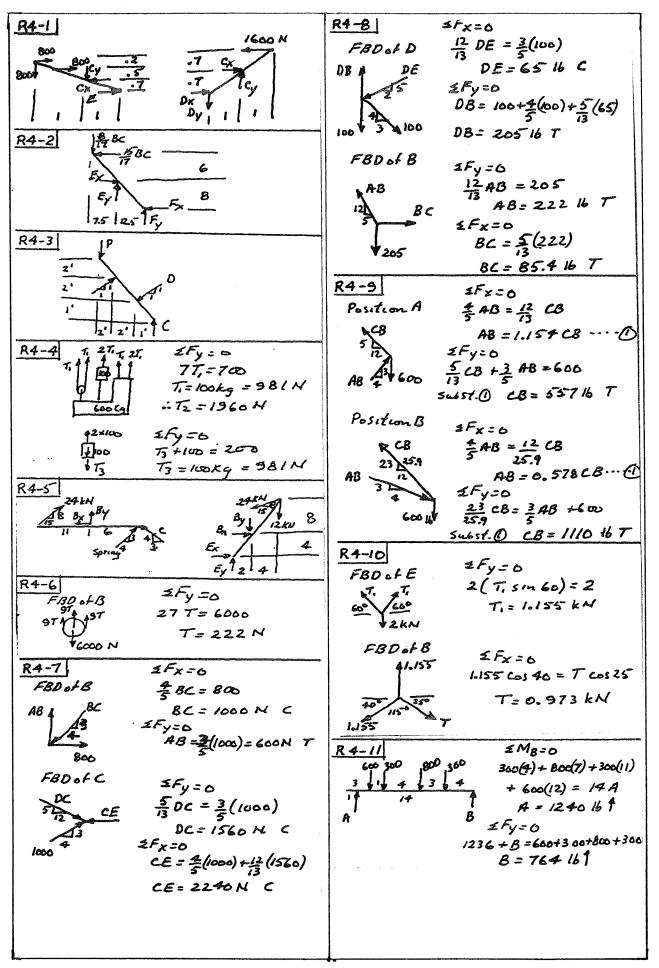


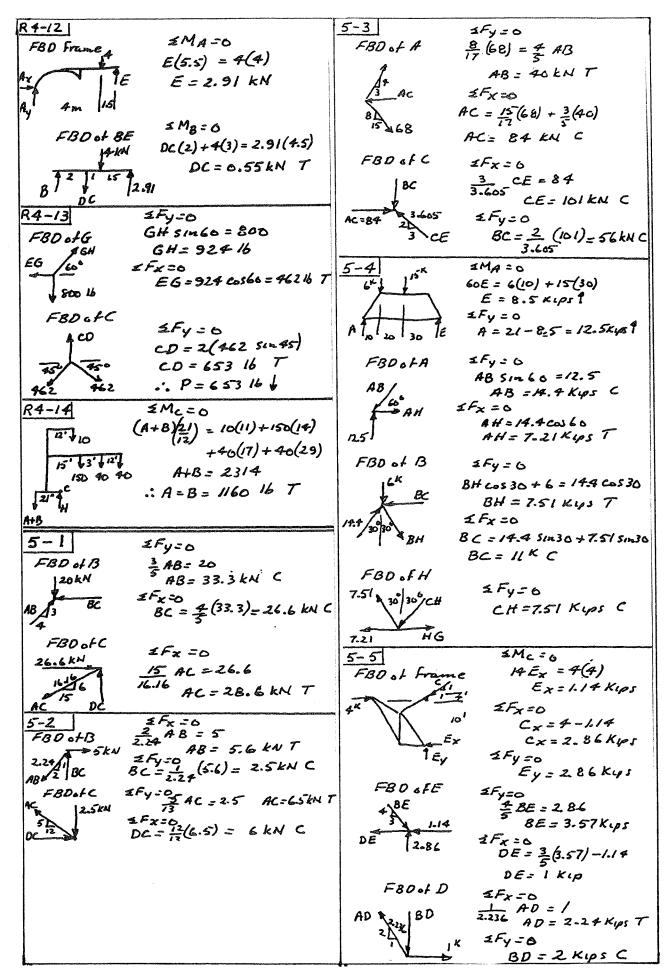




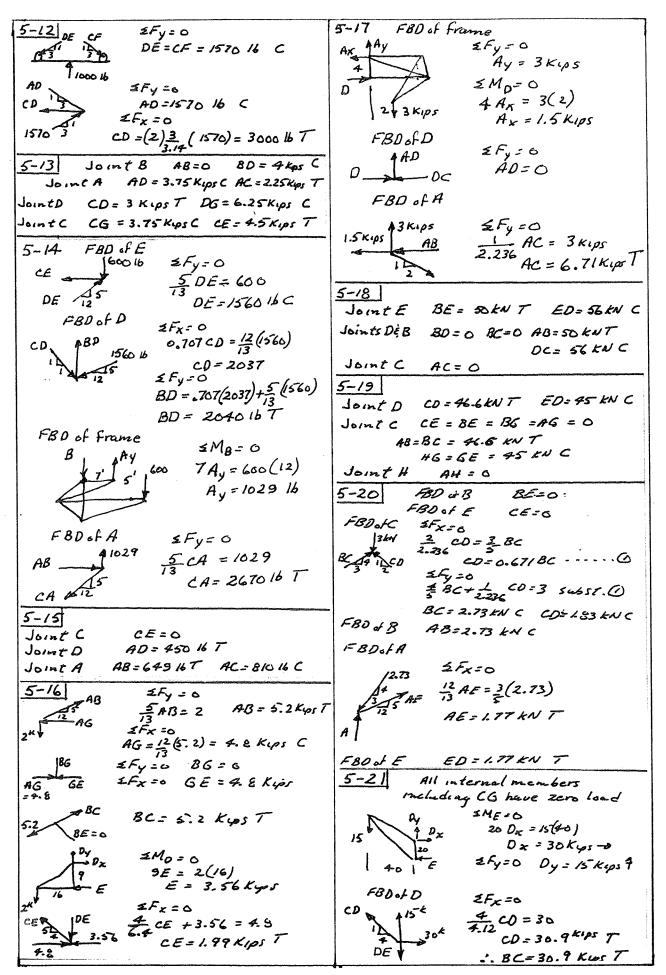


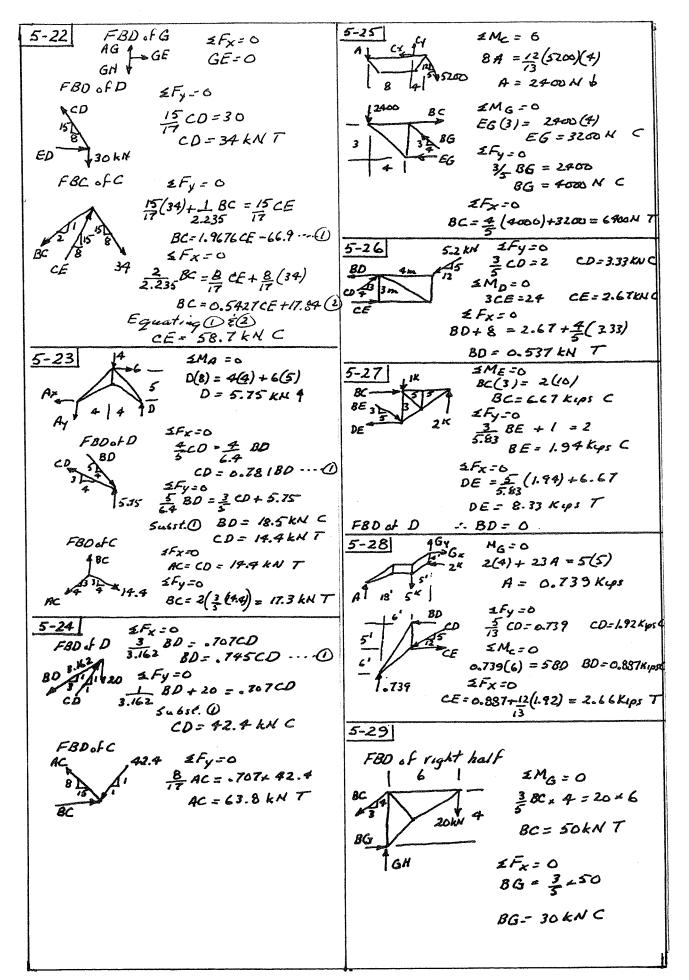


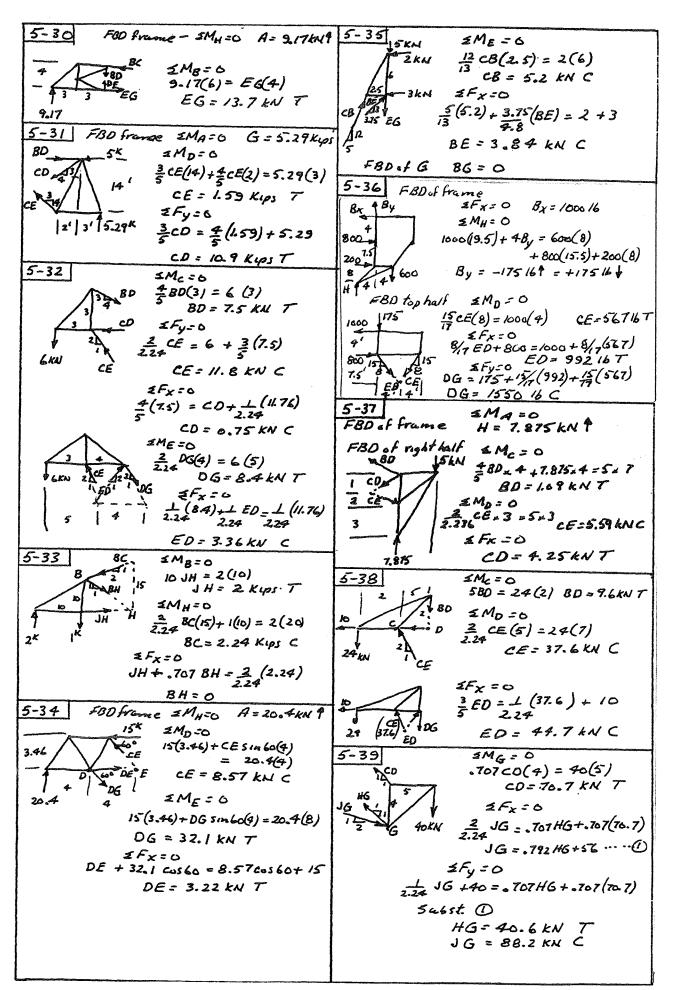


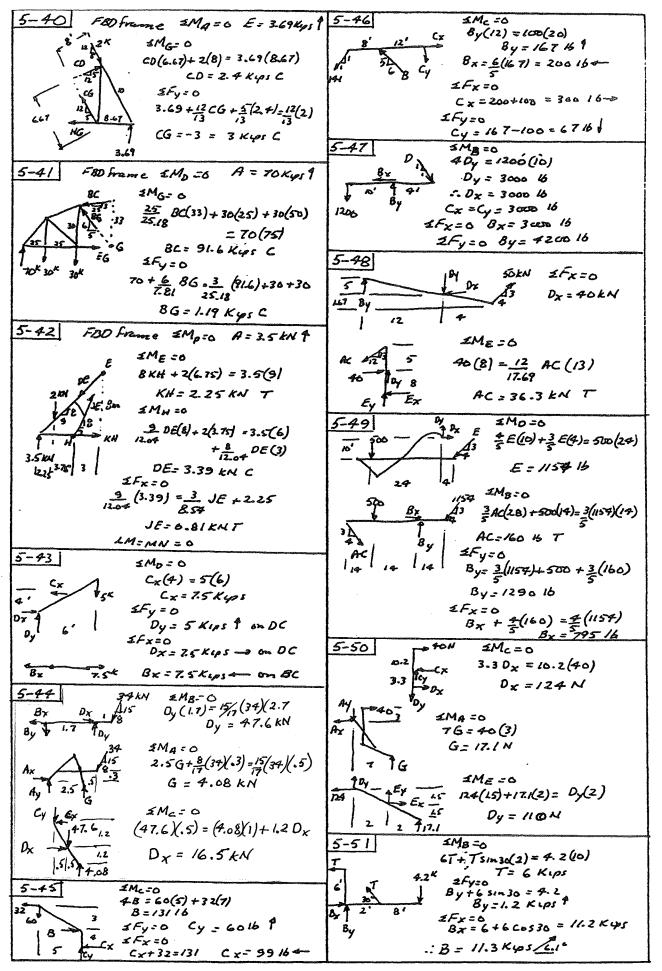


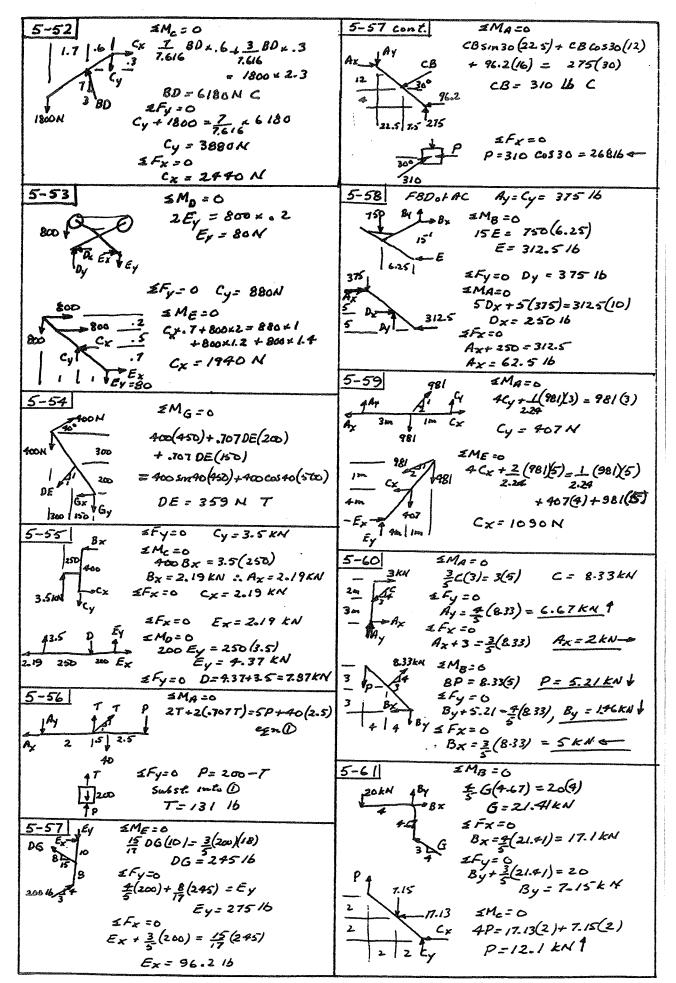
5-6 5-8 cont. IMA=0 1Fy = 0 $\frac{1}{3.16}D8(2) = 20(2.5)$ FBD Frame 5 BG + 5 (1090) =1400 FBO of B 2.5 m DB = 79 kN C BG = 418 16T 1400 BE 4Fy=0 2Fx =0 Ay +20 = 3 (79) $BE + \frac{2}{5.385} \left(418\right) = \frac{2}{5.385} \left(1096\right)$ Ay= 55 KNV 5.385 1090 BG 20th 2Fx=0 BE = 250 16 T Ax = 1.16(79) = 25 kN4 5-91 FBO at A Joint C BC= 3.33 Kyps T DC = 2.66 Kys C 2Fy=6 AB = 2.66 KysT BD = 2 Kips C Joint B 0.707 AB = 55 AD = 11.4 KIPS T ED = 13.3 KIPS C AB = 77.8 KN T Joint D AE = 3.33 KysT FE = 16 Kys C Joint E AC+25 = .707(77.8) Joint F AF = O AC= 30 KN C 1Fy =0 5-10 F80.FC $\frac{3}{5}(8C) + \frac{3}{5}CD = 8$ but 8C = CDZFX =0 &BC CD=BC = 6.67KN C 2 2 3.6 $\frac{3}{3.6}BC = 30$ IFX = 0 BC = 36 KN T $\frac{8}{8.54}8E + 2 = \frac{4}{5}(6.67)$ 20KM BE = 3.55 KN T IMB = 0 $\frac{2}{2.236}$ AE(2.5) = 20(8.5)FBD of frame AB = 3 (6.67) + 3 (3.55) AE = 76 KN C AB = 5.25 KN C 6.67 SFX=0 Bx=1 (76)= 34 KN AE ÅZ 854 AD = 4(667) AD=569KNT DE & Fy = 0 2Fy=0 By+20 = 2.236 (76) DE = 3(667)+3 (569 = 6 KN C By = 9E KN 6 FBD of frame FBO of D 2Fy=0 *長ED=20* ED=52kNC Ay = 3K.PS 1Fx:0 2ME-0 CD= 12(52) = 48 KN T 6Ax = 3(13) AX = 6.5 KIPS FBOotC FBO of A 1Fx=0 6.5 Kps 3K1ps CE = 67.8KNC .707CE = 48 3Fy=0 2Fy=0 AB= 6.5 SPUT C8=.707(67.8)= 48 KNT VAE FBD of C. FBOot B IFX TO ≤Fy=0 13Kips BE = 34 EN T 13 DC = 3 48 OC = 3.25 Kips C 2Fy=0 2Fx = 0 5-8 BC = 5 (3.25) 13 (650) = \$ ED FBDOFD BC = 1.25 Kips T ED= 750 16 C FBD of B co= 3(750)+5(650) 5FX= 0 1.25 Kips 4 E8 +1.25 = 6.5 6.5Kips CD = 700 15T FBD of C \$F, ' ± 0 EB= 6.56 Kips C 1 CE = 700 CE=15706C 2Fy=0 2Fy=0 CB= 2 (570) = 1400 16 T 80 = 3 (6.56) BD = 3.94 Kips T SMG=0 9 5.585 48(4) = 200(9)+60(3) AB= 1080 16 T

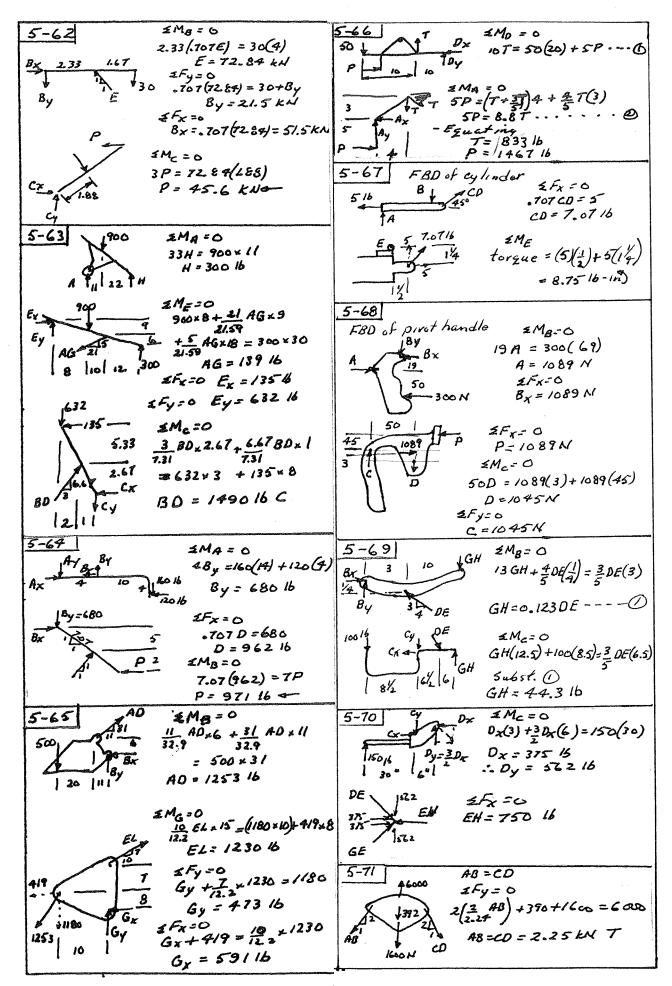


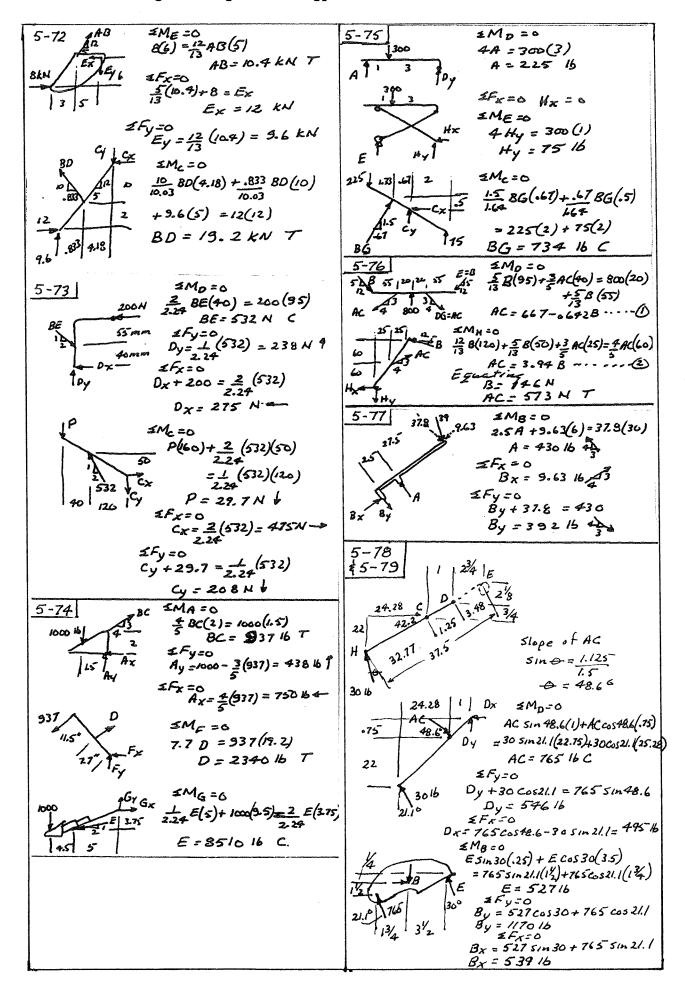












Visit TestBankDeal.com to get complete for all chapters