2016 Tax Summary (Federal)

| Ru | ıddv-Ch | apter 4 Problem | | | Chapter 4 Problem | caciaij |
|------------------------------------|--------------|------------------|-----------------------------------|------------|-------------------|--------------|
| Total income | iuuy-Cii | iapter 4 Froblem | Non-refundable tax credits | iuuy-c | mapter 4 Froblem | |
| Employment * | 101 | 16,500 | Basic personal amount | 300 | 11,474 | |
| Old Age Security | 113 | | Age amount | 301 | 7,125 | |
| CPP/QPP benefits | 114 | | Spouse / eligible dependant * | 303 | 7,634 | |
| Other pensions | 115 | | Family caregiver amount | 367 | | - |
| Split-pension amount | 116 | | Infirm/caregiver * | 306 | 11,455 | |
| Universal Child Care Benefit | 117 | | CPP/QPP/PPIP/EI * | 308 | 310 | - |
| Employment Insurance | 119 | | Volunteer firefighters' amount* | 362 | | |
| Taxable dividends | 120 | | Canada employment amount | 363 | 1,161 | |
| Interest | 121 | | Public transit passes amount | 364 | | |
| Limited partnership | 122 | | Children's arts amount | 370 | | |
| RDSP | 125 | | Home buyers' amount * | 369 | | |
| Rental | 126 | | Adoption expenses | 313 | | |
| Taxable capital gains | 127 | | Pension income amount | 314 | | |
| Support payments | 128 | | Disability amount | 316 | | |
| RRSP | 129 | | Transfers * | 318 | 8,001 | |
| Other | 130 | | Interest on student loans | 319 | -,,,,,, | - |
| Self-employment * | 135 | | Tuition / education | 323 | | |
| Workers' compensation and | | | Medical expenses | 332 | 3,430 | |
| social assistance | 147 | | Subtotal | 335 | 56,390 | |
| Total income | 150 | 16,500 | Credit at 15% | 338 | 8,459 | |
| | | | Donations and gifts | 349 | 0,400 | |
| Net income | | | Non-refundable tax credits | | 8,459 | |
| RPP | 207 | | | 350 | 0,439 | |
| RRSP * | 208 | | Total payable | 404 | 0.475 | |
| Split-Pension Deduction | 210 | | Federal tax | 404 350 | 2,475 | |
| Union and professional dues | 212 | | Non-refundable tax credits | | 8,459 | |
| UCCB repayment | 213 | | Dividend tax credit | 425 | | |
| Child care expenses | 214 | | Min. tax carry-over/other * | 426 | | |
| Disability supports deduction | 215 | | Basic federal tax | 429 | | |
| Business investment loss | 217 | | Non resident surtax | ٦ ٦ | | |
| Moving expenses | 219 | | Foreign tax credits / other | 405 | | |
| Support payments | 220 | | Federal tax | - | | |
| Carrying charges and interest | 221 | | Political/inv. tax credit/other * | 410 | | |
| CPP/QPP/PIPP * | 222 | | Labour-sponsored tax credit | 414 | | |
| Exploration and development | 224 | | Alternative minimum tax | 417 | | |
| Employment expenses | 229 | | WITB Prepayment (RC210) | 415 | | |
| Social benefits repayment | 235 | | Special Taxes | 418 | | |
| Other deductions * | 231 | | Net federal tax | 420 | | |
| Net income | + + + | 16,500 | CPP contributions payable | 421 | | |
| Net illcome | 200 | 10,000 | El self-employment | 430 | | |
| Taxable income | | | Social benefits repayment | 422 | | |
| Canadian Forces personnel | 244 | | Provincial/territorial tax | 428 | | |
| Home relocation loan | 248 | | Total payable | 435 | | |
| Security options deductions | 249 | | Total credits | 40= | 500 | |
| Other payments deduction | 250 | | Income tax deducted * | 437 | 500 | |
| Losses of other years * | 251 | | QC or YT abatement * | 440 | | |
| Capital gains deduction | 254 | | CPP/EI overpayment * | 448 | 050 | |
| Northern residents | 255 | | Medical expense supplement | 452 | 858 | |
| Additional deductions | 256 | | WITB (Schedule 6) | 453 | 1,972 | |
| Taxable income | - | 16,500 | Other credits * | 454 | | |
| i axable income | 200 | 10,500 | GST/HST rebate | 457 | | |
| | | | Children's fitness amount | 459 | | |
| | Buddy-Ch | hapter 4 Problem | School supply credit | 469 | | |
| GST/HST credit | _ | 1,277 00 | Instalments | 476 | 4,000 | |
| Provincial tax credit | _ | 404 00 | Provincial tax credits | 479 | 150 | |
| Child Tax Benefit | _ | | Total credits | 482 | 7,480 | |
| RRSP contribution limit | _ | 2,970 00 | Balance owing (refund) | | (7,480) | |
| * More than one line is considered | | | Combined belones (reformed) | = | | 7.480) |
| | | | Combined balance (refund) | | | <u>,480)</u> |


Agence du revenu du Canada

T1 GENERAL 2016

Income Tax and Benefit Return

Step 1 – Identification and other information

| - | | | | | ВС | 7 | | |
|---|-----------------|-----------------------------|--|------------------------------|------------------|-----|--|--|
| lden | tification | | | Information about yo | u | | | |
| Print your name | e and address b | pelow. | Enter your socia | I insurance number (SIN) | 527 000 061 | | | |
| First name and initial | | | | , , | Year/Month/D |)ov | | |
| Buddy-Chapter 4 Problem | | | Entor your data | of hirth: | 1949-08-28 | | | |
| Last name | | | Enter your date | | 1949-00-20 | | | |
| Musician | a Ctraat nam | | | of correspondence: | English França | ais | | |
| Mailing address: Apt No – Street N 111 WWW Street | | | Votre langue de | correspondance : | X L | | | |
| PO Box | RR | | Is this return for a deceased person? If this return is for a deceased Year/Month/Da | | | | | |
| City | Prov./Terr. | Postal Code | person, enter th | | | , | | |
| Vancouver | вс | V4H 3W4 | , , , , , , | | | | | |
| | | | | Marital status | | | | |
| | l address | Long registering for online | Tick the | box that applies to your ma | arital status on | | | |
| understand that by providing an er | | | | December 31, 2016 | | | | |
| nail. I have read and I accept the terms and conditions on page 17 of he guide. | | 1 X Married | 2 Living common-law | 3 Widowed | | | | |
| Enter an email address: | | | 4 Divorced | 5 Separated | 6 Single | | | |
| | | - | le le | nformation about your spo | oueo or | | | |
| Information ab | out your res | sidence | | law partner (if you ticked b | | | | |
| Enter your province or territory of | | | Enter his or her | • • • • | 527 000 129 | ı | | |
| esidence on December 31, 2016 : | British (| Columbia | Linter files of field | OIIV. | 327 000 123 | | | |
| | | | Enter his or her | first name: | Natasha | | | |
| Enter the province or territory where | 9 | | Entor his or hor | net income for 2016 | - | | | |
| you currently reside if it is not the | | | to claim certain | | 3,840.0 | n | | |
| same as your mailing address abov | e: | | to claim certain | oreuro. | 3,040.0 | | | |
| f you were self-employed in 2016, | | | Enter the amour | nt of universal child care | | | | |
| enter the province or territory of | | | benefit (UCCB) | | | | | |
| self-employment: | British (| Columbia | of his or her retu | ırn: | 3,840.0 | 0 | | |
| f you became or ceased to be a re | sident of Ca | anada for income tax | Enter the amour | nt of UCCB repayment inclu | ded | | | |
| ourposes in 2016, enter the date of | | mada for moonic tax | on line 213 of his | | | | | |
| Month/Day | | Month/Day | | | | _ | | |
| entry | or depa | rture | lick this box if h | e or she was self-employed | I in 2016: 1 | | | |
| | | | Do not use th | io oros | | | | |



| Do not | 172 | | 171 | | |
|---------------|-----|--|-----|--|--|
| use this area | 1/2 | | 171 | | |

| Residency information for tax administration agreements (For more information, see page 18 in the | ie guide.) | |
|--|------------|--------|
| Did you reside in the Nisga'a Lands on December 31, 2016? If yes , are you a citizen of the Nisga'a Nation ? | Yes 🗌 1 | No 🛛 2 |
| The state of the s | Yes 🗌 1 | No 2 |
| Elections Canada (For more information, see page 19 in the guide) | | |
| A) Do you have Canadian citizenship? | Yes X 1 | No 2 |
| Answer the following question only if you have Canadian citizenship. | | |
| B) As a Canadian citizen, do you authorize the Canada Revenue Agency to give your name, address, date of birth, and citizenship to Elections Canada to update the National Register of Electors? | Yes X 1 | No 2 |
| Your authorization is valid until you file your next tax return. Your information will only be used for purposes permitted under the <i>Canada Elections Act</i> , which include sharing the information with provincial/territorial election agencies, members of Parliament, registered political parties, and candidates at election time. | | |
| Please answer the following question | | |
| Did you own or hold specified foreign property where the total cost amount of all such property, at any time in 2016, was more than CAN\$100,000? | | |
| | s 🗌 1 No | X 2 |
| | | |
| if you had dealings with a non-resident trust or corporation in 2016, see "Other foreign property" in the guide. | | |
| at any time in 2016, was more than CAN\$100,000? | s | 2 |

Step 2 - Total IncomeAs a resident of Canada, you have to report your income from all sources both inside and outside Canada. When you come to a line on the return that applies to you, go to the line number in the guide for more information.

| Employment income (box 14 of all | T4 slips) | | | 101 | 16,500 0 | 0 |
|--------------------------------------|---|------------------------|--------------|------|----------|---|
| Commissions included on line 101 | (box 42 of all T4 slips) | 102 | | | | |
| Wage loss replacement contribution | ons | | | | | |
| (see line 101 in the guide) | | 103 | | | | |
| Other employment income | | | | 104 | | |
| Old Age Security pension (box 18 | of the T4A(OAS) slip) | | | 113 | | |
| CPP or QPP benefits (box 20 of the | ne T4A(P) slip) | | | 114 | | |
| Disability benefits included on line | 114 | | , | | | |
| (box 16 of the T4A(P) slip) | | 152 | | | • | |
| Other pensions and superannuation | on | | | 115 | | |
| Elected split-pension amount (atta | ich Form T1032) | | | 116 | | |
| Universal Child Care Benefit (UCC | CB) | | | 117 | | |
| UCCB amount designated to a de | pendant | 185 | | | | |
| Employment Insurance and other | | | | 119 | | |
| Taxable amount of dividends (eligi | ible and other than eligible) fr | om taxable Canadi | an | | | |
| corporations (attach Schedule 4) | | | | 120 | | |
| Taxable amount of dividends othe | • | 180 | I | | | |
| included on line 120, from taxable | • | 180 | | 404 | Ì | |
| Interest and other investment inco | me (attach Schedule 4) | | | 121 | | |
| Net partnership income: limited or | non-active partners only | | | 122 | | |
| Registered disability savings plan | · · · · · · · · · · · · · · · · · · · | | | 125 | | |
| - togletered areasmy earnings plant | | | | 1.20 | | _ |
| Rental income | Gross 160 | | Net | 126 | | |
| Taxable capital gains (attach School | edule 3) | | | 127 | | |
| Support payments received | Total 156 | Ta | xable amount | 128 | | |
| RRSP income (from all T4RSP slip | | | | 129 | | |
| Other income | Specify: | | | 130 | | |
| Self-employment income | . , | | | 1 | 1 | |
| Business income | Gross 162 | | Net | 135 | | |
| Professional income | Gross 164 | | Net | 137 | | |
| Commission income | Gross 166 | | Net | 139 | | |
| Farming income | Gross 168 | | Net | 141 | | |
| Fishing income | Gross 170 | | Net | 143 | | |
| Workers' compensation benefits (t | pox 10 of the T5007 slip) | 144 | | | • | |
| Social assistance payments | | 145 | | | | |
| | | | | | | |
| Net federal supplements (box 21 c | of the T4A(OAS) slip) | 146 | | | | |
| Add lines 144, 145, and 146 | | | | | | |
| (see line 250 in the guide). | | | | 147 | | — |
| Add lines 101, 104 to 143, and 14 | 7 | This is your to | tal income. | 150 | 16,500 0 | 0 |
| | | | | | | |

Attach only the documents (schedules, information slips, forms, or receipts) **requested in the guide** to support any claim or deduction. Keep all other supporting documents.

Step 3 - Net income

| Enter your total income from line 150 | | 150_ | 16,500 00 |
|---|---------------------------------|-------------|-----------|
| Pension adjustment | | | |
| (box 52 of all T4 slips and box 034 of all T4A slips) | | | |
| | | | |
| Registered pension plan deduction (box 20 of all T4 slips and box 032 of all T4A slips) | 207 | _ | |
| RRSP/pooled registered pension plan (PRPP) deduction | [and] | | |
| (see Schedule 7 and attach receipts) | 208 | - | |
| PRPP employer contributions | | | |
| (amount from your PRPP contribution receipts) 205 | | | |
| Deduction for elected split-pension amount (attach Form T1032) | 210 | _ | |
| Annual union, professional, or like dues (box 44 of all T4 slips, and receipts) | 212 | = | |
| Universal Child Care Benefit repayment (box 12 of all RC62 slips) | 213 | _ | |
| Child care expenses (attach Form T778) | 214 | _ | |
| Disability supports deduction | 215 | _ | |
| Business investment loss Gross 228 Allowable deduction | 217 | | |
| Moving expenses | 219 | - | |
| | | - | |
| Support payments made Total 230 Allowable deduction | 220 | _ | |
| Carrying charges and interest expenses (attach Schedule 4) | 221 | = | |
| Deduction for CPP or QPP contributions on self-employment and other earnings (attach Schedule 8 or Form RC381, whichever applies) | 222 | • | |
| Exploration and development expenses (attach Form T1229) | 224 | _ | |
| Other employment expenses | 229 | _ | |
| Clergy residence deduction | 231 | | |
| Other deductions Specify: | 232 | - | |
| Add lines 207, 208, 210 to 224, 229, 231, and 232. | 233 | • | |
| | ne before adjustments | .234 | 16,500 00 |
| Social benefits repayment (if you reported income on line 113, 119, or 146, see line 235 in the guse the federal worksheet to calculate your repayment. | • | 235 | , |
| Line 234 minus line 235 (if negative, enter "0"). | | <u>,=00</u> | |
| · • · · · · · · · · · · · · · · · · · · | his is your net income . | 236 | 16,500 00 |
| Step 4 - Taxable income | | _ | _ |
| Canadian Forces personnel and police deduction (box 43 of all T4 slips) | 244 | | |
| Employee home relocation loan deduction (box 37 of all T4 slips) | 248 | - | |
| Security options deductions | 249 | - | |
| Other payments deduction (if you reported income on line 147, see line 250 in the guide) | 250 | - | |
| Limited partnership losses of other years | 251 | - | |
| Non-capital losses of other years | 252 | = | |
| Net capital losses of other years | 253 | = | |
| Capital gains deduction | 254 | = | |
| Northern residents deductions (attach Form T2222) | 255 | - | |
| Additional deductions Specify: | 256 | - | |
| Add lines 244 to 256. | 257 | | I |
| 7.00 III.63 277 (U 230. | | <u></u> | |
| Line 236 minus line 257 (if negative, enter "0") This i | s your taxable income. | 260 | 16,500 00 |

Step 5 - Federal tax and provincial or territorial tax

Use Schedule 1 to calculate your federal tax and Form 428 to calculate your provincial or territorial tax.

| Ste | p 6 | , | Refund | or Ba | lance | owing |
|-----|-----|----------|--------|-------|-------|-------|
|-----|-----|----------|--------|-------|-------|-------|

| Net federal tax: enter the amount from line 64 of Schedule 1 (attach Schedule 1, even if the resu | ult is "O") | | 4 | 20 | 0 00 |
|--|----------------------------------|---------------------------------------|--------------------------|----------------------------|--------------------------------|
| CPP contributions payable on self-employment and other earnings | uit 13 0) | | | | 000 |
| (attach Schedule 8 or Form RC381, whichever applies) | | | | 21 | |
| Employment Insurance premiums payable on self-employment and other eligible earnings (attack) | h Sched | ule 13) | | 30 | |
| Social benefits repayment (amount from line 235) | | | | 22 | |
| Provincial or territorial tax (attach Form 428, even if the result is "0") | | | | 28 | |
| Add lines 420, 421, 430, 422 and 428. This | | total paya | | | 0 00 |
| Total income tax deducted | 437 | 500 | <u>00</u> | ı | |
| Refundable Québec abatement | 440 | | —• | | |
| CPP overpayment (enter your excess contributions) | 448 | | —• | | |
| Employment Insurance overpayment (enter your excess contributions) | 450 | | • | | |
| Refundable medical expense supplement (use the federal worksheet) | 452 | 857 | | ı | |
| Working Income Tax Benefit (WITB) (attach Schedule 6) | 453 | 1,972 | 00 | ı | |
| Refund of investment tax credit (attach Form T2038(IND)) | 454 | | —• | ı | |
| Part XII.2 trust tax credit (box 38 of all T3 slips) | 456 | | —• | ı | |
| Employee and partner GST/HST rebate (attach Form GST370) | 457 | | | ı | |
| Children's fitness tax credit Eligible fees 458 X 15 00 % = | 459 | | ┢. | ı | |
| Eligible educator school | 100 | | _ | | |
| supply tax credit Supplies expenses 468 X 15 00 % = | 469 | | • | | |
| Tax paid by instalments | 476 | 4,000 | 00 • | | |
| Provincial or territorial credits (attach Form 479 if it applies) | 479 | 150 | 00 • | | |
| Add lines 437 to 479. These are your total credits. | 482 | 7,479 | 50 | | 7,479 50 |
| Line 435 minus line 482 This is your refu | und or ba | lance owi | ing. | | (7,479 50) |
| Generally, we do not charge or refund a different Refund 484 7,479 50 • For more information on how to m to cra.gc.ca/payments. Direct deposit - Enrol or update (see line 484 in the guide) | nce of \$2 B aake your | or less. alance ow payment, | ring 4 see lir | 85 ne 485 in | |
| You do not have to complete this area every year. Do not complete it this year if your direct changed. To enrol for direct deposit, to update your banking information, or to request that all of your CR or owed be deposited into the same account as your T1 refund, complete lines 460, 461, and 4 | A payme | nts you ma | ay be | receiving | |
| By providing my banking information I authorize the Receiver General to deposit in the bank a amounts payable to me by the CRA, until otherwise notified by me. I understand that this authorizations. Branch Institution number Account number 460 461 462 (5 digits) (3 digits) (maximum 12 digits) | | | | | |
| Lagher Control of the | 16 - 5 | | | | ! 4l. ! : |
| I certify that the information given on this return and in any documents attached is correct, complete, and fully discloses all my income. Sign here It is a serious offence to make a false return. Telephone (604) 111-1111 Date 2017-02-25 | return, (| was charg complete - e): 489 | the fo | ollowing: | |
| Personal information is collected under the <i>Income Tax Act</i> to administer tax, benefits, and related programs administration or enforcement of the Act such as audit, compliance and the payment of debts owed to the Cr provincial/territorial government institutions to the extent authorized by law. Failure to provide this information actions. Under the <i>Privacy Act</i> , individuals have the right to access their personal information and request cc Source cra.gc.ca/gncy/tp/nfsrc/nfsrc-eng.html, personal information bank CRA PPU 005. | rown. It man n may resu | y be shared alt in interes | d or vei t payat | rified with ole, penalt | other federal, ies or other |

Protected B when completed

T1-2016 Federal Tax Schedule 1

This is **Step 5** in completing your return. Complete this schedule and **attach** a copy to your return. For more information, see the related line in the guide.

Step 1 - Federal non-refundable tax credits

| Basic personal amount | claim \$11,474 | 300 | 11,474 | 00 | 1 |
|---|--|----------|--------|--------|------|
| Age amount (if you were born in 1951 or earlier) (use federal worksheet) | (maximum \$7,125) | 301 | 7,125 | 00 | 2 |
| Spouse or common-law partner amount (attach Schedule 5) | = | 303 | 7,634 | | 3 |
| Amount for an eligible dependant (attach schedule 5) | = | 305 | | _ | 4 |
| Family caregiver amount for infirm children under 18 years of age Number of children born for whom you are claiming | | | | _ | |
| the family caregiver amount | 352 x \$ 2,121 = | 367 | | | 5 |
| Amount for infirm dependants age 18 or older (attach Schedule 5) | | 306 | | | 6 |
| CPP or QPP contributions: | | 000 | | | • |
| through employment from box 16 and box 17 of all T4 slips | | | | | |
| (attach Schedule 8 or Form RC381, whichever applies) | | 308 | | | • 7 |
| on self-employment and other earnings (attach Schedule 8 or Form RC381, whichever applies) | | 310 | | | • 8 |
| Employment Insurance premiums: | | | 040 | | |
| through employment from box 18 and box 55 of all T4 slips | (maximum \$955.04) | | 310 | 20 | • 9 |
| on self-employment and other eligible earnings (attach Schedule 13) | | 317 | | | • 10 |
| Volunteer firefighters' amount | | 362 | | | 11 |
| Search and rescue volunteers' amount | | 395 | | | 12 |
| Canada employment amount (If you reported employment income on line 101 or line 104, see line 363 in the guide.) | (maximum \$1,161) | 363 | 1,161 | 00 | 13 |
| Public transit amount | | 364 | | | 14 |
| Children's arts amount | | 370 | | | 15 |
| Home accessibility expenses (attach Schedule 12) | | 398 | 5,800 | 00 | 16 |
| Home buyers' amount | | 369 | | | 17 |
| Adoption expenses | | 313 | | | 18 |
| Pension income amount (use the federal worksheet) | (maximum \$2,000) | 314 | | | 19 |
| Caregiver amount (attach Schedule 5) | | 315 | 11,455 | 00 | 20 |
| Disability amount (for self) (Claim \$8,001, or if you were under age 18, use the federal worksheet) | | 316 | | | 21 |
| Disability amount transferred from a dependant (use the federal worksheet) | | 318 | 8,001 | 00 | 22 |
| Interest paid on your student loans | | 319 | | | 23 |
| Your tuition, education, and textbook amounts (attach Schedule 11) | | 323 | | | 24 |
| Tuition, education, and textbook amounts transferred from a child | | 324 | | | 25 |
| Amounts transferred from your spouse or common-law partner (attach Schedule 2) | | 326 | | | 26 |
| Medical expenses for self, spouse or common-law partner, and your | | <u>-</u> | | | |
| dependent children born in 1999 or later | 330 2,800 00 27 | | | | |
| Enter \$2,237 or 3% of line 236, whichever is less. | 495 00 28 | | | | |
| Line 27 minus line 28 (if negative, enter "0") | 2,305 00 29 | | | | |
| Allowable amount of medical expenses for other dependants (do the calculation at line 331 in the guide) | 331 1,125 00 30 | | | | |
| Add lines 29 and 30. | 3,430 00 ▶ | 332 | 3,430 | 00 | 31 |
| Add lines 1 to 26, and line 31. | <u></u> _ | 335 | 56,390 | 20 | 32 |
| Federal non-refundable tax credit rate | | , | | % : | |
| Multiply line 32 by line 33. | | 338 | 8,458 | 53 | 34 |
| Donations and gifts (attach Schedule 9) | | 349 | | _ | 35 |
| Add lines 34 and 35. | | | | \Box | |
| Enter this amount on line 48. | Total federal non-refundable tax credits | 350 | 8,458 | 53 | 36 |

Step 2 - Federal tax on taxable income

| Enter your taxable income from line 260 of your return | | | | | | | | | | _ | 16,500 | 00 | 37 |
|---|---------------------------------------|----------|---|------|---------------------------------------|---------------------|----|---|-----------------|--------------|-------------------|----------|------------------|
| Complete the appropriate column depending on the amount on line 37. | Line 37 is \$45,282 or less | _ | Line 37 is more than \$45,282 but not more than \$90,563 | | Line 37 than \$90 not mo | ,563 but re than | | Line 37 is than \$140,3 not more \$200,0 | 888 but than | t | Line 37 is more t | than | |
| Enter the amount from line 37. | 16.500 | 00 | | | | | | | | 1 | | Ī | 38 |
| | | <u> </u> | 45.282 | 00 | | 90.563 | 00 | 140 | 0.388 | 00 | 200.000 | 00 | 3 |
| Line 38 minus line 39 (cannot be negative) | 16,500 | 00 | -, - | | | , | | | , | | | | 4 |
| | | % x | (20.5 | % | x | 26 | % | <u>x</u> | 29 | % | x 33 | % | 4 |
| Multiply line 40 by line 41. | 2,475 | - | | | | | | - | | Τ̈́ | | Τ̈́ | 4 |
| widelity line to by line tr. | | 00 | 6,792 | 00 | | 16,075 | 00 | 29 | 9,029 | 00 | 46,317 | 00 | - |
| | | | 0,702 | 00 | | 10,070 | 00 | | ,, <u>02</u> 0 | 00 | 40,017 | 00 | ٠ - |
| Add lines 42 and 43. | 2,475 | 00 | | | | | | | | | | | 4 |
| Step 3 - Net federal tax | | | | | | | | | | | | | |
| Enter the amount from line 44 | | | | | | | | 2,475 | 00 4 | 45 | | | |
| Federal tax on split income (from line 5 of Form T1206) | | | | | | 424 | | | _ (| 46 | | | |
| Add lines 45 and 46. | | | | | | 404 | | 2.475 | 00 | | 2,475 | 00 | 4 |
| Federal dividend tax credit Minimum tax carryover (attach Form T691) | | | | | | 425 427 | | 9 459 | _ (| • 49 • 50 | 9 459 | 152 | _ |
| Add lines 48, 49, and 50. | | | | | | . <u> </u> | | 8,458 | <u>53</u> • | _ | 8,458 | 53 | . 5 ⁻ |
| Line 47 minus line 51 (if negative, enter "0") | | | | | | | Ва | sic federal t | ax | 429_ | | | _ 5 |
| Federal foreign tax credit (attach Form T2209) | | | | | | | | | | 405 | | | 5 |
| Line 52 minus line 53 (if negative, enter "0") | | | | | | | | Federal t | ax 4 | 406 | 0 | 00 | 5 |
| Total federal political contributions (attach receipts) | | | 409 | | | 55 | | | | _ | | | |
| Federal political contribution tax credit | | | | | | | | | | | | | |
| (use the federal worksheet) | | | (ma | xımı | ım \$650) | | | | | 56 | | | |
| Investment tax credit (attach Form T2038(IND)) Labour-sponsored funds tax credit (see lines 413, 414, | 411 and 419 in the guid | le) | | | | 412 | | | — ` | ● 57 | | | |
| Net cost of shares of a | | | | | | | | | | | | | |
| | st 411 | Ì | All | owat | ole credit | 419 | | | | • 58 | } | | |
| Net cost of shares of a | | | | | | | | | | | | | |
| provincially registered fund Net co | st 413 | | All | owat | ole credit | 414 | | | • | 5 9 | | | |
| Add lines 56 to 59. | | | | | | 416 | | | | | | L | 6 |
| Federal logging tax credit | | | | | | | | | | _ | | | |
| Line 54 minus line 60 (if negative, enter "0") | | | | | | | | | | _ | | | • |
| f you have an amount on line 46 above, see Form T12 | | | | | | | | | | 417_ | | | _ 6 |
| Working income tax benefit advance payments received | d (box 10 on the RC210 | slip) | | | | | | | | 415_ | | | • |
| Special taxes (see line 418 in the guide) | | | | | | | | | ' | 418 | | <u> </u> | . 6 |
| Add lines 61, 62, and 63. Enter this amount on line 420 of your return. | | | | | | | 1 | Net federal t | ax 4 | 420 | 0 | 00 | 6 |
| | | | | | | | | | | ٠. | | | 4 |

Protected B when completed

T1-2016

Amounts for Spouse or Common-Law Partner and Dependants

Schedule 5

See the guide to find out if you can claim an amount on line 303, 305, 306, or 315 of Schedule 1. For each dependant claimed, provide the details requested below. **Attach a copy of this schedule to your return**.

| Line 303 - Spouse or common-law partner amount ——— | | | |
|--|------------------------|---------------------|--|
| Did your marital status change to other than married or common-law | in 2016? | | |
| | | Month/Day | |
| If yes , tick this box 5522 and enter the date of the change. | • | | |
| Base amount | | | 11,474 00 1 |
| If you are entitled to the family caregiver amount, enter \$2,121 (see | page 45 in the guide | e). | 5109+ 2 |
| Add lines 1 and 2. | | | = 11,474 00 3 |
| Spouse's or common-law partner's net income from page 1 of your re | eturn | | - 3,840 00 4 |
| Line 3 minus line 4 (if negative, enter "0"). | | | 7.004.00 |
| Enter this amount on line 303 of your Schedule 1. | | | = 7,634 00 5 |
| Line 305 - Amount for an eligible dependant | | | |
| Did your marital status change to married or common-law in 2016? | | | |
| | | Month/Day | 1 |
| If yes , tick this box 5529 and enter the date of the change. | > | | |
| Provide the requested information and complete the following ca | alculation for this de | ependant. | |
| First and last name: | Year of birth | Relationship to you | Is this dependant physically or mentally |
| | | N/A | infirm? |
| Address: | | | Yes 🛛 No 🗌 |
| Base amount | | | 11,474 00 1 |
| If you are entitled to the family caregiver amount , enter \$2,121 (see | page 45 in the guide | e and read | 11,474 00 |
| the note below). | , page 15 m are galar | | 5110+ 2 |
| Add lines 1 and 2. | | | = 11,474 00 3 |
| Dependant's net income (line 236 of his or her return) | | | 5106 4 |
| Line 3 minus line 4 (if negative, enter "0"). Enter this amount on line 305 of your Schedule 1. | | | |
| Note: if you are entitled to the family caregiver amount for this de | nendant and he or sh | ne is a child under | |
| 18 years of age, you must claim the family caregiver amount | | | |
| | _ | | |
| Line 306 – Amount for an infirm dependant aged 18 or ol | | | |
| Provide the requested information and complete the following complet | | | ٦ |
| First and last name: | Year of birth | Relationship to you | |
| Addison | | N/A | |
| Address: | <u> </u> | | J |
| Base amount | | | 1 |
| Infirm dependant's net income (line 236 of his or her return) | | | - 2 |
| Allowable amount for this dependant: line 1 minus line 2 (if negative, | enter "0") | | (maximum \$6,788) = 3 |
| | - | | |
| | | | |

Amounts for Spouse or Common-Law Partner and Dependants

| Line 315 – Caregiver | amount — | | | |
|---|--|-------------------------|---------------------|--|
| Provide the requested | information and complete the following c | | | |
| First and last name: | Eunice Musician | Year of birth | Relationship to you | Is this dependant physically or mentally |
| | 111 WWW Street, Vancouver BC | 1929 | Mother | infirm? |
| Address: | V4H3W4 | | | Yes No 🗌 |
| Base amount | | | | 20,607 00 1 |
| If you are entitled to the box 5112 below). | family caregiver amount, enter \$2,121 (see | e page 45 in the guid | e and complete | + 2,121 00 2 |
| Add lines 1 and 2. | | | | = 22,728 00 3 |
| Dependant's net income | (line 236 of his or her return) | | | - 9,500 00 4 |
| | gative, enter "0"). If you are entitled to the fast \$6,788. If not, the maximum is \$4,667. | mily caregiver amo | unt on line 2, | = 6,788 00 5 |
| If you claimed this deper | idant on line 305 of Schedule 1, enter the ar | nount you claimed. | | <u> </u> |
| Allowable amount for this | s dependant: line 5 minus line 6 (if negative, | enter "0"). | | = 6,788 00 7 |
| First and last name: | Earl Musician | Year of birth | Relationship to you | Is this dependant physically or mentally |
| Address: | 111 WWW Street, Vancouver BC V4H3W4 | 1927 | Father | infirm? Yes ☐ No ☒ |
| Base amount | | | | 20,607 00 1 |
| If you are entitled to the box 5112 below). | family caregiver amount, enter \$2,121 (see | e page 45 in the guid | e and complete | + 2 |
| Add lines 1 and 2. | | | | = 20,607 00 3 |
| Dependant's net income | (line 236 of his or her return) | | | - 7,500 00 4 |
| | gative, enter "0")If you are entitled to the far s \$6,788. If not, the maximum is \$4,667. | nily caregiver amou | int on line 2, | = 4,667 00 5 |
| If you claimed this deper | idant on line 305 of Schedule 1, enter the ar | nount you claimed. | | - 6 |
| Allowable amount for this | s dependant: line 5 minus line 6 (if negative, | enter "0"). | | = 4,667 00 7 |
| Enter, on line 315 of you | r Schedule 1, the total amount you are clain | ning for all dependan | ts. | |
| Enter the total number of | f dependants for whom you entered \$2,121 | on line 2 for this calc | ulation. | 5112 1 |

Working Income Tax Benefit

Schedule 6

T1-2016

For more information, see line 453 in the guide. Complete this schedule and **attach** a copy to your return to claim the working income tax benefit (WITB) if you meet **all** of the following conditions in 2016:

- you were a resident of Canada throughout the year;
- you earned income from employment or business; and
- at the end of the year, you were 19 years of age or older or you resided with your spouse or common-law partner or your child.

The WITB is calculated based on the working income (calculated in Part A below) and your adjusted family net income (calculated in Part B below). You can claim the basic WITB (Step 2) if the working income (amount on line 8 below) is more than \$4,750. If you are eligible for the WITB disability supplement (Step 3), your working income (amount on line 7 below) must be more than \$2,295. Also, if your adjusted family net income is less than the amount specified in the chart on the next page, you need to complete this form to find out if you are entitled to the WITB. If your adjusted family net income is more than the amount specified in the chart on the next page, you are not entitled to the WITB.

You cannot claim the WITB if in 2016:

- you were enrolled as a full-time student at a designated educational institution for more than 13 weeks in the year, unless you had an eligible dependant at the end of the year;
 or
- you were confined to a prison or similar institution for a period of at least 90 days during the year.

Notes:

If you were married or living in a common-law relationship but did not have an eligible spouse or an eligible dependant, complete this schedule using the instructions as if you had neither an eligible spouse nor an eligible dependant.

If you are completing a final return for a deceased person who met the above conditions, you can claim the WITB for that person if the date of death was after June 30, 2016.

Step 1 - Calculating your working income and adjusted family net income

| Do you have an eligible dependant? | 381 | Yes X 1 | No 🗌 2 | | | | | |
|---|------|---------|-----------------|-----------------|---------|---------------------------|-------------------------------------|--------|
| Do you have an eligible spouse? | 382 | Yes X 1 | No 🗌 2 | | | | | |
| Part A - Working income Complete columns 1 and 2 if you had an eligible spouse on December 31, 2016. Otherwise, complete column 1 only. | | | | Column 1 You | | | Column 2 Your eligible spouse | |
| Employment income and other employment income reported on line 101 and line 104 of the return | | | | 16,500 | 00 3 | | | 3 |
| Taxable part of scholarship income reported on line 130 Total self-employment income reported on lines 135, 137, 139, 141, and 14: of the return (excluding losses and income from a communal organization) Tax-exempt part of working income earned on a reserve or an allowance | 3 | | 383 | , | 4 5 | 384 | | 4 5 |
| received as an emergency volunteer | | | 385 | | 6 | 386 | | 6 |
| Add lines 3 to 6. Enter the amount even if the result is "0". | | | | 16,500 | 00 7 | 387 | | 7 |
| Add the amounts from line 7 in columns 1 and 2. Enter this amount on line 16 on the next page. | | | Worl | king income | 1 | 16,500 00 | _ 8 | |
| Part B - Adjusted family net income | | | | | | | | |
| Net income amount from line 236 of the return | | | | 16,500 | 00 9 | | 3,840 0 | 0 9 |
| Tax-exempt part of all income earned or received on a reserve less the deductions related to that income, or an allowance received as an emergent volunteer | су | | 388 | | 10 | 389 | | 10 |
| Total of universal child care benefit (UCCB) repayment (line 213 of the return) and registered disability savings plan (RDSP) income repayment (included on line 232 of the return) | | | | | 11 | | | 11 |
| Add lines 9, 10, and 11. | | | | 16,500 | 00 12 | | 3,840 0 | 0 12 |
| Total of UCCB (line 117 of the return) and RDSP income (line 125 of the ret | urn) | | | | 13 | | 3,840 0 | 0 13 |
| Line 12 minus line 13 (if negative, enter "0") | | | | 16,500 | 00 14 | 390 | | 14 |
| Add the amounts from line 14 in columns 1 and 2. Enter this amount on line 23 and line 35 on the next page. | | | Adjusted family | net income | 1 | 16,500 00 | _ 15 | |
| Are you claiming the basic WITB? If you qualify for the disability amount, do you want to | 391 | Yes X 1 | No | If yes, | complet | te Step 2 o | n the next page. | |
| claim the WITB disability supplement amount? | 392 | Yes 🗌 1 | No X 2 | If yes, | complet | te Step 3 o | n the next page. | |
| Does your eligible spouse qualify for the disability amount for himself or herself? | 394 | Yes 1 | No 🛛 2 | | | ne must con parate Sch | mplete steps 1 edule 6. | |

Step 2 - Calculating your basic WITB

If you had an eligible spouse, **only one of you** can claim the basic WITB. However, the individual who received the WITB advance payments for 2016 is the individual who **must** claim the basic WITB for the year. If you had an eligible dependant, **only one individual** can claim the basic WITB for that same eligible dependant.

| Working income amount from line 8 on the previous page | 16,500 | 00 | 16 | |
|---|----------|----|--|-------------------------|
| Base amount | 4,750 | 00 | 17 | |
| Line 16 minus line 17 (if negative, enter "0") | 11,750 | 00 | 18 | |
| Rate | 20.40 % | | 19 | |
| Multiply line 18 by line 19. | 2,397 | 00 | 20 | |
| If you had neither an eligible spouse nor an eligible dependant, enter \$1,242. If you had an eligible spouse or an eligible dependant, enter \$1,972. | 1,972 | 00 | 21 | |
| Amount from line 20 or line 21, whichever is less | 1,972 | 00 | | 1,972 00 22 |
| Adjusted family net income amount from line 15 on the previous page | 16,500 | 00 | 23 | |
| Base amount: If you had neither an eligible spouse nor an eligible dependant, enter \$12,786. If you had an eligible spouse or an eligible dependant, enter \$17,234. | 17,234 | 00 | 24 | |
| Line 23 minus line 24 (if negative, enter "0") | | | 25 | |
| Rate | 16.50_ % | | 26 | |
| Multiply line 25 by line 26. | | | | 27 |
| Line 22 minus line 27 (if negative, enter "0") | | | | 1,972 00 28 |
| | | | _ | <u> </u> |
| Enter the amount from line 28 on line 453 of your return unless you complete Step 3 . | | | | |
| Step 3 - Calculating your WITB disability supplement | | 1 | | |
| Step 3 - Calculating your WITB disability supplement Enter the amount from line 7 in column 1 on the previous page. | | | 29 | |
| Step 3 - Calculating your WITB disability supplement | 2,295 | 00 | - | |
| Step 3 - Calculating your WITB disability supplement Enter the amount from line 7 in column 1 on the previous page. Base amount Line 29 minus line 30 (if negative, enter "0") | | 00 | - | |
| Step 3 - Calculating your WITB disability supplement Enter the amount from line 7 in column 1 on the previous page. Base amount | 2,295 | 00 | 30 | |
| Step 3 - Calculating your WITB disability supplement Enter the amount from line 7 in column 1 on the previous page. Base amount Line 29 minus line 30 (if negative, enter "0") | | 00 | 30 31 | |
| Step 3 - Calculating your WITB disability supplement Enter the amount from line 7 in column 1 on the previous page. Base amount Line 29 minus line 30 (if negative, enter "0") Rate | | 00 | 30 31 32 | 34 |
| Step 3 - Calculating your WITB disability supplement Enter the amount from line 7 in column 1 on the previous page. Base amount Line 29 minus line 30 (if negative, enter "0") Rate Multiply line 31 by line 32. | | 00 | 30 31 32 | 34 |
| Step 3 - Calculating your WITB disability supplement Enter the amount from line 7 in column 1 on the previous page. Base amount Line 29 minus line 30 (if negative, enter "0") Rate Multiply line 31 by line 32. Amount from line 33 or \$573, whichever is less | | | 30 31 32 33 • | 34 |
| Step 3 - Calculating your WITB disability supplement Enter the amount from line 7 in column 1 on the previous page. Base amount Line 29 minus line 30 (if negative, enter "0") Rate Multiply line 31 by line 32. Amount from line 33 or \$573, whichever is less Adjusted family net income amount from line 15 on the previous page Base amount: If you had neither an eligible spouse nor an eligible dependant, enter \$20,308. | 21.00 % | | 30 31 32 33 • | 34 |
| Step 3 - Calculating your WITB disability supplement Enter the amount from line 7 in column 1 on the previous page. Base amount Line 29 minus line 30 (if negative, enter "0") Rate Multiply line 31 by line 32. Amount from line 33 or \$573, whichever is less Adjusted family net income amount from line 15 on the previous page Base amount: If you had neither an eligible spouse nor an eligible dependant, enter \$20,308. If you had an eligible spouse or an eligible dependant, enter \$29,170. | 21.00 % | 00 | 30 31 32 33 • 35 | 34 |
| Step 3 - Calculating your WITB disability supplement Enter the amount from line 7 in column 1 on the previous page. Base amount Line 29 minus line 30 (if negative, enter "0") Rate Multiply line 31 by line 32. Amount from line 33 or \$573, whichever is less Adjusted family net income amount from line 15 on the previous page Base amount: If you had neither an eligible spouse nor an eligible dependant, enter \$20,308. If you had an eligible spouse or an eligible dependant, enter \$29,170. Line 35 minus line 36 (if negative, enter "0") Rate: If you had an eligible spouse and he or she also qualifies for the disability amount, | 21.00 % | 00 | 30 31 32 33 35 35 36 37 | 34 |
| Step 3 - Calculating your WITB disability supplement Enter the amount from line 7 in column 1 on the previous page. Base amount Line 29 minus line 30 (if negative, enter "0") Rate Multiply line 31 by line 32. Amount from line 33 or \$573, whichever is less Adjusted family net income amount from line 15 on the previous page Base amount: If you had neither an eligible spouse nor an eligible dependant, enter \$20,308. If you had an eligible spouse or an eligible dependant, enter \$29,170. Line 35 minus line 36 (if negative, enter "0") Rate: If you had an eligible spouse and he or she also qualifies for the disability amount, enter 8.5%. Otherwise, enter 17%. | 21.00 % | 00 | 30 31 32 33 35 35 36 37 | |
| Enter the amount from line 7 in column 1 on the previous page. Base amount Line 29 minus line 30 (if negative, enter "0") Rate Multiply line 31 by line 32. Amount from line 33 or \$573, whichever is less Adjusted family net income amount from line 15 on the previous page Base amount: If you had neither an eligible spouse nor an eligible dependant, enter \$20,308. If you had an eligible spouse or an eligible dependant, enter \$29,170. Line 35 minus line 36 (if negative, enter "0") Rate: If you had an eligible spouse and he or she also qualifies for the disability amount, enter 8.5%. Otherwise, enter 17%. Multiply line 37 by line 38. | 21.00 % | 00 | 30 31 32 33 35 35 36 37 | 39 |
| Step 3 - Calculating your WITB disability supplement Enter the amount from line 7 in column 1 on the previous page. Base amount Line 29 minus line 30 (if negative, enter "0") Rate Multiply line 31 by line 32. Amount from line 33 or \$573, whichever is less Adjusted family net income amount from line 15 on the previous page Base amount: If you had neither an eligible spouse nor an eligible dependant, enter \$20,308. If you had an eligible spouse or an eligible dependant, enter \$29,170. Line 35 minus line 36 (if negative, enter "0") Rate: If you had an eligible spouse and he or she also qualifies for the disability amount, enter 8.5%. Otherwise, enter 17%. Multiply line 37 by line 38. Line 34 minus line 39 (if negative, enter "0") | 21.00 % | 00 | 30 31 32 33 35 35 36 37 | 39 40 1,972 00 41 |
| Enter the amount from line 7 in column 1 on the previous page. Base amount Line 29 minus line 30 (if negative, enter "0") Rate Multiply line 31 by line 32. Amount from line 33 or \$573, whichever is less Adjusted family net income amount from line 15 on the previous page Base amount: If you had neither an eligible spouse nor an eligible dependant, enter \$20,308. If you had an eligible spouse or an eligible dependant, enter \$29,170. Line 35 minus line 36 (if negative, enter "0") Rate: If you had an eligible spouse and he or she also qualifies for the disability amount, enter 8.5%. Otherwise, enter 17%. Multiply line 37 by line 38. Line 34 minus line 39 (if negative, enter "0") If you completed Step 2, enter the amount from line 28. Otherwise, enter "0". | 21.00 % | 00 | 30 31 32 33 35 35 36 37 | 39 |

| Adjusted family net income levels | | |
|--|---|--|
| | You had neither an eligible spouse nor an eligible dependant | You had an eligible spouse or an eligible dependant |
| Basic WITB Adjusted family net income (line 15 in Step 1) | less than \$20,314 | less than \$29,186 |
| WITB disability supplement (you qualify for the disability amount) Adjusted family net income (line 15 in Step 1) | less than \$23,679 | less than \$32,541 |
| WITB disability supplement (you had an eligible spouse and both of you qualify for the disability amount) Adjusted family net income (line 15 in Step 1) | • | less than \$35,912 |

Charitable donations

Charitable donations details

| Charitable donations details | | |
|------------------------------|------------------------------|-------------|
| | Name of organization | Amount paid |
| Planned Parenthood Of Canada | | 3,000 00 |
| | | |
| Reported on slips | Claim: Own slips | |
| | Total current year donations | 3,000 00 |

Donations to U.S. organizations

| Name of organization | Amount paid |
|------------------------------|-------------|
| | |
| Total current year donations | <nil></nil> |

Other gifts

| Donations made to government entities | _ | |
|---|---|--|
| Donations made to prescribed universities outside Canada. | _ | |
| Donations made to the United Nations, its agencies, and | | |
| certain charitable organizations outside Canada. | | |
| Donations made to a registered museum or cultural organization. | | |
| Community Food Program Donation (Farmers) | _ | |

Charitable donations summary

| Chartable demanding dammary | | | |
|--|------------|-------------|-----------|
| | U.S. | Canadian | Total |
| Total current year donations | | 3,000 00 | |
| Other gifts | | | |
| Unclaimed donations from 2012 - 2015 | | | |
| Unclaimed donations from 2011 | + | + | |
| Total charitable donations | A = | = 3,000 00 | 3,000 00 |
| Net income | В | 16,500 00 | |
| 75% of line B | C = | = 12,375 00 | |
| Gifts of depreciable property | D | | |
| Taxable capital gains minus capital gains deduction on gifts | • | | |
| of capital property | E + | + | |
| Add lines D and E | F <u>=</u> | = | |
| 25% of line F | G <u>+</u> | + | |
| Add lines C and G | н = | = 12,375 00 | |
| Allowable U.S. donations | I | <u>-</u> | |
| Total donations limit | J <u>=</u> | = 12,375 00 | 12,375 00 |
| Allowable charitable donations (least of lines A, J or amount required to | | | |
| reduce federal tax to zero) Charitable donations available for carryforward | | 3,000 00 | 3,000 00 |
| | | | |

Charitable donation carryforward - Canadian

| Year | Beginning balance | Claimed in 2016 | Ending balance |
|--------|-------------------|-----------------|----------------|
| 2011 | | | |
| 2012 | | | |
| 2013 | | | |
| 2014 | | | |
| 2015 | | | |
| 2016 | | | 3,000 00 |
| Totals | | | 3,000 00 |

Cultural and ecological gifts (pre-February 11, 2014) carryforward

| | ioui giito (pro robraury 11, 2014) ouri | <u>,</u> | | |
|--------|---|----------|-----------------|----------------|
| Year | Beginning balance | | Claimed in 2016 | Ending balance |
| 2011 | | | | |
| 2012 | | | | |
| 2013 | | | | |
| 2014 | | | | |
| 2015 | | | | |
| 2016 | | | | |
| Totals | | | | |

Charitable donations

Ecological gifts (post-February 10, 2014) carryforward

| Year | Beginning balance | Claimed in 2016 | | Ending balance | |
|--------|-------------------|-----------------|--|----------------|--|
| 2006 | | | | | |
| 2007 | | | | | |
| 2008 | | | | | |
| 2009 | | | | | |
| 2010 | | | | | |
| 2011 | | | | | |
| 2012 | | | | | |
| 2013 | | | | | |
| 2014 | | | | | |
| 2015 | | | | | |
| 2016 | | | | | |
| Totals | | | | | |

Protected B - when completed

T1-2016

Home Accessibility Expenses

Schedule 12

Complete this schedule if you had eligible home accessibility expenses and you are claiming the home accessibility tax credit. For more information, see line 398 in the guide.

Attach a copy of this schedule to your return. Do not include receipts, but keep them in case we ask to see them later.

If you need more space, attach a separate sheet of paper.

| Date of sales slip | Supplier of | Description | (i | Amount paid including all | | |
|----------------------|--|-----------------------|-------------------------|------------------------------|---------|---|
| or contract | Ct Name GST/HST No. (if applicable) | | арр | olicable taxes) | | |
| 2016-01-13 | Fred Nesbitt | | Install ramps | + | 5,800.0 | 0 |
| | | | | + | | |
| | | | Total eligible expenses | = | 5,800 0 | 0 |
| Enter \$10,000 or t | the amount from line 1, whichever is less . | | | | 5,800 0 | 0 |
| Enter the amount | claimed on line 398 of Schedule 1 by other | ualifying individuals | | - | | _ |
| (see line 398 in the | e guide). | | | | | : |
| Line 2 minus line 3 | 3 | | Home accessibility | | | |
| Enter this amount | on line 398 of your Schedule 1. | | expenses | F | 5,800 0 | 0 |



British Columbia Tax

BC428 T1 General - 2016

Complete this form and attach a copy to your return. For more information, see the related line in the forms book.

Step 1 - British Columbia non-refundable tax credits

| Step 1 - British Columbia non-refundab | ie lax credits | For inter | nal use only | 5609 | | | | | |
|--|---------------------------------------|-------------|----------------------|--------------|-------------------|------|------------|---|--------------------|
| Basic personal amount | | T OF TITLES | claim \$10,027 | 5804 | 10,027 | 00 | 1 | | |
| Age amount (if born in 1951 or earlier) (use the <i>Provincial</i> | Worksheet) | (r | naximum \$4,497) | 5808 | 4.497 | _ | - | | |
| Spouse or common-law partner amount | , | | | | ., | 1 | . — | | |
| Base amount | 9,445 00 | | | | | | | | |
| Minus: his or her net income | 2.040.00 | | | | | | | | |
| from page 1 of your return | 3,840 00 | | | | 5.005 | مما | _ | | |
| Result: (if negative, enter "0") Amount for an eligible dependant | 5,605 00 | (ma | aximum \$8,586) ▶ | 5812 | 5,605 | 00 | 3 | | |
| Base amount | 9,445 00 | | | | | | | | |
| Minus: his or her net income | 0,440,00 | | | | | | | | |
| from line 236 of his or her return | | | | | | | | | |
| Result: (if negative, enter "0") | | (ma | aximum \$8,586) 🕨 | 5816 | | | 4 | | |
| Amount for infirm dependants age 18 or older (use the F | rovincial Worksheet) | | | 5820 | | | 5 | | |
| CPP or QPP contributions: | | | | E024 | | | • 6 | | |
| (amount from line 308 of your federal Schedule 1) | | | | 5824 5828 | | | • 6 • 7 | | |
| (amount from line 310 of your federal Schedule 1) Employment Insurance premiums: | | | | 3020 | | | • / | | |
| (amount from line 312 of your federal Schedule 1) | | | | 5832 | 310 | 20 | ● 8 | | |
| (amount from line 317 of your federal Schedule 1) | | | | 5829 | | | • 9 | | |
| Adoption expenses (amount from line 313 of your federal Sch | nedule 1) | | | 5833 | | | 10 | | |
| Children's fitness amount | | | | 5838 | | | 11 | | |
| Children's fitness equipment amount (50% of amount from | om line 5838) | | | 5842 | | | 12 | | |
| Children's arts amount | | (maxir | num \$500 per child) | 5841 | | | 13 | | |
| Back-to-school amount | | | | 5846 | 500 | 00 | 14 | | |
| Education coaching amount | | | | 5843 | | | 15 | | |
| Pension income amount | | | (maximum \$1,000) | 5836 | | | 16 | | |
| Caregiver amount (use the Provincial Worksheet) | | | | 5840 | 8,774 | 00 | 17 | | |
| Disability amount (for self) (Claim \$7,521 or, if you were under 18 years of age, us | e the Provincial Workshe | eet) | | 5844 | | | 18 | | |
| Disability amount transferred from a dependant (use the | | ,,, | | 5848 | 7,521 | 00 | - | | |
| Interest paid on your student loans (amount from line 319 | · · · · · · · · · · · · · · · · · · · | | | 5852 | 7,021 | 00 | 20 | | |
| Your tuition and education amounts [use and attach Sche | | | | 5856 | | | 21 | | |
| Tuition and education amounts transferred from a child | uu.o 20(011)j | | | 5860 | | | 22 | | |
| Amounts transferred from your spouse or common-law partner [| use and attach Schedule BC | (S2)] | | 5864 | | | 23 | | |
| Medical expenses: | | · · · /1 | | | | | • | | |
| Amount from line 330 of your federal Schedule 1 | | 5868 | 2,800 00 | 24 | | | | | |
| Enter \$2,085 or 3% of net income from line 236 of yo | ur | | مماحم، | | | | | | |
| return, whichever is less. | | | 495 00 | i) | | | | | |
| Line 24 minus line 25 (if negative, enter "0") | de ete | | 2,305 00 | 26 | | | | | |
| Allowable amount of medical expenses for other depen (use the <i>Provincial Worksheet</i>) | dants | 5872 | 1,125 00 | 27 | | | | | |
| Add lines 26 and 27. | | 5876 | 3,430 00 | | 3,430 | مما | 20 | | |
| | | 3070 | 3,430 00 | 5880 | 40.664 | _ | | | 40,664 20 29 |
| Add lines 1 to 23, and line 28. British Columbia non-refundable tax credit rate | | | | 5000 | 40,004 | - 20 | | Х | 5.06 % 30 |
| | | | | | | | 5884 | ^ | 2,057 61 31 |
| Multiply line 29 by line 30. Donations and gifts: | | | | | | | 3004 | | 2,037 01 31 |
| Amount from line 30 of your federal | Schedule 9 | х | 5.06 % = | | | Ì | 32 | | |
| Amount from line 17 of your federal | · · | х | 14.70 % = | - | | | 33 | | |
| Add lines 32 and 33. | | | | 5896 | | | • | | 0 00 34 |
| Add lines 31 and 34. | | | | | | | • | | 2,057 61 35 |
| Farmers' food donation tax credit: | | | | | | | • | | . 1 |
| Enter the amount of qualifying gifts that have also | | | مامه | 05.00 | | | | | . مام |
| been claimed on line 35. | | | 0 00 x | 25.00 | <u> </u> % = | | 5898 | | 0 00 36 |
| Add lines 35 and 36. Enter this amount on line 49. | | | British Columbia | a non-re | efundable tax cre | dits | 6150 | | 2,057 61 37 |
| • | | | | | | | | | Go to Step 2 |
| | | | | | | | | | |

Step 2 - British Columbia tax on taxable income

| Complete the appropriate column depending on the amount on line 38. | Line 38 is | s \$38,210 or | | s more than but not mo | | | is more than I, but not mo 7,741 | | Line 38 is m \$87,741, bu than \$106,5 | t not mor | | Line 38 is more than \$106,543 | |
|--|------------|----------------------|------------|---------------------------|--------|-----------------|--|-----|--|----------------------|-----|---------------------------------------|---------|
| Enter the amount from line 38 | | 16,500 00 | | | | | | | | | | | |
| n the applicable column. _ine 39 minus line 40 | | 0 00 | | 38,210 | 00 | | 76,421 | ΩΩ | | 7,741 | nn | 106,543 | _ |
| | | 16,500 00 | | 30,210 | 00 | | 70,421 | 00 | | 7,741 | 00 | 100,343 | <u></u> |
| cannot be negative) | x | 5.06 % | x | 7.70 | 0/2 | X | 10.50 | 0/2 | X | 12.29 | 0/2 | x 14.70 | % / |
| Multiply line 41 by line 42. | | 834 90 | | 7.70 | Τ̈́ | | 10.50 | Τ̈́ | | 12.20 | Γ ′ | X 14.70 | /0 - |
| wantiply line 41 by line 42. | | 0 00 | - | 1,933 | 00 | | 4,875 | 00 | | 6,064 | OΩ | 8,375 0 | <u></u> |
| Add lines 43 and 44. | | 0 00 | 11 | 1,000 | 00 | | 4,070 | 00 | | 0,004 | 00 | 0,070 | Ť |
| British Columbia tax | | | | | | | | | | | | | |
| on taxable income | | 834 90 | ! <u> </u> | | Ш | | | | | | | | |
| Step 3 – British Columbia tax Enter your British Columbia tax on taxable income fron Enter your British Columbia tax on split income from Fo Add lines 46 and 47. | | | | | | | | | | 61 | 151 | 834 S | |
| | f !: 07 | | | | | | | | 2.057 | 21 40 | | | |
| Enter your British Columbia non-refundable tax credits British Columbia dividend tax credit: Credit calculated for line 6152 on the <i>Provincial Worl</i> | | | | | | | 6152 | | 2,057 | <u>51</u> 49 ● 50 | | | |
| British Columbia minimum tax carry-over: | KSTIEEL | | | | | | 6152 | | | | J | | |
| Amount from line 427 of federal Schedule 1 | | | _ x | 33.70 |) % | = | 6154 | | | • 51 | 1 | | |
| Add lines 49 to 51. | | | | | | | | | 2,057 | §1 ▶ | | 2,057 | 31 |
| ine 48 minus line 52 (if negative, enter "0") | | | | | | | | | | | | | |
| British Columbia additional tax for minimum tax purpos Amount from line 117 on Form T691 | es | | | | x | | 33.70 % | = | | | | | |
| Add lines 53 and 54. | | | | | | | | | | | _ | | |
| Provincial foreign tax credit from Form T2036 | | | | | | | | | | | _ | | |
| ine 55 minus line 56 (if negative, enter "0") | | | | | | | | | | | | | |
| BC tax reduction f your net income (line 236 of your return) is less than Otherwise, enter "0" on line 64 and continue on line 65 Basic reduction | | plete the follo | wing calc | | Claim | ı \$ 436 | | | 4361 | 00 58 | | | |
| 340.0 (044000) | | | | | Jiuiii | Ψ-100 | | | 400 | <u> </u> | | | |
| Enter your net income from line 236 of your return. | | | | 1 | 6,50 | 0 00 9 | 59 | | | | | | |
| Base amount | | | | 19 | 9,40 | 0 00 6 | 60 | | | | | | |
| Line 59 minus line 60 (if negative, enter "0") | | | | | | | 61 | | | | | | |
| Applicable rate | | | | | 3.5 | 6 % 6 : | 2 | | | | | | |
| Multiply line 61 by line 62. | | | | | | | · | | | 63 | | | |
| Line 58 minus line 63 (if negative, enter "0") | | | | | | | | | 436 (| <u>00 </u> | | 436 |)0 |
| Line 57 minus line 64 (if negative, enter "0") | | | | | | | | | | | _ | | |
| | | | | | | | | | | | | ı | |
| _ogging tax credit from Form FIN 542S or Form FIN 54 | 12P | | | | | | | | | | _ | | |
| ine 65 minus line 66 (if negative, enter "0") | | | | | | | | | | | | | |

British Columbia tax

Step 3 – British Columbia tax (continued)

Line 75 minus line 76 (if negative, enter "0"). Enter the result on line 428 of your return.

Enter the amount from line 67 on the previous page. British Columbia political contribution tax credit 6040 Enter your British Columbia political contributions made in 2016. 69 Credit calculated for line 70 on the Provincial Worksheet (maximum \$500) Line 68 minus line 70 (if negative, enter "0") British Columbia employee investment tax credits Enter your employee share ownership plan tax credit from Certificate ESOP 20. 6045 Enter your employee venture capital tax credit from Certificate EVCC 30. 6047 Add lines 72 and 73. (maximum \$2,000) Line 71 minus line 74 (if negative, enter "0") British Columbia mining flow-through share tax credit 6881 Enter the tax credit amount calculated on Form T1231.

Protected B when completed



British Columbia Credits

BC479 T1 General - 2016


Complete the calculations that apply to you and attach a copy to your return. For more information, see the related line in the forms book.

Sales tax credit (for low-income families and individuals)

If you had a spouse or common-law partner on December 31, 2016, only one of you can claim this credit for both of you.

| | Column 1 | Column 2 |
|---|---------------------------------|---|
| | You | Your spouse or common-law partner |
| Enter the net income from line 236 of the return | 16,500 00 1 | 3,840 00 1 |
| Total of universal child care benefit (UCCB) repayment (line 213 of the return) and | | |
| the registered disability savings plan (RDSP) income repayment (included in line 232) | 2 | 2 |
| Add lines 1 and 2 | 16,500 00 3 | 3,840 00 3 |
| Total of the UCCB income (line 117 of the return) and | , | 2.840.00.4 |
| the RDSP income (line 125 of the return) | 40,500,00 | 3,840 00 4 |
| Line 3 minus line 4 (if negative, enter "0") Add the amounts from line 5 | 16,500 00 5 | 5 |
| in column 1 and column 2 (if applicable) | Adjusted net family income | 16,500 00 6 |
| If you had a spouse or common-law partner on December 31, 2016, | Adjusted flet family income | 10,500 00 6 |
| enter \$18,000. Otherwise, enter \$15,000. | | 18,000 00 7 |
| Line 6 minus line 7 (if negative, enter "0") | Income for the sales tax credit | 8 |
| | | |
| | | |
| Basic sales tax credit | claim \$75 | 75 00 9 |
| Additional credit for your spouse or common-law partner | claim \$75 | 75 00 10 |
| Add lines 9 and 10 | <u> </u> | 150 00 11 |
| Amount from line 8 x 2% = | | 12 |
| Line 11 minus line 12 (if negative, enter "0") | Sales tax credit | 150 00 13 |
| · | ns with disabilities | |
| If, on December 31, 2016, you and your spouse or common-law partner occupied separate principal residences for medical reasons, claim the home renovation | ns with disabilities | |
| If, on December 31, 2016, you and your spouse or common-law partner occupied separate principal residences for medical reasons, claim the home renovation tax credit for seniors and persons with disabilities and tick box 6089 . | 6089 | |
| If, on December 31, 2016, you and your spouse or common-law partner occupied separate principal residences for medical reasons, claim the home renovation tax credit for seniors and persons with disabilities and tick box 6089 . Enter your home renovation expenses from line 5 | | 1 |
| British Columbia home renovation tax credit for seniors and perso If, on December 31, 2016, you and your spouse or common-law partner occupied separate principal residences for medical reasons, claim the home renovation tax credit for seniors and persons with disabilities and tick box 6089. Enter your home renovation expenses from line 5 of your Schedule BC(S12). (maximum \$10,000) 60 British Columbia venture capital tax credit | 6089 | 14 |
| If, on December 31, 2016, you and your spouse or common-law partner occupied separate principal residences for medical reasons, claim the home renovation tax credit for seniors and persons with disabilities and tick box 6089. Enter your home renovation expenses from line 5 of your Schedule BC(S12). (maximum \$10,000) 60 British Columbia venture capital tax credit Enter your venture capital tax credit from Certificate SBVC10 | 6089 | |
| If, on December 31, 2016, you and your spouse or common-law partner occupied separate principal residences for medical reasons, claim the home renovation tax credit for seniors and persons with disabilities and tick box 6089. Enter your home renovation expenses from line 5 of your Schedule BC(S12). (maximum \$10,000) 60 British Columbia venture capital tax credit Enter your venture capital tax credit from Certificate SBVC10 for shares acquired in 2016. Enter your venture capital tax credit from Certificate SBVC10 | 6089 148 | 115 |
| If, on December 31, 2016, you and your spouse or common-law partner occupied separate principal residences for medical reasons, claim the home renovation tax credit for seniors and persons with disabilities and tick box 6089. Enter your home renovation expenses from line 5 of your Schedule BC(S12). (maximum \$10,000) 60 British Columbia venture capital tax credit Enter your venture capital tax credit from Certificate SBVC10 for shares acquired in 2016. Enter your venture capital tax credit from Certificate SBVC10 for shares purchased during the first 60 days of 2017 that you elect to claim in 2016. | 6089 x 10 % = | 115 |
| If, on December 31, 2016, you and your spouse or common-law partner occupied separate principal residences for medical reasons, claim the home renovation tax credit for seniors and persons with disabilities and tick box 6089. Enter your home renovation expenses from line 5 of your Schedule BC(S12). (maximum \$10,000) 60 British Columbia venture capital tax credit Enter your venture capital tax credit from Certificate SBVC10 for shares acquired in 2016. Enter your venture capital tax credit from Certificate SBVC10 for shares purchased during the first 60 days of 2017 that you elect to claim in 2016. Enter your unused venture capital tax credit from previous years shown on | 6089 10 x 10 % = | 15 16 |
| If, on December 31, 2016, you and your spouse or common-law partner occupied separate principal residences for medical reasons, claim the home renovation tax credit for seniors and persons with disabilities and tick box 6089. Enter your home renovation expenses from line 5 of your Schedule BC(S12). (maximum \$10,000) 60 British Columbia venture capital tax credit Enter your venture capital tax credit from Certificate SBVC10 for shares acquired in 2016. Enter your venture capital tax credit from Certificate SBVC10 for shares purchased during the first 60 days of 2017 that you elect to claim in 2016. Enter your unused venture capital tax credit from previous years shown on your most recent notice of assessment or notice of reassessment. | 6089 x 10 % = | 15 16 |
| If, on December 31, 2016, you and your spouse or common-law partner occupied separate principal residences for medical reasons, claim the home renovation tax credit for seniors and persons with disabilities and tick box 6089. Enter your home renovation expenses from line 5 of your Schedule BC(S12). (maximum \$10,000) 60 British Columbia venture capital tax credit Enter your venture capital tax credit from Certificate SBVC10 for shares acquired in 2016. Enter your venture capital tax credit from Certificate SBVC10 for shares purchased during the first 60 days of 2017 that you elect to claim in 2016. Enter your unused venture capital tax credit from previous years shown on your most recent notice of assessment or notice of reassessment. | 6089 10 x 10 % = | 15 16 |
| If, on December 31, 2016, you and your spouse or common-law partner occupied separate principal residences for medical reasons, claim the home renovation tax credit for seniors and persons with disabilities and tick box 6089. Enter your home renovation expenses from line 5 of your Schedule BC(S12). (maximum \$10,000) 60 British Columbia venture capital tax credit Enter your venture capital tax credit from Certificate SBVC10 for shares acquired in 2016. Enter your venture capital tax credit from Certificate SBVC10 for shares purchased during the first 60 days of 2017 that you elect to claim in 2016. Enter your unused venture capital tax credit from previous years shown on your most recent notice of assessment or notice of reassessment. Add lines 15, 16, and 17. | 6089 x 10 % = | 15 16 |
| If, on December 31, 2016, you and your spouse or common-law partner occupied separate principal residences for medical reasons, claim the home renovation tax credit for seniors and persons with disabilities and tick box 6089. Enter your home renovation expenses from line 5 of your Schedule BC(S12). (maximum \$10,000) 60 British Columbia venture capital tax credit Enter your venture capital tax credit from Certificate SBVC10 for shares acquired in 2016. Enter your venture capital tax credit from Certificate SBVC10 for shares purchased during the first 60 days of 2017 that you elect to claim in 2016. Enter your unused venture capital tax credit from previous years shown on your most recent notice of assessment or notice of reassessment. | 6089 X | 15 16 |
| If, on December 31, 2016, you and your spouse or common-law partner occupied separate principal residences for medical reasons, claim the home renovation tax credit for seniors and persons with disabilities and tick box 6089. Enter your home renovation expenses from line 5 of your Schedule BC(S12). (maximum \$10,000) 60 British Columbia venture capital tax credit Enter your venture capital tax credit from Certificate SBVC10 for shares acquired in 2016. Enter your venture capital tax credit from Certificate SBVC10 for shares purchased during the first 60 days of 2017 that you elect to claim in 2016. Enter your unused venture capital tax credit from previous years shown on your most recent notice of assessment or notice of reassessment. Add lines 15, 16, and 17. | 6089 X | 15 16 , + 18 5051+ • |
| if, on December 31, 2016, you and your spouse or common-law partner occupied separate principal residences for medical reasons, claim the home renovation ax credit for seniors and persons with disabilities and tick box 6089. Enter your home renovation expenses from line 5 of your Schedule BC(S12). (maximum \$10,000) 60 British Columbia venture capital tax credit Enter your venture capital tax credit from Certificate SBVC10 for shares acquired in 2016. Enter your venture capital tax credit from Certificate SBVC10 for shares purchased during the first 60 days of 2017 that you elect to claim in 2016. Enter your unused venture capital tax credit from previous years shown on your most recent notice of assessment or notice of reassessment. Add lines 15, 16, and 17. (a) British Columbia mining exploration tax credit from T88. | 6089 X | 15 16 , + 18 5051+ • |

British Columbia training tax credit



Medical expenses

Medical expenses - line 330

Period covered by claim: from 2016-01-01 to 2016-12-31

| Payment date | Name of patient | Payment made to | Description of expense | * Subject to limitation? | Amount | Claim |
|--------------|---------------------------|---------------------------|------------------------|-----------------------------|-------------------------|----------|
| 2016-12-02 | Buddy-Chapter 4 Problem M | Canada Wide Dental Clinic | Dental services | No | 1,200 00 | 1,200 00 |
| 2016-12-02 | Natasha Musician | Canada Wide Dental Clinic | Dental services | No | 700 00 | 700 00 |
| 2016-12-02 | Linda Musician | Canada Wide Dental Clinic | Dental services | No | 100 00 | 100 00 |
| 2016-12-02 | Richard Musician | Canada Wide Dental Clinic | Dental services | No | 800 00 | 800 00 |
| | | | | No | | |
| | | | | Me | dical expenses subtotal | 2,800 00 |

Are you claiming medical expenses? Yes

| | Taxpayer | Spouse | |
|---|----------|--------|----------|
| Premiums paid to private health service plans | | | |
| Employee/Recipient-paid premiums for private health services plan | | | |
| Québec prescription Drug Insurance Plan - 2015 | | | |
| Nova Scotia Seniors' Pharmacare Program | | | |
| Total medical expenses - line 330 | | | 2,800 00 |

Medical expenses

Allowable amount of medical expenses for other dependants - line 331

| Payment date | 1,050 225 825 |
|---|--------------------------------------|
| Canada Wide Dental Clinic Dental fees No 1,050 00 No Total medical expenses Are you claiming medical expenses for this dependant? Yes Minus: 3% of line 236 of Earl Musician's return (maximum \$2,237) Allowable amount of medical expenses Name of other dependant Payment date Payment made to Description of expense * Subject to limitation? Amount limitation? No 300 00 No Total medical expenses Are you claiming medical expenses for this dependant? Yes Minus: 3% of line 236 of Sarah Musician's return (maximum \$2,237) Allowable amount of medical expenses for this dependant? Yes Minus: 3% of line 236 of Sarah Musician's return (maximum \$2,237) Allowable amount of medical expenses | 1,050 225 825 |
| Total medical expenses Allowable amount of medical expenses Name of other dependant Payment date Payment made to Payment date Canada Wide Dental Clinic No Total medical expenses Net income Surply Musician Payment of expense * Subject to limitation? No 300 00 No Total medical expenses Amount Total medical expenses | 225 825 Claim 00 00 300 Denses 300 |
| Are you claiming medical expenses for this dependant? Yes Minus: 3% of line 236 of Earl Musician's return (maximum \$2,237) Allowable amount of medical expenses Name of other dependant Payment date Payment made to Payment made to Description of expense Subject to limitation? Amount Imitation? No 300 00 No Total medical expenses Are you claiming medical expenses for this dependant? Yes Minus: 3% of line 236 of Sarah Musician's return (maximum \$2,237) Allowable amount of medical expenses | 225 825 Claim 00 00 300 Denses 300 |
| Minus: 3% of line 236 of Earl Musician's return (maximum \$2,237) Allowable amount of medical expenses Name of other dependant Payment date Payment made to Description of expense Subject to limitation? No 300 00 No Total medical expenses Are you claiming medical expenses for this dependant? Yes Minus: 3% of line 236 of Sarah Musician's return (maximum \$2,237) Allowable amount of medical expenses | Claim 00 00 300 Denses 300 |
| Allowable amount of medical expenses Name of other dependant Payment date Payment made to Description of expense *Subject to limitation? Amount No No Total medical expenses Are you claiming medical expenses for this dependant? Yes Minus: 3% of line 236 of Sarah Musician's return (maximum \$2,237) Allowable amount of medical expenses | Claim 00 00 300 Denses 300 |
| Name of other dependant Payment date Payment made to Payment date Payment made to Description of expense Subject to Imitation? Imitation? No Total medical expenses Are you claiming medical expenses for this dependant? Yes Minus: 3% of line 236 of Sarah Musician's return (maximum \$2,237) Allowable amount of medical expenses | Claim 00 00 300 penses 300 |
| Payment date Payment made to Description of expense Subject to limitation? Amount 2016-12-02 Canada Wide Dental Clinic No 300 00 Total medical expenses Are you claiming medical expenses for this dependant? Yes Minus: 3% of line 236 of Sarah Musician's return (maximum \$2,237) Allowable amount of medical expenses | 00 00 300 Denses 300 |
| Payment date Payment made to Description of expense Subject to limitation? Amount 2016-12-02 Canada Wide Dental Clinic No 300 00 Total medical expenses Are you claiming medical expenses for this dependant? Yes Minus: 3% of line 236 of Sarah Musician's return (maximum \$2,237) Allowable amount of medical expenses | 00 00 300 Denses 300 |
| Payment date Payment made to Description of expense Imitation? Amount 2016-12-02 Canada Wide Dental Clinic No 300 00 Total medical expenses Are you claiming medical expenses for this dependant? Yes Minus: 3% of line 236 of Sarah Musician's return (maximum \$2,237) Allowable amount of medical expenses | 00 00 300 Denses 300 |
| Are you claiming medical expenses for this dependant? Yes Minus: 3% of line 236 of Sarah Musician's return (maximum \$2,237) Allowable amount of medical expenses | penses 300 |
| Total medical expenses Are you claiming medical expenses for this dependant? Yes Minus: 3% of line 236 of Sarah Musician's return (maximum \$2,237) Allowable amount of medical expenses | 300 |
| Are you claiming medical expenses for this dependant? Yes Minus: 3% of line 236 of Sarah Musician's return (maximum \$2,237) Allowable amount of medical expenses | 300 |
| Minus: 3% of line 236 of Sarah Musician's return (maximum \$2,237) Allowable amount of medical expenses | |
| Name of other dependant Net income | |
| · | |
| Payment date Payment made to Description of expense * Subject to limitation? Amount | Claim |
| No No | |
| Total medical expenses | penses |
| Are you claiming medical expenses for this dependant? Yes | |
| Minus: 3% of line 236 of 's return (maximum \$2,237) | |
| Allowable amount of medical expenses | _ |
| | |
| Medical synapse symmeny | |
| Medical expense summary | |
| | |
| | 330 2,800 |
| Minus: 3% of line 236 of your return (maximum \$2,237) | 495 |
| Subtotal | 495 2,305 |
| | 2,305 331 1,125 |

* Limitation:

- (1) Yes Attendant care/Nursing Home (not claiming disability);
- (2) Yes Attendant care/Nursing Home (and claiming disability);
- (3) Yes Van adapted for transportation of patient requiring use of a wheelchair; (4) Yes- Moving expenses for a patient's move to a more accessible dwelling

Other credits

| Age amount - line 301 | | |
|--|--------------------|-------------------|
| Maximum claim | | 7,125 00 |
| Your net income from line 236 of your return | 16,500 <u>00</u> 2 | |
| Base amount | 35,927 00_ 3 | |
| Line 2 minus line 3 (if negative, enter "0") | 4 | · |
| Multiply line 4 by 15% | | 7 105 00 |
| Line 1 minus line 5 (if negative, enter "0"). Enter this amount on line 301 of Schedule 1. | | 7,125 00 |
| Volunteer firefighters' amount – line 362 | | |
| Do you wish to claim this credit? | Yes | X No |
| Volunteer firefighters' amount | | |
| Public transit passes amount - line 364 | | |
| Amounts for public transit passes from your T4 slips | | |
| Amounts for public transit passes from your spouse or common law partner's T4 slips | | |
| Amounts for public transit passes not included on your or your spouse or | | |
| common-law partner's T4 | | |
| Amounts for public transit passes from your dependant children (under age 19) | | |
| Total of lines 1, 2, 3 and 4 | | |
| Amount claimed by your spouse or common-law partner | | - |
| Enter this amount on line 364 of Schedule 1 | | |
| Home buyers' amount - line 369 | | |
| - | Yes | X No |
| Do you qualify for the home buyers' amount? | Lifes | ⊠ NO |
| Home buyers' credit | | |
| Amount claimed by another individual | | |
| Users becaused seasons | | |
| Home buyers' amount | | |
| Search and rescue volunteers' amount – line 395 | | |
| Do you wish to claim this credit? | Yes | X No |
| Search and rescue volunteers' amount | | · |
| | | |
| Total income tax deducted - line 437 | | |
| 4 slips | | 500 00 |
| 4A slips | | |
| 4A (OAS) slip | | |
| 4A (P) slip | | |
| 4A (RCA) slip 4E slip | | |
| 4RIF slips | | |
| 4RSP slips | | |
| 5013 slips | | |
| 1032 line P - Pension Transferee | | |
| uébec tax deducted (if not filing Québec return) | | |
| · · · · · · · · · · · · · · · · · · · | | |
| ubtotal | | 500 00 |
| ess: T1032 line P - Pensioner | | |
| potential | | 500 00 |
| Refundable medical expense supplement - line 452 | ı | |
| Your net income from line 236 of your return | 16,500 00 1 | |
| Net income of your spouse or common-law partner from page 1 of your return | 3,840 00 2 | |
| Add lines 1 and 2. | 20,340 00 | 20,340 00 |
| Universal Child Care Benefit (UCCB) (line 117 of your return) or the benefit of your spouse | 1 | |
| or common-law partner from page 1 of your return | 3,840 00 4 | F. |
| Registered disability savings plan (RDSP) income (line 125 of your and your spouse's or common-law partner's return) | 5 | 5 |
| Add lines 4 and 5. | 3,840 00 | 3,840 00 |
| Line 3 minus line 6 | | 16,500 00 |
| | | . 0,000 00 |
| Universal Child Care Benefit repayment (line 213 of your return) plus the UCCB repayment of your spouse or common-law partner from page 1 of your return | 8 | 3 |
| RDSP income repayment (included in the amount of line 232 of your and your spouse's or | | |
| common-law partner's return) | 9 | |
| Add lines 8 and 9. | | |
| Adjusted family net income: add lines 7 and 10. | | 16,500 00 |
| Base amount | | 26,277 00 |
| Line 11 minus line 12 (if negative lenter "0") | | |

Client: Musician, Buddy-Chapter 4 Problem SIN: 527 000 061 Printed: 2017/02/25 16:24 Enter the lesser of :
- \$1,187 3,430 00 x 25% = 857 50 14 857 50 (25 % of the total of line 215 of your return and line 332 of Schedule 1) Multiply the amount on line 13 by 5%. 15 Line 14 minus line 15 (if negative, enter "0"). Enter this amount on line 452 of your return. 857 50 16 Tax paid by instalments - line 476 Payment date Description Amount 2016-03-15 2016-06-15 2016-09-15 1,000 00 Instalment 1,000 00 Instalment 1,000 00

Instalment

Instalment

2016-12-15

1,000 00

4,000 00

Total tax paid by instalments

Dependant information

| | Dependant #1 | | Depend | dant #2 | Depend | dant #3 |
|---|------------------|--------|------------------|---------|------------------|---------|
| Social Insurance Number | | | | | | |
| First name | Linda | | Larry | | Donna | |
| Last name | Musician | | Musician | | Musician | |
| Relationship | Daughter | | Son | | Daughter | |
| Birthdate | 2011-04-01 | | 2012-04-01 | | 2013-04-01 | |
| Net income | 2011-04-01 | | 2012-04-01 | | 2010-04-01 | |
| Claim as eligible dependant? | No | | No | | No | |
| Dependant claiming GST credit? | No | | No | | No | |
| Dependant claiming PST | No | | No | | No | |
| credit (ON, MB)? | 140 | | 110 | | 110 | |
| Did dependant live with you in 2016? | Yes | | Yes | | Yes | |
| Street address | 111 WWW Street | | 111 WWW Street | | 111 WWW Street | |
| P.O. Box, R.R. | | | | | | |
| Apt No. | | | | | | |
| City | Vancouver | | Vancouver | | Vancouver | |
| Province | BC | | BC | | BC | |
| Postal code | V4H 3W4 | | V4H 3W4 | | V4H 3W4 | |
| Province of residence on 2016/12/31 | British Columbia | | British Columbia | | British Columbia | |
| Disability/infirmity | 1 | | | | | |
| Qualify for disability amount? | No | | No | | No | |
| Mentally or physically infirm? | No | | No | | No | |
| If yes, state nature of infirmity | | | , | | | |
| % Claim on Schedule 5? | | | | | | |
| Claim on Schedule 5 | | | | | | |
| Caregiver | | | , | | i. | |
| % Claim on Schedule 5? | | | | | | |
| Claim on Schedule 5 | | | | | | |
| Disability supplement (under age 18) | | | | | | |
| | A | | | | | |
| Child / attendant care expenses | | | | | | |
| claimed for dependant by anyone | | | | | | |
| Base amount | _ | | | | | |
| • • | 3 | | | | | |
| Disability supplement (A-B) | | | | | | |
| Children's fitness amount Eligible fitness expenses | | | 1 | | 1 | |
| Percentage claim | | 100.00 | | 100.00 | | 100.00 |
| Children's arts amount | _ | 100.00 | _ | 100.00 | - | 100.00 |
| Eligible children's art expenses | 1 | | | | | |
| Percentage claim | 1 | 100.00 | | 400.00 | | 100.00 |
| S | | 100.00 | ļ | 100.00 | | 100.00 |
| Transfers from dependants Tuition fees (T2202 and TL11) | | | | | | |
| Education - # months part time | | | | | | |
| Education - # months full time | | | | | | |
| Unused tuition/education from 2015 | | | | | | |
| Net income | | | | | | |
| Deductions from net income | + | | | | | |
| Non-refundable amounts | | | | | | |
| (lines 3 to 15 of Schedule 1) | | | | | | |
| Provincial transfers from dependants | | | | | | |
| Unused tuition/education from 2015 | | | | | | |
| Non-refundable amounts | | | | | | |
| (lines 5812 to 5845) | | | | | | |

2.800.00

Unused tuition/education from 2015

Provincial transfers from dependants Unused tuition/education from 2015 Non-refundable amounts (lines 5812 to 5845)

Deductions from net income Non-refundable amounts (lines 3 to 15 of Schedule 1)

Net income

(lines 3 to 15 of Schedule 1)

Provincial transfers from dependants Unused tuition/education from 2015 Non-refundable amounts (lines 5812 to 5845) Musician, Buddy-Chapter 4 Problem SIN: 527 000 061 Printed: 2017/02/25 16:26

Child care expense details
(Please use the drop down list to select the first name of an eligible child)

| Child first name | Organization or name | SIN | # weeks* | Amount | Claim |
|------------------|----------------------|-----|----------|--------|-------|
| | | | | | |
| | | | Total | | |

^{*}Enter the # of weeks spent at boarding school, overnight sports school or overnight camp.

| Disability transfer from | n dependant | | | | | |
|--------------------------|---------------------------|-----------------|----------|--|---|-----------|
| SIN | | | | Disability amount | Α | 8,001.00 |
| First name | Eunice | | | Taxable income | | 9,500.00 |
| Last name | Musician | | | Basic personal amount | | 11,474.00 |
| Birthdate | | 1929-04-10 | | Age amount | | 7,125.00 |
| Maximum available for | transfer (A-B) | | 8,001.00 | Other amounts - lines 3 to 20 | | |
| Disability transfer | | | 8,001.00 | of Schedule 1 | | |
| | | | | Adjusted taxable income | В | 0.00 |
| Tuition and education | transfer from dependant (| post-secondary) | <u> </u> | | | |
| SIN | | 527 000 285 | | Tuition and education amount | Α | 4,860.00 |
| First name | Richard | | | Taxable income | | 2,800.00 |
| Last name | Musician | | | Basic personal amount | | 11,474.00 |
| Birthdate | | 1999-03-15 | | Age amount | | |
| Maximum available for | transfer (A-B) | | 4,860.00 | Other amounts - lines 3 to 21 | | |
| Tuition and education | transfer | | 0.00 | of Schedule 1 | | |
| | | | | Unused tuition and education from 2015 | | |
| | | | | Adjusted taxable income | В | 0.00 |
| SIN | | | | Tuition and education amount | Α | 5,000.00 |
| First name | Sarah | | | Taxable income | | 0.00 |
| Last name | Musician | | | Basic personal amount | | 11,474.00 |
| Birthdate | | 1996-09-02 | | Age amount | | |
| Maximum available for | transfer (A-B) | | 5,000.00 | Other amounts - lines 3 to 21 | | |
| Tuition and education | transfer | | 0.00 | of Schedule 1 | | |
| | | | | Unused tuition and education from 2015 | | |
| | | | | Adjusted taxable income | В | 0.00 |

CHAPTER TWO SOLUTIONS

Solution to Assignment Problem Two - 1

Need For Instalments

Instalments are required when an individual's "net tax owing" exceeds \$3,000 in the current year and in either of the two preceding years. In somewhat simplified terms, "net tax owing" is defined as the combined federal and provincial taxes payable, less amounts withheld under ITA 153. Mr. Boardman's net tax owing figures are as follows:

```
2014 = $750 ($62,350 - $61,600)

2015 = $16,020 ($29,760 - $13,740)

2016 = $4,980 ($52,370 - $47,390) Estimated
```

As Mr. Boardman's net tax owing in 2016 (the current year) and his net tax owing in 2015 (one of the two preceding years) is greater than \$3,000, he is required to make instalment payments.

Amounts

If Mr. Boardman bases the first two quarterly payments on the 2014 net tax owing, they would only be \$187.50 each (\$750 \div 4). However, the payments for the last two quarters would be \$7,822.50 each {[\$16,020 - (2)(\$187.50)] \div 2}, resulting in total instalment payments of \$16,020.

A preferable alternative would be to base the payments on the estimated net tax owing for 2016. These payments would be 1,245 each ($4,980 \div 4$), for a total of 4,980.

Payment Dates

The quarterly payments would be due on March 15, June 15, September 15, and December 15 of 2016.

Solution to Assignment Problem Two - 2

Part A

Under ITA 157(1), Ledux Inc. would have three alternatives with respect to the calculation of its instalment payments. The alternatives and the relevant calculations are as follows:

Current Year Base The instalment payments could be 1/12th of the estimated Tax Payable for the current year. In this case the resulting instalments would be \$16,945.42 per month ($$203,345 \div 12$).

Preceding Year Base The instalment payments could be 1/12th of the Tax Payable in the immediately preceding taxation year. The resulting instalments would be $$17,963.92 ($215,567 \div 12)$.

Preceding And Second Preceding Years The third alternative would be to base the first two instalments on 1/12th of the Tax Payable in the second preceding year and the remaining instalments on 1/10th of the Tax Payable in the preceding year, less the total amount paid in the first two instalments.

In this case, the first two instalments would be \$16,118.33 (\$193,420 \div 12) each, a total of \$32,236.66. The remaining 10 instalments would be \$18,333.03 [(\$215,567 - \$32,236.66) \div 10] each. The total instalments under this approach would be \$215,567.

While the third approach would provide the lowest payments for the first two instalments, the payments would total \$215,567. As this is larger than the \$203,345 total when the instalments are based on the current year's estimated Tax Payable, the use of the current year's Tax Payable approach would be the best alternative.

Part B

If the Company failed to make instalment payments towards the 2016 taxes payable, it would be liable for interest from the date each instalment should have been paid to the balance due date, March 31, 2016.

Assuming the actual 2016 taxes payable are \$203,345, it would be the least of the amounts described in ITA 157(1), and interest would be calculated based on the current year instalment alternative. The rate charged would be the one prescribed in ITR 4301 for amounts owed to the Minister, the regular base rate plus 4 percentage points.

There is a penalty on large amounts of late or deficient instalments. This penalty is specified in ITA 163.1 and is equal to 50 percent of the amount by which the interest owing on the late or deficient instalments exceeds the greater of \$1,000 and 25 percent of the interest that would be owing if no instalments were made. While detailed calculations are not required, we would note that this penalty would clearly be applicable in this case.

Interest on the entire balance of \$203,345 of taxes payable would be charged beginning on the balance due date, March 31, 2016, two months after the end of the 2016 taxation year. The rate charged would be the one prescribed in ITR 4301 for amounts owed to the Minister, the regular base rate plus 4 percentage points.

There is also a penalty for late filing. If no return is filed by the filing due date of July 31, 2016, the penalty amounts to 5 percent of the tax that was unpaid at the filing date, plus 1 percent per complete month of the unpaid tax for a maximum period of 12 months. This penalty is in addition to any interest charged due to late payment of instalments or balance due. In addition, interest would also be charged on any penalties until such time as the return is filed or the instalments (balance due) paid.

The late file penalty could be doubled to 10 percent, plus 2 percent per month for a maximum of 20 months for a second offence within a three year period.

Solution to Assignment Problem Two - 3

Part A - Case 1

Barry's net tax owing in each of the three years is as follows:

```
2014 = $2,456 ($14,256 - $11,800)

2015 = $1,626 ($15,776 - $14,150)

2016 = $4,083 ($16,483 - $12,400) Estimated
```

While the net tax owning in the current year is expected to exceed \$3,000, it did not exceed \$3,000 in either of the two previous years. The payment of instalments is not required.

Part A - Case 2

Barry's net tax owing in each of the three years is as follows:

```
2014 = Nil ($14,256 - $14,920) Note that a negative number is not used here. 2015 = $4,376 ($15,776 - $11,400) 2016 = $3,257 ($16,483 - $13,226) Estimated
```

As his net tax owing is expected to exceed \$3,000 in 2016 and was more than \$3,000 in 2015, the payment of instalments is required.

Instalments under the three acceptable alternatives would be as follows:

Alternative 1 Using the estimated net tax owing for the current year would result in quarterly instalments of \$814.25 ($\$3,257 \div 4$), for a total amount of \$3,257.

Alternative 2 Using the net tax owing for the previous year would result in quarterly instalments of \$1,094 ($\$4,376 \div 4$), for a total amount of \$4,376.

Alternative 3 Using the net tax owing for the second previous year would result in the first two instalments being nil. The remaining two instalments would be \$2,188 ($$4,376 \div 2$), a total of \$4,376.

The best choice would be Alternative 1. While the first two instalments are lower under Alternative 3, the total for the year under Alternative 3 is \$1,119 (\$4,376 - \$3,257) higher.

Part A - Case 3

Barry's net tax owing in each of the three years is as follows:

```
2014 = $3,036 ($14,256 - $11,220)

2015 = $2,501 ($15,776 - $13,275)

2016 = $3,610 ($16,483 - $12,873) Estimated
```

As his net tax owing is expected to exceed \$3,000 in 2016 and was more than \$3,000 in 2014, the payment of instalments is required.

Instalments under the three acceptable alternatives would be as follows:

Alternative 1 Using the estimated net tax owing for the current year would result in quarterly instalments of \$902.50 ($$3,610 \div 4$), for a total amount of \$3,610.

Alternative 2 Using the net tax owing for the previous year would result in quarterly instalments of $$625.25 ($2,501 \div 4)$, for a total amount of \$2,501.

Alternative 3 Using the net tax owing for the second previous year would result in the first two instalments being \$759 (\$3,036 \div 4) each, a total of \$1,518. The remaining two instalments would be \$491.5 [(\$2,501 - \$1,518) \div 2], a total of \$983. When combined with the first two instalments, the total for the year would be \$2,501 (\$1,518 + \$983).

The best choice would be Alternative 2. While the total for the year under Alternative 3 is the same, the first two instalments are lower under Alternative 2, allowing for a small amount of tax deferral.

Part B

In Case Two and Case Three, the required instalments would be due on March 15, June 15, September 15, and December 15, 2016.

Solution to Assignment Problem Two - 4

Case One

- 1. As the corporation's tax payable for both the current and the preceding year exceeds \$3,000, instalments are required. As the corporation is a small CCPC, instalments will be quarterly.
- 2. The three acceptable alternatives would be as follows:
 - Quarterly instalments of \$43,085 ($$172,340 \div 4$) based on the current year estimate.
 - Quarterly instalments of \$46,635 ($$186,540 \div 4$) based on the first preceding year.
 - One instalment of \$38,410 (\$153,640 \div 4) based on the second preceding year, followed by three instalments of \$49,376.67 [(\$186,540 \$38,410) \div 3], a total of \$186,540.
- 3. The best alternative in terms of minimum instalments would be four instalments of \$43,085, for total payments of \$172,340. The instalments are due on March 31, June 30, September 30, and December 31, 2016.

Case Two

- 1. As the corporation's tax payable for both the current and the preceding year exceeds \$3,000, instalments are required. As the corporation is a small CCPC, instalments will be quarterly.
- 2. The three acceptable alternatives would be as follows:
 - Quarterly instalments of \$43,085 ($$172,340 \div 4$) based on the current year estimate.
 - Quarterly instalments of \$40,855 ($$163,420 \div 4$) based on the first preceding year.
 - One instalment of \$38,410 (\$153,640 \div 4) based on the second preceding year, followed by three instalments of \$41,670 [(\$163,420 \$38,410) \div 3], a total of \$163,420.
- 3. The best alternative would be one payment of \$38,410, followed by three payments of \$41,670. While the total instalments are the same \$163,420 in both the second and third alternatives, the third alternative is preferable because the first payment is lower. This provides a small amount of tax deferral.

The instalments are due on March 31, June 30, September 30, and December 31, 2016.

Case Three

- 1. As the corporation's tax payable for both the current and the preceding year exceeds \$3,000, instalments are required. As the corporation is not a small CCPC, monthly instalments are required.
- 2. The three acceptable alternatives would be as follows:
 - Monthly instalments of \$14,361.67 ($$172,340 \div 12$) based on the current year estimate
 - Monthly instalments of \$15,545 (\$186,540 \div 12) based on the first preceding year.
 - Two monthly instalments of \$12,803.33 (\$153,640 \div 12) based on the second preceding year, followed by 10 monthly instalments of \$16,093.33 {[(\$186,540 (2)(\$12,803.33)] \div 10}, a total of \$186,540.03.
- 3. The best alternative in terms of minimum instalments would be 12 instalments of \$14,361.67, resulting in a total of \$172,340 of instalment payments.

The instalments would be due on the last day of each month, beginning in January, 2016.

Case Four

- 1. As the corporation's tax payable for both the current and the preceding year exceeds \$3,000, instalments are required. As the corporation is not a small CCPC, monthly instalments are required.
- 2. The three acceptable alternatives would be as follows:
 - Monthly instalments of \$14,361.67 ($$172,340 \div 12$) based on the current year estimate
 - Monthly instalments of \$13,618.33 ($$163,420 \div 12$) based on the first preceding year.
 - Two monthly instalments of \$12,803.33 (\$153,640 \div 12) based on the second preceding year, followed by 10 monthly instalments of \$13,781.33 {[\$163,420 (2)(\$12,803.33)] \div 10}, a total of \$163,420.
- 3. The best alternative would be two payments of \$12,803.33, followed by ten payments of \$13,781.33. While the total instalments are the same \$163,420 in both the second and third alternatives, the third alternative is preferable because the first two payments are lower. This provides a small amount of tax deferral.

The instalments would be due on the last day of each month, beginning in January, 2016.

Solution to Assignment Problem Two - 5

Part A

For individuals, the taxation year is always the calendar year. Individuals without business income are required to file their tax returns no later than April 30 of the year following the relevant taxation year. For individuals with business income, and their spouse or common-law partner, the filing deadline is extended to June 15.

Part B

The general rules are the same for both deceased and living individuals. That is, the return must be filed no later than April 30 of the year following the year of death. If the deceased individual, or his spouse or common-law partner had business income, the due date is June 15 of the year following the year of death.

However, when death occurs between November 1 of a taxation year and the normal filing date for that year's return, representatives of the deceased can file the return on the later of the normal filing due date (April 30th or June 15th of the following year) and six months after the date of death.

Part C

As of 2016, both inter vivos and testamentary trusts must use the calendar year as their taxation year. As both types of trusts must file within 90 days of the end of their taxation year, the filing due date for a specific year's income tax returns will be March 31 (March 30 in leap years) of the following year.

Part D

Corporations can use a non-calendar fiscal year as their taxation year. The corporate T2 return must be filed within six months of the end of the taxation year.

Solution to Assignment Problem Two - 6

The following additional information would be relevant in considering Mr. Simon's situation:

- A. Determination of the date of the Notice of Reassessment. A notice of objection must be filed prior to the later of:
 - 90 days from the date of the Notice of Reassessment; and
 - one year from the due date for the return under reassessment.

In this case, the later date is clearly 90 days after the date of the Notice of Reassessment.

- B. Determination of the date of the Notice of Assessment for the 2012 taxation year. A three year time limit applies from the date of the Notice of Assessment. As the Notice of Assessment for 2012 could have been sent in early April, 2013, this reassessment could be within the three year limit.
- C. Determination of whether Mr. Simon has signed a waiver of the three year time limit or if he is guilty of fraud or misrepresentation. If the reassessment is not within the three year time limit, Mr. Simon would not usually be subject to reassessment. However, if Mr. Simon has signed a waiver of the three year time limit, or if fraud or misrepresentation is involved, he becomes subject to reassessment, regardless of the time period involved.

If the preceding determinations indicate that the reassessment is valid and you decide to accept Mr. Simon as a client, the following steps should be taken:

- You should have Mr. Simon file a Consent Form, T1013, with the CRA which authorizes you to represent him in his affairs with the CRA and/or authorize you to access his file through the online Represent a Client service.
- A notice of objection should be filed before the expiration of the 90 day time limit.
- You should begin discussions of the matter with the relevant assessor at the CRA.

Note To Instructor These Cases have been based on examples found in IC 01-1.

Case A

In view of the business that the taxpayer is in, there was nothing in the income statement that would have made the accountant question the validity of the information provided to him. Therefore, he could rely on the good faith reliance exception and would not be subject to the preparer penalty.

Case B

The prospectus prepared by the company contains a false statement (overstated fair market value of the software) that could be used for tax purposes. The company knew or would reasonably be expected to know, but for culpable conduct, that the fair market value of the software was a false statement. Since the company is engaged in an excluded activity, it cannot rely on the good faith reliance exception with respect to the valuation. The CRA would consider assessing the company with third-party civil penalties in the amount of \$2,000,000 (i.e., the gross entitlements). The CRA would also consider assessing the appraiser with third-party civil penalties. The amount of the penalty would be his gross entitlements from the valuation activity, which is \$75,000.

Case C

Although the tax return contains one or more false statements, the tax return preparer would be entitled to the good faith defense since he relied, in good faith, on information (the financial statements that were not obviously unreasonable) provided by another professional on behalf of the client. Therefore, he would not be subject to the preparer penalty.

The third-party penalties may be applied to the other accountant if he knew or would be expected to know, but for circumstances amounting to culpable conduct, that the financial statements contained false statements.

Case D

The accountant would not be subject to the penalties for participating or acquiescing in the understatement of a tax liability. The facts were highly suspect until the accountant asked questions to clear up the doubt in his mind that the client was not presenting him with implausible information. The response addressed the concern and was not inconsistent with the knowledge he possessed.

Case E

Since the tax return preparer e-filed the taxpayer's return without obtaining the charitable donation receipt, the CRA would consider assessing the tax return preparer with the preparer penalty. Given that the size of the donation is so disproportionate to the taxpayer's apparent resources as to defy credibility, to proceed unquestioningly in this situation would show wilful blindness and thus an indifference as to whether the ITA is complied with.

Case F

The issue here is whether the accountant is expected to know that GST is not payable on wages, interest expense, and zero-rated purchases. It is clear that the accountant should have known that no GST could be claimed on these items. Given this, in filing a claim that includes a GST refund on the preceding items, the accountant made a false statement, either knowingly, or in circumstances amounting to culpable conduct. Consequently, the CRA would consider assessing the accountant with the third-party civil penalty, specifically, the preparer penalty.

Chapter 2 Self Study Problems

Self Study Problem Two - 1

(Individual Tax Instalments)

The following information relates to Ms. Shannon Birch for tax years ending December 31:

| | Federal And Provincial Income Taxes Payable | Income Taxes Withheld By Employer |
|------------------|---|---|
| 2014 | \$23,000 | \$21,500 |
| 2015 | \$27,000 | \$15,000 |
| 2016 (Estimated) | \$21,200 | \$18,000 |

Required:

- A. Indicate whether Ms. Birch has an obligation to make instalment payments during the 2016 taxation year. Explain your conclusion.
- B. If Ms. Birch is required to make instalment payments, indicate the minimum amounts that should be paid and the dates on which the amounts are payable. Your answer should include the calculations for all the alternatives that are available to Ms. Birch, as well as an indication as to which alternative is preferable.
- C. Ms. Birch would like your advice as to whether or not she should make the recommended instalment payments. Explain your conclusion.

SOLUTION available in printed and online Study Guide.

Self Study Problem Two - 2

(Corporate Tax Instalments And Balance Due Date)

Amalmor Inc. is a publicly traded company. For its fiscal year ending December 31, 2014, the Company had Taxable Income of \$250,000 and paid taxes of \$62,500. In 2015, the corresponding figures were \$320,000 and \$80,000. It is estimated that for the current year ending December 31, 2016, the Company will have Taxable Income of \$380,000 and taxes payable of \$95,000.

Required: Show all required calculations.

- A. Determine the amount of the minimum instalments that must be made by Amalmor Inc. during 2016 and when they would be due. Your answer should include the calculations for all the alternatives that are available to Amalmor Inc., as well as an indication as to which alternative is preferable.
- B. How would your answer to Part A differ if Amalmor Inc. was a small CCPC?
- C. Indicate when any final payment of tax is due in both Part A and B.

Self Study Problem Two - 3

(Individual And Corporate Tax Instalments)

For the three years ending December 31, 2016, the taxpayer's combined federal and provincial taxes payable were as follows:

| | Year Ending December 31 | Taxes Payable |
|---|---|---|
| | 2014 2015 2016 (Estimated) | \$23,540 11,466 25,718 |
| Case One | | employer withholds combined federal 014, \$7,850 in 2015, and \$27,346 in |
| Case Two | | employer withholds combined federal 014, \$6,250 in 2015, and \$21,833 in |
| Case Three | The taxpayer is a small CCPC with a tax | cation year that ends on December 31. |
| Case Four The taxpayer is a publicly traded corporation with a taxation year that December 31. Assume that its combined federal and provincial taxes for the year ending December 31, 2015 were \$32,560, instead \$11,466 given in the problem. | | ed federal and provincial taxes payable |

Required: For each of the preceding independent Cases determine:

- Whether instalments are required for the 2016 taxation year (you should indicate the requirement to make instalments, even if one of the methods results in instalments of nil). Explain your conclusion. Show all calculations, even in cases where the answer to this question is obvious.
- If instalments are required, indicate the best alternative for calculating the instalments, as well as the amount of the instalments under that alternative.
- If instalment payments must be made, indicate the dates on which the payments will be due.

Self Study Problem Two - 4

(Individual And Corporate Tax Instalments)

For each of the following independent Cases, the taxpayer's combined federal and provincial taxes payable amounted to \$18,000 for the year ending December 31, 2014, while for the year ending December 31, 2015, the amount payable was \$14,400. At the beginning of 2016, it is estimated that federal and provincial taxes payable for the year ending December 31, 2016 will be \$13,500. The actual federal and provincial taxes payable for 2016, calculated in March, 2017, is \$16,000.

- A. The taxpayer is an individual whose only income is rental income.
- B. The taxpayer is an individual whose employer withholds combined federal and provincial taxes of \$7,000 in 2014, \$15,000 in 2015, and \$9,000 in 2016.
- C. The taxpayer is a small CCPC with a December 31 year end.
- D. The taxpayer is a publicly traded corporation with a December 31 year end. Assume that its combined federal and provincial taxes payable for the year ending December 31, 2016 are estimated to be \$16,000, instead of the \$13,500 given in the problem.

Required: For each of the Cases, state whether instalments are required for the 2016 taxation year, even if one of the methods results in required instalments of nil. Explain your conclusion. If instalments are required, indicate:

- the best alternative for calculating the instalments,
- the amount of the instalments under that alternative showing all calculations, even if the optimum solution is obvious,
- the dates on which the payments will be due, and
- any consequences of the 2016 estimated taxes being lower than the actual taxes payable.

SOLUTION available in printed and online Study Guide.

Self Study Problem Two - 5

(Canadian Taxable Entities)

List the three types of entities that are subject to federal income taxation in Canada and, for each, state:

- how their taxation year is established;
- the filing deadlines for their respective income tax returns;
- how frequently income tax instalments must be made; and
- the dates on which the instalment payments must be made.

Self Study Problem Two - 6

(Assessment Disputes)

Mr. Norman Coffee has been one of your major clients for years. He is extremely wealthy and has paid his very sizable tax payable (and your fees) for decades without complaint.

On August 15th of the current year, Mr. Coffee receives a Notice of Reassessment indicating that he owes \$5,000 of additional taxes, plus interest, for the preceding taxation year. Since you filed the tax return in dispute, Mr. Coffee expects you to deal with the matter quickly.

Required: Indicate the procedures that may be used in dealing with this dispute between the CRA and Mr. Coffee.

SOLUTION available in printed and online Study Guide.

Self Study Problem Two - 7

(Tax Preparer's Penalty)

For each of the following independent cases, indicate whether you believe a penalty would be assessed against the tax return preparer under ITA 163.2. Explain your conclusion.

- A. Joan Bridge, a recently qualified CPA, has several clients that have been reassessed with respect to deductions related to their investment in the Large Partners tax shelter. In each case, the CRA has denied loss deductions, claiming that they are based on an overvaluation of the organization's assets. One of these clients has taken the case to the Tax Court of Canada which confirmed the CRA's reassessment. No further appeal was undertaken. Joan has a new client who also has an interest in this same Large Partners tax shelter. Joan prepares this new client's return claiming the same deductions that were disallowed for her other clients.
- B. Jack Hodge, a CPA, is paid to EFILE the tax return of Barbra Hicks, a very close friend of his mother. Barbra provides him with a T4 slip indicating that she has \$31,000 in employment income. She also indicates that she made a \$22,000 contribution to a registered charity, but forgot to bring the receipt to the meeting with Jack. In actual fact, she did not make the donation. Jack files the tax return without questioning her claim after his mother assures him that Barbra is completely trustworthy.
- C. Marian Flexor, a CPA, is asked by Jason March to prepare and file his tax return. Jason provides a financial statement for his business activities which shows a significant profit. Included in the statement provided to Marian is a large amount of travel costs, all of which are supported by receipts. After the return is filed, the CRA audits Jason's business activities and finds that more than one-half of the travel costs were personal, rather than business related.

Chapter 2 Supplementary Self Study (SSS) Problems

The solutions to these Chapter 2 SSS Problems can be found following the SSS Problems for this Chapter.

SSS Problem Two - 1

(Individual Tax Instalments)

In January, 2016, you are asked to provide tax advice to Ms. Leslie Garond. She has provided you with the following information about her combined federal and provincial taxes payable and the income taxes withheld by her employer for the 2014 and 2015 taxation years:

| Year | Taxes Payable | Taxes Withheld |
|------|---------------|----------------|
| 2014 | \$22,000 | \$9,500 |
| 2015 | 18,000 | 9,700 |

For 2016, she estimates that her combined federal and provincial taxes payable will be \$14,000 and that her employer will withhold a total of \$9,850 in income taxes.

She has asked you whether it will be necessary for her to pay instalments in 2016 and, if so, what the minimum amounts that should be paid are, and when they are due.

Required: Provide the information requested by Ms. Garond. Show all required calculations.

SSS Problem Two - 2

(Individual Tax Instalments)

In January, 2016, you are asked to provide tax advice to Mr. Lester Gore. For the three years 2014, 2015, and 2016, he provides the following information on his combined federal and provincial taxes payable, along with information on withholdings by his employer:

| Year | Taxes Payable | Taxes Withheld |
|------------------|---------------|----------------|
| 2014 | \$15,000 | \$11,500 |
| 2015 | 10,800 | 11,750 |
| 2016 (Estimated) | 17,000 | 13,000 |

He has asked you whether it will be necessary for him to pay instalments in 2016 and, if so, what is the minimum he has to pay and when.

Required: Provide the information requested by Mr. Gore. Your answer should include a conclusion on whether or not instalments are required, even if the amount of the instalments is nil. Also indicate the due dates, even if no instalments are required. Show all required calculations.

SSS Problem Two - 3

(Individual And Corporate Tax Instalments)

For the year ending December 31, 2014, the taxpayer's combined federal and provincial taxes payable amounted to \$93,000, while for the year ending December 31, 2015, the amount payable was \$108,000. It is estimated that federal and provincial taxes payable for the year ending December 31, 2016 will be \$82,500.

- **Case A** The taxpayer is an individual whose employer withholds combined federal and provincial taxes of \$86,700 in 2014, \$109,500 in 2015, and \$79,200 in 2016.
- **Case B** The taxpayer is an individual whose employer withholds combined federal and provincial taxes of \$91,500 in 2014, \$98,700 in 2015, and \$78,300 in 2016.
- **Case C** The taxpayer is a small CCPC with a December 31 year end.
- **Case D** The taxpayer is a publicly traded corporation with a December 31 year end. Assume that its combined federal and provincial taxes payable for the year ending December 31, 2014 are estimated to be \$78,100, instead of the \$93,000 given in the problem.

Required: For each of the preceding independent Cases, provide the following information:

- 1. Indicate whether instalments are required during the year ending December 31, 2016, including a brief explanation of your conclusion. This explanation should be provided even if the amount of the required instalments is nil.
- 2. Calculate the amount of instalments that would be required under each of the acceptable methods available.
- 3. Indicate which of the acceptable methods would best serve to minimize instalment payments during 2016. If instalments must be paid, indicate the date on which they are due.

SSS Problem Two - 4

(Instalments, Interest And Penalties For Corporations)

The fiscal year of the Sloan Company, a public company, ends on October 31. During the year ending October 31, 2014, its federal taxes payable amounted to \$168,000, while for the year ending October 31, 2015, the federal taxes payable were \$153,000. It is estimated that federal taxes payable for the year ending October 31, 2016 will be \$144,000.

Required:

- A. Calculate the instalment payments that are required for the year ending October 31, 2016 under each of the alternative methods available. Indicate which of the alternatives would be preferable.
- B. If the Company did not make any instalment payments towards its 2016 taxes payable, and did not file its corporate tax return or pay its taxes payable on time, indicate how the interest and penalty amounts assessed against it would be determined (a detailed calculation is not required).

SSS Problem Two - 5

(Tax Preparer's Penalty)

For each of the following independent cases, indicate whether you believe a penalty would be assessed against the tax return preparer under ITA 163.2. Explain your conclusion.

- A. Accountant X is asked by Client A to prepare a tax return including a business financial statement to be used in the return. In response to a request by Accountant X for business related documents, Client A supplies information to Accountant X, which includes a travel expense receipt. Accountant X relies on this information provided by Client A and prepares the business statement that is filed with the return. The CRA conducts a compliance audit and determines that Client A's travel expense was a non-deductible personal expense.
- B. Accountant X has several clients that have been reassessed in respect of a tax shelter. Accountant X knows that the CRA is challenging the tax effects claimed in respect of the tax shelter on the basis that the shelter is not a business, is based on a significant overvaluation of the related property and is technically deficient in its structure. The Tax Court of Canada, in a test case (general procedures), denies deductions claimed in respect of the tax shelter in a previous year by Client B (a client of Accountant X). Client B's appeal is dismissed. The case is not appealed and Accountant X is aware of the Court's decision. Accountant X prepares and files a tax return on behalf of Client C that includes a claim in respect of the same tax shelter that the Tax Court denied deductions for.
- C. Taxpayer Z approaches Tax-preparer X to prepare and EFILE Z's tax return. Taxpayer Z provides X with a T4 slip indicating that Z has \$32,000 of employment income. Taxpayer Z advises X that he made a charitable donation of \$24,000 but forgot the receipt at home. Z asks that X prepare and EFILE the tax return. In fact, Z never donated anything to a charity. X prepares Z's tax return without obtaining the receipt.

Chapter 2 Supplementary Self Study (SSS) Solutions

SSS Solution Two - 1

Need For Instalments

Instalments are required when an individual's "net tax owing" exceeds \$3,000 in the current year and in either of the two preceding years. In somewhat simplified terms, "net tax owing" is defined as the combined federal and provincial taxes payable, less amounts withheld under ITA 153. Ms. Garond's net tax owing figures are as follows:

```
2014 = $12,500 ($22,000 - $9,500)

2015 = $ 8,300 ($18,000 - $9,700)

2016 = $ 4,150 ($14,000 - $9,850) Estimate
```

As Ms. Garond's net tax owing in all three of the years 2014 through 2016 exceeds \$3,000, she is required to make instalment payments.

Amounts

The amount of the instalments could be based on the net tax owing for 2015 or 2016. Alternatively, the first two 2016 instalments could be based on the net tax owing for 2014, with the final two quarterly instalments based on the 2015 net tax owing. Given that the lowest net tax owing figure is 2016's 4,150 (4,000 - 9,850), use of this figure will give the lowest instalment payments.

The quarterly payments would be \$1,037.50 and are due on March 15, June 15, September 15, and December 15.

SSS Solution Two - 2

SSS Solution Two - 2

Need For Instalments

Instalments are required when an individual's "net tax owing" exceeds \$3,000 in the current year and in either of the two preceding years. In somewhat simplified terms, "net tax owing" is defined as the combined federal and provincial taxes payable, less amounts withheld. Mr. Gore's estimated net tax owing for the three years under consideration is as follows:

```
2014 = $3,500 ($15,000 - $11,500)

2015 = Nil ($10,800 - $11,750)

2016 = $4,000 ($17,000 - $13,000) Estimate
```

As Mr. Gore's net tax owing in 2016 (the current year) and his net tax owing in 2014 (one of the two preceding years) is greater than \$3,000, he is required to make instalment payments.

Amounts

Note that the problem does not require the calculation of instalments under the three alternative methods, only the minimum instalments required.

The amount of the instalments could be based on the net tax owing for 2015 or 2016. In addition, the first two instalments could be based on the net tax owing for 2014, with the last two instalments based on the net tax owing for 2015, less the amounts paid in the first two instalments.

However, since net tax owing for 2015 is nil, the best solution for Mr. Gore is to use that year. This means that, even though Mr. Gore meets the requirements for making instalment payments, the minimum amount of the required instalments would be nil.

Due Dates

If Mr. Gore did have to pay instalments, the due dates would have been March 15, June 15, September 15 and December 15.

SSS Solution Two - 3

Case A

1. The individual's net tax owing for the relevant three years is as follows:

```
2014 $6,300 ($93,000 - $86,700)
```

2015 Nil (Withholdings Exceed Tax Payable)

2016 \$3,300 (\$82,500 - \$79,200)

As the net tax owing exceeds \$3,000 in the current year and one of the two preceding years, instalments are required.

- 2. The three alternatives would be:
 - Quarterly instalments of \$825 (\$3,300 \div 4) based on the current year estimate.
 - Quarterly instalments of Nil based on the first preceding year.
 - Two quarterly instalments of \$1,575 ($$6,300 \div 4$) based on the second preceding year. No further instalments will be required.
- 3. The best alternative would be quarterly instalments of nil, based on the first preceding year. There was no net tax owing for that year.

Case B

1. The individual's net tax owing for the relevant three years is as follows:

```
2014 $1,500 ($93,000 - $91,500)
```

2015 \$9,300 (\$108,000 - \$98,700)

2016 \$4,200 (\$82,500 - \$78,300)

As the net tax owing exceeds \$3,000 in the current year and one of the two preceding years, instalments are required.

- 2. The three alternatives would be:
 - Quarterly instalments of \$1,050 (\$4,200 \div 4) based on the current year estimate.
 - Quarterly instalments of \$2,325 (\$9,300 \div 4) based on the first preceding year.
 - Two quarterly instalments of \$375 (\$1,500 \div 4) based on the second preceding year, followed by two instalments of \$4,275 {[\$9,300 (2)(\$375)] \div 2}.
- 3. The best alternative would be quarterly instalments of \$1,050, for a total of \$4,200. This is much lower than the total of \$9,300 required under the other two alternatives.

The instalments are due on March 15, June, 15, September 15, and December 15.

Case C

- 1. As the corporation's tax payable for both the current and the preceding year exceeds \$3,000, instalments are required. As the corporation is a small CCPC, quarterly instalments can be used.
- 2. The three acceptable alternatives would be as follows:
 - Quarterly instalments of \$20,625 ($\$82,500 \div 4$) based on the current year estimate.
 - Quarterly instalments of \$27,000 ($$108,000 \div 4$) based on the first preceding year.
 - One quarterly instalment of \$23,250 (\$93,000 \div 4) based on the second preceding year, followed by three instalments of \$28,250 [(\$108,000 \$23,250) \div 3], a total of \$108,000.
- 3. The best alternative would be quarterly instalments of \$20,625 based on the current year Tax Payable estimate. The total would be \$82,500, significantly less than the \$108,000 total under the other two methods.

The instalments are due on March 31, June 30, September 30, and December 31.

Case D

- 1. As the corporation's tax payable for both the current and the preceding year exceeds \$3,000, instalments are required. As the corporation is not a small CCPC, monthly instalments are required.
- 2. The three acceptable alternatives would be as follows:
 - Monthly instalments of \$6,875 (\$82,500 \div 12 based on the current year estimate.
 - Monthly instalments of \$9,000 ($$108,000 \div 12$) based on the first preceding year.
 - Two monthly instalment of \$6,508.33 (\$78,100 \div 12) based on the second preceding year, followed by 10 monthly instalments of \$9,498.33 {[\$108,000 (2)(\$6,508.33) \div 10]}, a total of \$108,000.
- 3. The best alternative would be monthly instalments of \$6,875, based on the current year Tax Payable estimate. The total would be \$82,500, significantly less than the \$108,000 total under the other two methods.

The instalments would be due on the last day of each month, beginning in January.

SSS Solution Two - 4

Part A

Under ITA 157(1), the Sloan Company would have three alternatives with respect to the calculation of its instalment payments. The alternatives and the relevant calculations are as follows:

Current Year Base The instalment payments could be 1/12th of the estimated taxes payable for the current year. In this case the resulting instalments would be \$12,000 per month (\$144,000 \div 12).

Preceding Year Base The instalment payments could be 1/12th of the taxes payable in the immediately preceding taxation year. The resulting instalments would be 12,750 ($153,000 \div 12$).

Preceding And Second Preceding Years The third alternative would be to base the first two instalments on 1/12th of the taxes payable in the second preceding year and the remaining 10 instalments on 1/10th of the taxes payable in the preceding year less the total amount paid in the first two instalments.

In this case, the first two instalments would be \$14,000 ($$168,000 \div 12$) and the remaining 10 instalments would be \$12,500 [(\$153,000 - \$28,000) $\div 10$]. The total instalments under this approach would be \$153,000.

As the Company has been experiencing a decline in its taxes payable over this three year period, the payments based on the current year's estimated taxes payable would be the most favorable in terms of minimizing cash outflows.

Part B

If the Company failed to make instalment payments towards the 2016 taxes payable, it would be liable for interest from the date each instalment should have been paid to the balance due date, December 31, 2016.

Assuming the actual 2016 taxes payable are \$144,000, it would be the least of the amounts described in ITA 157(1), and interest would be calculated based on this instalment alternative. The rate charged would be the one prescribed in ITR 4301 for amounts owed to the Minister, the regular rate plus 4 percentage points.

There is a penalty on large amounts of late or deficient instalments. This penalty is specified in ITA 163.1 and is equal to 50 percent of the amount by which the interest owing on the late or deficient instalments exceeds the greater of \$1,000 and 25 percent of the interest that would be owing if no instalments were made. While detailed calculations are not required, we would note that this penalty would be applicable in this case.

Interest on the entire balance of \$144,000 of taxes payable would be charged beginning on the balance due date, December 31, 2016. The rate charged would be the one prescribed in ITR 4301 for amounts owed to the Minister, the regular rate plus 4 percentage points.

There is also a penalty for late filing. If no return is filed by the filing date, the penalty amounts to 5 percent of the tax that was unpaid at the filing date, plus 1 percent per complete month of the unpaid tax for a maximum period of 12 months. This penalty is in addition to any interest charged due to late payment of instalments or balance due. In addition, interest would also be charged on any penalties until such time as the return is filed or the instalments (balance due) paid.

The late file penalty could be doubled to 10 percent, plus 2 percent per month for a maximum of 20 months for a second offence within a three year period.

SSS Solution Two - 5

Part A

Accountant X is not liable for participating in an understatement of Client A's taxes payable because Accountant X did not know the expense receipt was personal in nature, and would not be reasonably expected to know, but for circumstances amounting to culpable conduct, that this was the case. This is because X relied in good faith on the information provided by A.

Part B

Based on these facts, Accountant X would be liable for a third party penalty. However, if Accountant X had determined that there was a reasonable basis upon which the Tax Court decision could be overturned by a higher court, the penalty would not apply.

Part C

Based on these facts, if X were to prepare and EFILE Z's return without obtaining the charitable donation receipt, X would be liable for a third party penalty. Given that the size of the donation is so disproportionate to Z's apparent income as to defy credibility, to EFILE the return without verifying the amount of the receipt would show an indifference as to whether the *Act* is complied with or would show a wilful, reckless, or wanton disregard of the law.

Practice Exam

Chapter 2 (Procedures And Administration)

Instructions To Students

Create An Examination Environment

Your text, the accompanying Study Guide and the Companion Website provide you with a large number of Exercises, Self Study Problems and Supplementary Self Study Problems for which solutions are provided. These problems are designed to assist you with understanding the content of each Chapter. In contrast, the goal of this Practice Examination is to allow you to evaluate your ability to write the examinations in your tax course.

To get the maximum benefit from this Practice Examination, you should write it under examination conditions. It is designed as a 90 minute examination and should be written within that time constraint. You should choose a location where you will not be distracted and set aside 90 minutes of time during which you will not be interrupted.

Materials To Be Used During the Examination

The materials that you use while writing this Practice Examination should be consistent with the materials that will be available during the examinations that you will be writing in your tax course. These vary from course to course depending on the instructor and can include the following possibilities:

- you may be provided with the list of "Rates and Other Data" that is found in the front
 of your Canadian Tax Principles textbook and on the Companion Website,
- you may be allowed to bring into the examination room:
 - a copy of the Income Tax Act, or
 - · a "cheat sheet" with various notes, or
 - your Canadian Tax Principles textbook.

You should determine exactly what materials are allowed in your situation, either from your course outline or from your instructor. You should then write this Practice Examination using only the materials permitted for your examination.

Types Of Questions

Different instructors use alternative types of questions on their examinations. This examination includes essay questions, true or false questions, and multiple choice questions. However, the majority of the marks on this examination are allocated to problems that are similar to the Exercises, Self Study Problems and Supplementary Self Study Problems that are available through your Canadian Tax Principles text.

This content may not be consistent with the types of questions used by the instructor in the course you are taking (e.g., an instructor might choose to have an examination that contains only multiple choice questions, or only one comprehensive question). You should take this into consideration when you are evaluating your results on this examination.

How To Use The Marking Guides

For each question on this Practice Examination, we have provided information on how we would allocate the total marks. In some cases, this allocation is very straightforward. For

Practice Exam - Chapter 2 (Procedures And Administration) Page 7

example, if a 12 mark question consists of 6 multiple choice questions, 2 marks will be allocated to each correct answer.

However, in other situations the allocation process is more complex. Consider, for example, an employment income calculation that has 11 separate components (i.e., salary, RPP contributions and so forth). If 15 grading marks were assigned to this problem, the marking guide could assign 1.36 marks (15 marks divided by 11 components) to each line or, alternatively, award more than one mark to some components. Both of these approaches can be awkward.

To resolve this problem, the marking guides that we provide in these more complex situations will be based on "grading points". In the preceding example, 11 grading points would be assigned to this question — one for each component in the calculation. These "grading points" would then be converted into the relevant mark. Continuing the example, if you had 8 of 11 components in the calculation correct, this result would be converted to a mark as follows:

$$[(8 \div 11)(15\%)] = 10.9\%$$

In the solution that we have provided for this Practice Examination, these grading points have been identified with highlighting the appropriate number or word(s).

Practice Examination

Examination Content

The content of this examination, along with the marks and times for each question, are found in the following table.

| Question | Type Of Question Or Subject | Marks | Time In Minutes |
|----------|--|-------|--------------------|
| 1 | Essay Questions | 20 | 18.0 |
| 2 - 7 | True Or False | 9 | 8.1 |
| 8 - 14 | Multiple Choice | 21 | 18.9 |
| 15 | Instalments (Individual And Corporate) | 50 | 45.0 |
| Total | | 100 | 90.0 |

Question 1 (20 Marks)

Provide answers to each of the following questions.

- A. Under what circumstances must an individual file an income tax return? If an individual is required to file an income tax return, by what date must it be filed?
- B. Jane Dallas filed her 2015 tax return on the April 30, 2016 due date. She received her Notice of Assessment on July 15, 2016. The Notice did not indicate any problems with her return. On January 13, 2017, she receives a Notice of Reassessment, indicating that deductions of \$15,000 were being disallowed and that she owed an additional \$5,900 in taxes. The reassessment was dated January 10, 2017. Jane does not agree with the reassessment and has asked your advice on how to deal with the situation. Outline the procedures that can be taken by Jane to appeal this assessment.

Questions 2 Through 7 (9 Marks)

2. An individual is required to make deductible spouse support payments on an annual basis. This individual can request that his employer reduce the amount withheld for income taxes.

True or False?

3. An individual, whose only income is from an unincorporated business, dies on December 29, 2016. This individual's 2016 tax return must be filed by June 15, 2017.

True or False?

4. An individual whose filing date is April 30, does not file his tax return until June 27. He has not previously missed a filing date. His penalty for late filing would be equal to 6 percent of the tax owing on the filing date.

True or False?

5. Without regard to the date on which their tax return must be filed, all corporations must pay any balance owing within three months of their year end.

True or False?

Page 9

6. For individuals, trusts, and Canadian controlled private corporations, reassessment can occur for up to three years from the date of the mailing of the original assessment.

True or False?

7. The rate used to charge interest on insufficient instalments for individuals is 4 percent higher than the rate used to calculate interest paid to individuals on refunds.

True or False?

Questions 8 Through 14 (21 Marks)

- 8. Mr. Levin dies on December 5, 2016. While he was an employee of a publicly traded Canadian company, he owned an unincorporated business which was managed by his common-law partner. What is the latest date for filing his 2016 income tax return?
 - A. April 30, 2017.
 - B. June 5, 2017.
 - C. June 15, 2017.
 - D. June 30, 2017.
- 9. With respect to the filing of an individual income tax return, which of the following statements is **NOT** correct?
 - A. An individual is required to file an income tax return if their only source of income is business income, even if no tax is payable.
 - B. An individual is required to file a tax return if he has an outstanding balance under the home buyers plan.
 - C. If an individual has disposed of a capital property during the year, they are required to file an income tax return, even if no tax is payable.
 - D. An individual is required to file an income tax return if they owe taxes for the year.
- 10. Joan Bass, an individual whose only income resulted from pensions, did not pay her net tax owing for 2016 until she actually filed her return on September 10, 2017. Her net tax owing on her balance-due day was \$5,600. This is the first time she has late filed her return. How much of a late filing penalty will Joan incur?
 - A. Nil.
 - B. \$280.
 - C. \$504.
 - D. \$560.
- 11. Cheung Trading Inc., a CCPC, has a year end of September 30. For its 2016 taxation year, its income tax return is due on:
 - A. November 30, 2016.
 - B. December 31, 2016.
 - C. April 30, 2017.
 - D. March 31, 2017.
 - E. None of the above.
- 12. Brandon Ltd. is a Canadian public corporation with an August 31 year end. For the 2016 taxation year, the Company's taxes must be paid by:
 - A. October 31, 2016.
 - B. February 28, 2017.
 - C. December 31, 2016.
 - D. November 30, 2016.

Page 10

- 13. Martin Houde is retired and recently divorced. He filed his 2016 tax return on February 3, 2017. He received a portion of the tax refund claimed and an Notice of Assessment, dated May 12, 2017, which set out the difference between the amount claimed and the amount of the refund. As Martin disagrees with the Notice of Assessment, he wishes to file a notice of objection. By which of the following dates must he file his notice of objection?
 - A. February 3, 2018.
 - B. May 12, 2018.
 - C. April 30, 2018.
 - D. August 10, 2017.
 - E. June 15, 2018.
- 14. Of the following statements related to appeals, which one is **NOT** correct?
 - A. If an appeal to the Tax Court Of Canada is not successful, the taxpayer has the right to appeal to the Federal Court Of Appeal.
 - B. Under the informal procedure, a taxpayer can represent himself in the Tax Court Of Canada.
 - C. The Minister is responsible for the taxpayer's costs if the Minister appeals in a case where the amount of Tax Payable is less than \$25,000.
 - D. Under the informal procedure, the taxpayer cannot be required to pay court costs in the Tax Court Of Canada.

Question 15 (50 Marks)

For the three years ending December 31, 2016, the taxpayer's combined federal and provincial taxes payable were as follows:

| Year Ending December 31 | Taxes Payable |
|-------------------------|---------------|
| 2014 | \$56,742 |
| 2015 | 22,785 |
| 2016 (Estimated) | 64,457 |

- **Case One** The taxpayer is an individual whose employer withholds combined federal and provincial taxes of \$51,060 in 2014, \$16,165 in 2015, and \$60,472 in 2016.
- **Case Two** The taxpayer is an individual whose employer withholds combined federal and provincial taxes of \$53,426 in 2014, \$23,486 in 2015, and \$59,426 in 2016.
- **Case Three** The taxpayer is an individual whose employer withholds combined federal and provincial taxes of \$57,101 in 2014, \$19,483 in 2015, and \$58,048 in 2016.
- **Case Four** The taxpayer is a corporation with a December 31 year end. It does not qualify as a small CCPC.
- Case Five The taxpayer is a small CCPC with a taxation year that ends on December 31. Assume that its combined federal and provincial taxes payable for the year ending December 31, 2015 were \$71,560, instead of the \$22,785 given in the problem.

Required: For each of the preceding independent Cases, provide the following information:

- 1. Indicate whether instalments are required during 2016. Explain your conclusion.
- 2. Calculate the amount of instalments that would be required under each of the acceptable methods available.
- 3. Indicate which of the available methods would best serve to minimize instalment payments during 2016 and indicate the date on which they are due.

END OF EXAMINATION

Practice Exam Solution

Chapter 2 (Procedures And Administration)

Examination Summary

The marks you have received on each question can be added in the final column.

| Question | Type Of Question Or Subject | Total Marks | Your Mark |
|----------|-----------------------------|----------------|--------------|
| 1 | Essay Questions | 20 | |
| 2 - 7 | True Or False | 9 | |
| 8 - 14 | Multiple Choice | 21 | |
| 15 | Instalments | 50 | |
| Total | | 100 | |

Solution 1 (20 Marks)

Part A

As listed in the text, an individual must file a tax return if, in the year, the individual:

- has Tax Payable;
- is requested by the CRA to file a tax return;
- has disposed of a capital property,
- has realized a taxable capital gain;
- and his spouse or common-law partner have elected to split pension income;
- has to contribute to the Canada Pension Plan; or
- has to pay Employment Insurance premiums.

For living individuals, the normal filing date is April 30th of the following calendar year.

However, if the individual or his spouse or common-law partner have business income, the date is extended to June 15th of the following calendar year.

For individuals who die prior to their normal filing date, the required date is the later of:

- the normal filing date and
- six months after the date of death.

NOTE There are other situations that could be listed that would require a return to be filed.

Points to a maxiumum of

Page 6

Part B

The procedures can be outlined as follows:

- The first step would be to contact the CRA to discuss the changes contained in the reassessment.
- If informal discussions do not resolve the issue, the next step would be a notice of objection. This must be filed the later of:
 - one year after the due date for the return (April 30, 2017) or
 - 90 days after the January 10th date of the Notice of Reassessment. This would be April 10, 2017).
- If there is an adverse decision on the notice of objection, Jane can appeal to the Tax Court Of Canada. This has to be done within 90 days of receiving the decision on the notice of objection. She can use the informal procedure or the general procedure.
- Provided she has used the general procedure, a further appeal can be made to the Federal Court Of Appeal. This must be done within 30 days of receiving the Tax Court Of Canada decision.

Your Mark = $[(# of grading points \div 22)(20\%)] = ___\%$

Solutions 2 Through 7 (9 Marks)

- 2. True. As the payments are documented and recurring, amounts withheld by the employer can be reduced.
- 3. False. This individual has until 6 months after the date of death which would be June 29, 2017.
- 4. True. The penalty would be 5 percent, plus 1 percent for the month of May. Only complete months count in determining this penalty.
- 5. False. Only Canadian controlled private corporations that claim the small business deduction have 3 months. Other corporations only have 2 months.
- 6. True.
- 7. False. The rate is 2 percent higher.

1 grading point for each correct answer. Total 6
Your Mark = [(# of grading points ÷ 6)(9%)] = ____%

Solutions 8 Through 14 (21 Marks)

- 8. C. June 15, 2017.
- 9. A. An individual is required to file an income tax return if their only source of income is business income, even if no tax is payable.
- 10. C. \$504 [(\$5,600)(5% + 4%)].
- 11. D. The return would be due on March 31, 2017, six months after the taxation year end.

Page 7

- 12. A. October 31, 2016, two months after the year end.
- 13. C. The notice of objection must be filed the later of one year after the due day for the return (April 30, 2017), and 90 days after the date of the Notice of Assessment (August 10, 2017).
- 14. A. If the informal procedure has been used in the Tax Court Of Canada, no further appeal is allowed.

1 grading point for each correct answer. Total 7

Your Mark = [(# of grading points ÷ 7)(21%)] = %

Solution 15 (50 Marks)

Case One

1. The net tax owing for the years 2014 through 2016 would be calculated as follows:

```
2014 $5,682 ($56,742 - $51,060)

2015 $6,620 ($22,785 - $16,165)

2016 $3,985 ($64,457 - $60,472)
```

As the net tax owing for the current year and one of the two preceding years exceeds \$3,000, instalment payments are required.

- 2. The three acceptable alternatives would be as follows:
 - Quarterly instalments of \$996.25 ($\frac{3,985}{4}$) based on the current year estimate.
 - Quarterly instalments of \$1,655.00 ($\frac{6,620}{\cdot}$ + 4) based on the first preceding year.
 - Two quarterly instalments of \$1,420.50 ($\$5,682 \div 4$), followed by two quarterly instalments of \$1,889.50 {[\$6,620 (2)(\$1,420.50)] \div 2]}, for a total of \$6,620.
- 3. The best alternative would be quarterly instalments of \$996.25 based on the current year estimate.

The instalments would be due on March 15, June 15, September 15, and December 15, 2016.

Case Two

1. The net tax owing for the years 2014 through 2016 would be calculated as follows:

```
2014 $3,316 ($56,742 - $53,426)
2015 Nil ($22,785 - $23,486)
2016 $5,031 ($64,457 - $59,426)
```

As the net tax owing for the current year and one of the two preceding years exceeds \$3,000, instalment payments are required.

31

Page 8

- 2. The three acceptable alternatives would be as follows:
 - Quarterly instalments of \$1,257.75 (\$5,031 ÷ 4), based on the current year estimate.
 - Quarterly instalments of Nil.
 - Two quarterly instalments of \$829.00 (\$3,316 ÷ 4) based on the second preceding year. No further instalments would be required as the net tax owing in the preceding year is nil.
- 3. As the net tax owing for 2015 was nil, using this year as the instalment base would be the best alternative.

The instalments would be due on March 15, June 15, September 15, and December 15, 2016, if instalments were paid.

Case Three

1. The net tax owing for the years 2014 through 2016 would be calculated as follows:

```
2014 Nil ($56,742 - $57,101)

2015 $3,302 ($22,785 - $19,483)

2016 $6,409 ($64,457 - $58,048)
```

As the net tax owing for the current year and one of the two preceding years exceeds \$3,000, instalment payments are required.

2. The three acceptable alternatives would be as follows:

- Quarterly instalments of \$1,602.25 ($\frac{6,409}{4}$) based on the current year estimate.
- Quarterly instalments of \$825.50 (\$3,302 4) based on the first preceding year.
- As there was no net tax owing in 2014, the first two quarterly instalments would be nil, followed by two quarterly instalments of \$1,651 [(\$3,302 Nil) \div 2].
- 3. The best alternative would be the one used by the CRA in its quarterly Instalment Reminders as it provides some tax deferral. No instalments would be required on March 15 or June 15. The two instalments of \$1,651 would be required on September 15 and December 15, 2016.

Case Four

- 1. As the corporation's tax payable for both the current and the preceding year exceeds \$3,000, instalments are required.
- 2. The three acceptable alternatives would be as follows:
 - Monthly instalments of \$5,371.42 (\$64,457 ÷ 12) based on the current year estimate.
 - Monthly instalments of \$1,898.75 (\$22,785 ÷ 12) based on the first preceding year.
 - Two monthly instalments of \$4,728.50 ($\$56,742 \div 12$) based on the second preceding year, followed by 10 monthly instalments of \$1,332.80 {[(\$22,785 (2)(\$4,728.50)] \div 10}, a total of \$22,785.
- 3. The best alternative would be monthly instalments of \$1,898.75, a total of \$22,785.

The instalments would be due on the last day of each month, beginning in January, 2016.

15

29

Page 9

Case Five

- 1. As the corporation's tax payable for both the current and the preceding year exceeds \$3,000, instalments are required. As the corporation qualifies as a small CCPC, the instalments will be quarterly.
- 2. The three acceptable alternatives would be as follows:
 - Quarterly instalments of \$16,114.25 ($\frac{64,457}{2} \div \frac{4}{4}$) based on the current year estimate.
 - Quarterly instalments of \$17,890.00 (\$71,560 ÷ 4) based on the preceding year.
 - One quarterly instalment of \$14,185.50 ($\$56,742 \div 4$), followed by three quarterly instalments of \$19,124.83 [(\$71,560 \$14,185.50) \div 3], a total of \$71,560.
- 3. The best alternative would be four quarterly instalments of \$16,114.25, for a total of \$64,457.

The instalments are due on March 31, June 30, September 30, and December 31, 2016.

Summary Of Maximum Grading Points Available

Case 1 = 31 Case 2 = 26 (11 + 15) Case 3 = 29 Case 4 = 23 Case 5 = 23

Total = 132

Your Mark = [(# of grading points ÷ 132)(50%)] = ___%

CHAPTER TWO SOLUTIONS

Solution to Assignment Problem Two - 1

Need For Instalments

Instalments are required when an individual's "net tax owing" exceeds \$3,000 in the current year and in either of the two preceding years. In somewhat simplified terms, "net tax owing" is defined as the combined federal and provincial taxes payable, less amounts withheld under ITA 153. Mr. Boardman's net tax owing figures are as follows:

```
2014 = $750 ($62,350 - $61,600)

2015 = $16,020 ($29,760 - $13,740)

2016 = $4,980 ($52,370 - $47,390) Estimated
```

As Mr. Boardman's net tax owing in 2016 (the current year) and his net tax owing in 2015 (one of the two preceding years) is greater than \$3,000, he is required to make instalment payments.

Amounts

If Mr. Boardman bases the first two quarterly payments on the 2014 net tax owing, they would only be \$187.50 each (\$750 \div 4). However, the payments for the last two quarters would be \$7,822.50 each {[\$16,020 - (2)(\$187.50)] \div 2}, resulting in total instalment payments of \$16,020.

A preferable alternative would be to base the payments on the estimated net tax owing for 2016. These payments would be \$1,245 each ($$4,980 \div 4$), for a total of \$4,980.

Payment Dates

The quarterly payments would be due on March 15, June 15, September 15, and December 15 of 2016.

Part A

Under ITA 157(1), Ledux Inc. would have three alternatives with respect to the calculation of its instalment payments. The alternatives and the relevant calculations are as follows:

Current Year Base The instalment payments could be 1/12th of the estimated Tax Payable for the current year. In this case the resulting instalments would be \$16,945.42 per month ($$203,345 \div 12$).

Preceding Year Base The instalment payments could be 1/12th of the Tax Payable in the immediately preceding taxation year. The resulting instalments would be $$17,963.92 ($215,567 \div 12)$.

Preceding And Second Preceding Years The third alternative would be to base the first two instalments on 1/12th of the Tax Payable in the second preceding year and the remaining instalments on 1/10th of the Tax Payable in the preceding year, less the total amount paid in the first two instalments.

In this case, the first two instalments would be \$16,118.33 (\$193,420 \div 12) each, a total of \$32,236.66. The remaining 10 instalments would be \$18,333.03 [(\$215,567 - \$32,236.66) \div 10] each. The total instalments under this approach would be \$215,567.

While the third approach would provide the lowest payments for the first two instalments, the payments would total \$215,567. As this is larger than the \$203,345 total when the instalments are based on the current year's estimated Tax Payable, the use of the current year's Tax Payable approach would be the best alternative.

Part B

If the Company failed to make instalment payments towards the 2016 taxes payable, it would be liable for interest from the date each instalment should have been paid to the balance due date, March 31, 2016.

Assuming the actual 2016 taxes payable are \$203,345, it would be the least of the amounts described in ITA 157(1), and interest would be calculated based on the current year instalment alternative. The rate charged would be the one prescribed in ITR 4301 for amounts owed to the Minister, the regular base rate plus 4 percentage points.

There is a penalty on large amounts of late or deficient instalments. This penalty is specified in ITA 163.1 and is equal to 50 percent of the amount by which the interest owing on the late or deficient instalments exceeds the greater of \$1,000 and 25 percent of the interest that would be owing if no instalments were made. While detailed calculations are not required, we would note that this penalty would clearly be applicable in this case.

Interest on the entire balance of \$203,345 of taxes payable would be charged beginning on the balance due date, March 31, 2016, two months after the end of the 2016 taxation year. The rate charged would be the one prescribed in ITR 4301 for amounts owed to the Minister, the regular base rate plus 4 percentage points.

There is also a penalty for late filing. If no return is filed by the filing due date of July 31, 2016, the penalty amounts to 5 percent of the tax that was unpaid at the filing date, plus 1 percent per complete month of the unpaid tax for a maximum period of 12 months. This penalty is in addition to any interest charged due to late payment of instalments or balance due. In addition, interest would also be charged on any penalties until such time as the return is filed or the instalments (balance due) paid.

The late file penalty could be doubled to 10 percent, plus 2 percent per month for a maximum of 20 months for a second offence within a three year period.

Part A - Case 1

Barry's net tax owing in each of the three years is as follows:

```
2014 = $2,456 ($14,256 - $11,800)

2015 = $1,626 ($15,776 - $14,150)

2016 = $4,083 ($16,483 - $12,400) Estimated
```

While the net tax owning in the current year is expected to exceed \$3,000, it did not exceed \$3,000 in either of the two previous years. The payment of instalments is not required.

Part A - Case 2

Barry's net tax owing in each of the three years is as follows:

```
2014 = Nil ($14,256 - $14,920) Note that a negative number is not used here. 2015 = $4,376 ($15,776 - $11,400) 2016 = $3,257 ($16,483 - $13,226) Estimated
```

As his net tax owing is expected to exceed \$3,000 in 2016 and was more than \$3,000 in 2015, the payment of instalments is required.

Instalments under the three acceptable alternatives would be as follows:

Alternative 1 Using the estimated net tax owing for the current year would result in quarterly instalments of \$814.25 ($\$3,257 \div 4$), for a total amount of \$3,257.

Alternative 2 Using the net tax owing for the previous year would result in quarterly instalments of \$1,094 ($\$4,376 \div 4$), for a total amount of \$4,376.

Alternative 3 Using the net tax owing for the second previous year would result in the first two instalments being nil. The remaining two instalments would be \$2,188 ($$4,376 \div 2$), a total of \$4,376.

The best choice would be Alternative 1. While the first two instalments are lower under Alternative 3, the total for the year under Alternative 3 is \$1,119 (\$4,376 - \$3,257) higher.

Part A - Case 3

Barry's net tax owing in each of the three years is as follows:

```
2014 = $3,036 ($14,256 - $11,220)

2015 = $2,501 ($15,776 - $13,275)

2016 = $3,610 ($16,483 - $12,873) Estimated
```

As his net tax owing is expected to exceed \$3,000 in 2016 and was more than \$3,000 in 2014, the payment of instalments is required.

Instalments under the three acceptable alternatives would be as follows:

Alternative 1 Using the estimated net tax owing for the current year would result in quarterly instalments of \$902.50 ($$3,610 \div 4$), for a total amount of \$3,610.

Alternative 2 Using the net tax owing for the previous year would result in quarterly instalments of $$625.25 ($2,501 \div 4)$, for a total amount of \$2,501.

Alternative 3 Using the net tax owing for the second previous year would result in the first two instalments being \$759 (\$3,036 \div 4) each, a total of \$1,518. The remaining two instalments would be \$491.5 [(\$2,501 - \$1,518) \div 2], a total of \$983. When combined with the first two instalments, the total for the year would be \$2,501 (\$1,518 + \$983).

The best choice would be Alternative 2. While the total for the year under Alternative 3 is the same, the first two instalments are lower under Alternative 2, allowing for a small amount of tax deferral.

Part B

In Case Two and Case Three, the required instalments would be due on March 15, June 15, September 15, and December 15, 2016.

Case One

- 1. As the corporation's tax payable for both the current and the preceding year exceeds \$3,000, instalments are required. As the corporation is a small CCPC, instalments will be quarterly.
- 2. The three acceptable alternatives would be as follows:
 - Quarterly instalments of \$43,085 ($$172,340 \div 4$) based on the current year estimate.
 - Quarterly instalments of \$46,635 ($$186,540 \div 4$) based on the first preceding year.
 - One instalment of \$38,410 (\$153,640 \div 4) based on the second preceding year, followed by three instalments of \$49,376.67 [(\$186,540 \$38,410) \div 3], a total of \$186,540.
- 3. The best alternative in terms of minimum instalments would be four instalments of \$43,085, for total payments of \$172,340. The instalments are due on March 31, June 30, September 30, and December 31, 2016.

Case Two

- 1. As the corporation's tax payable for both the current and the preceding year exceeds \$3,000, instalments are required. As the corporation is a small CCPC, instalments will be quarterly.
- 2. The three acceptable alternatives would be as follows:
 - Quarterly instalments of \$43,085 ($$172,340 \div 4$) based on the current year estimate.
 - Quarterly instalments of \$40,855 ($$163,420 \div 4$) based on the first preceding year.
 - One instalment of \$38,410 (\$153,640 \div 4) based on the second preceding year, followed by three instalments of \$41,670 [(\$163,420 \$38,410) \div 3], a total of \$163,420.
- 3. The best alternative would be one payment of \$38,410, followed by three payments of \$41,670. While the total instalments are the same \$163,420 in both the second and third alternatives, the third alternative is preferable because the first payment is lower. This provides a small amount of tax deferral.

The instalments are due on March 31, June 30, September 30, and December 31, 2016.

Case Three

- 1. As the corporation's tax payable for both the current and the preceding year exceeds \$3,000, instalments are required. As the corporation is not a small CCPC, monthly instalments are required.
- 2. The three acceptable alternatives would be as follows:
 - Monthly instalments of \$14,361.67 ($$172,340 \div 12$) based on the current year estimate
 - Monthly instalments of \$15,545 (\$186,540 \div 12) based on the first preceding year.
 - Two monthly instalments of \$12,803.33 (\$153,640 \div 12) based on the second preceding year, followed by 10 monthly instalments of \$16,093.33 {[(\$186,540 (2)(\$12,803.33)] \div 10}, a total of \$186,540.03.
- 3. The best alternative in terms of minimum instalments would be 12 instalments of \$14,361.67, resulting in a total of \$172,340 of instalment payments.

The instalments would be due on the last day of each month, beginning in January, 2016.

Case Four

- 1. As the corporation's tax payable for both the current and the preceding year exceeds \$3,000, instalments are required. As the corporation is not a small CCPC, monthly instalments are required.
- 2. The three acceptable alternatives would be as follows:
 - Monthly instalments of \$14,361.67 ($$172,340 \div 12$) based on the current year estimate
 - Monthly instalments of \$13,618.33 ($$163,420 \div 12$) based on the first preceding year.
 - Two monthly instalments of \$12,803.33 (\$153,640 \div 12) based on the second preceding year, followed by 10 monthly instalments of \$13,781.33 {[\$163,420 (2)(\$12,803.33)] \div 10}, a total of \$163,420.
- 3. The best alternative would be two payments of \$12,803.33, followed by ten payments of \$13,781.33. While the total instalments are the same \$163,420 in both the second and third alternatives, the third alternative is preferable because the first two payments are lower. This provides a small amount of tax deferral.

The instalments would be due on the last day of each month, beginning in January, 2016.

Part A

For individuals, the taxation year is always the calendar year. Individuals without business income are required to file their tax returns no later than April 30 of the year following the relevant taxation year. For individuals with business income, and their spouse or common-law partner, the filing deadline is extended to June 15.

Part B

The general rules are the same for both deceased and living individuals. That is, the return must be filed no later than April 30 of the year following the year of death. If the deceased individual, or his spouse or common-law partner had business income, the due date is June 15 of the year following the year of death.

However, when death occurs between November 1 of a taxation year and the normal filing date for that year's return, representatives of the deceased can file the return on the later of the normal filing due date (April 30th or June 15th of the following year) and six months after the date of death.

Part C

As of 2016, both inter vivos and testamentary trusts must use the calendar year as their taxation year. As both types of trusts must file within 90 days of the end of their taxation year, the filing due date for a specific year's income tax returns will be March 31 (March 30 in leap years) of the following year.

Part D

Corporations can use a non-calendar fiscal year as their taxation year. The corporate T2 return must be filed within six months of the end of the taxation year.

The following additional information would be relevant in considering Mr. Simon's situation:

- A. Determination of the date of the Notice of Reassessment. A notice of objection must be filed prior to the later of:
 - 90 days from the date of the Notice of Reassessment; and
 - one year from the due date for the return under reassessment.

In this case, the later date is clearly 90 days after the date of the Notice of Reassessment.

- B. Determination of the date of the Notice of Assessment for the 2012 taxation year. A three year time limit applies from the date of the Notice of Assessment. As the Notice of Assessment for 2012 could have been sent in early April, 2013, this reassessment could be within the three year limit.
- C. Determination of whether Mr. Simon has signed a waiver of the three year time limit or if he is guilty of fraud or misrepresentation. If the reassessment is not within the three year time limit, Mr. Simon would not usually be subject to reassessment. However, if Mr. Simon has signed a waiver of the three year time limit, or if fraud or misrepresentation is involved, he becomes subject to reassessment, regardless of the time period involved.

If the preceding determinations indicate that the reassessment is valid and you decide to accept Mr. Simon as a client, the following steps should be taken:

- You should have Mr. Simon file a Consent Form, T1013, with the CRA which authorizes you to represent him in his affairs with the CRA and/or authorize you to access his file through the online Represent a Client service.
- A notice of objection should be filed before the expiration of the 90 day time limit.
- You should begin discussions of the matter with the relevant assessor at the CRA.

Note To Instructor These Cases have been based on examples found in IC 01-1.

Case A

In view of the business that the taxpayer is in, there was nothing in the income statement that would have made the accountant question the validity of the information provided to him. Therefore, he could rely on the good faith reliance exception and would not be subject to the preparer penalty.

Case B

The prospectus prepared by the company contains a false statement (overstated fair market value of the software) that could be used for tax purposes. The company knew or would reasonably be expected to know, but for culpable conduct, that the fair market value of the software was a false statement. Since the company is engaged in an excluded activity, it cannot rely on the good faith reliance exception with respect to the valuation. The CRA would consider assessing the company with third-party civil penalties in the amount of \$2,000,000 (i.e., the gross entitlements). The CRA would also consider assessing the appraiser with third-party civil penalties. The amount of the penalty would be his gross entitlements from the valuation activity, which is \$75,000.

Case C

Although the tax return contains one or more false statements, the tax return preparer would be entitled to the good faith defense since he relied, in good faith, on information (the financial statements that were not obviously unreasonable) provided by another professional on behalf of the client. Therefore, he would not be subject to the preparer penalty.

The third-party penalties may be applied to the other accountant if he knew or would be expected to know, but for circumstances amounting to culpable conduct, that the financial statements contained false statements.

Case D

The accountant would not be subject to the penalties for participating or acquiescing in the understatement of a tax liability. The facts were highly suspect until the accountant asked questions to clear up the doubt in his mind that the client was not presenting him with implausible information. The response addressed the concern and was not inconsistent with the knowledge he possessed.

Case E

Since the tax return preparer e-filed the taxpayer's return without obtaining the charitable donation receipt, the CRA would consider assessing the tax return preparer with the preparer penalty. Given that the size of the donation is so disproportionate to the taxpayer's apparent resources as to defy credibility, to proceed unquestioningly in this situation would show wilful blindness and thus an indifference as to whether the ITA is complied with.

Case F

The issue here is whether the accountant is expected to know that GST is not payable on wages, interest expense, and zero-rated purchases. It is clear that the accountant should have known that no GST could be claimed on these items. Given this, in filing a claim that includes a GST refund on the preceding items, the accountant made a false statement, either knowingly, or in circumstances amounting to culpable conduct. Consequently, the CRA would consider assessing the accountant with the third-party civil penalty, specifically, the preparer penalty.

Summary

2015 Tax Summary (Federal)

| Bu Total income | ady-Chap | ter 4 Problem | Buo Non-refundable tax credits | ag-Chapt | er 4 Problem | |
|---|-----------|---------------------------|---|------------|--------------|--|
| Employment * | 101 | 16,500 | Basic personal amount | 300 | 11,327 | |
| Old Age Security | 113 | 10,300 | Age amount | 301 | 7,033 | |
| CPP/QPP benefits | 114 | | Spouse / eligible dependant * | 303 | 3,647 | |
| Other pensions | 115 | | Family caregiver amount | 367 | 3,047 | |
| Split-pension amount | 116 | | | 306 | 11,309 | |
| Jniversal Child Care Benefit | 117 | | Infirm/caregiver * CPP/QPP/PPIP/EI * | 308 | 310 | |
| | 119 | | | 362 | 310 | |
| Employment Insurance Faxable dividends | 120 | | Volunteer firefighters' amount* Canada employment amount | 363 | 1,146 | |
| nterest | 121 | | | 364 | 1,140 | |
| | 122 | | Public transit passes amount | 370 | | |
| Limited partnership | 125 | | Children's arts amount Home buyers' amount * | 369 | | |
| Rental | 126 | | | 313 | | |
| Taxable capital gains | 127 | | Adoption expenses Pension income amount | 314 | | |
| ' ' | 128 | | | 316 | | |
| Support payments | 129 | | Disability amount | 318 | 7,899 | |
| RRSP | 130 | | Transfers * | 319 | 7,099 | |
| Other | 135 | | Interest on student loans | 323 | | |
| Self-employment * Norkers' compensation and | 133 | | Tuition / education | | 2.420 | |
| social assistance | 147 | | Medical expenses | 332 | 3,430 | |
| Total income | | 16,500 | ———— Subtotal | | 46,101 | |
| i otai ilicolli | | 10,000 | Credit at 15% | 338 | 6,915 | |
| | | | Donations and gifts | 349 | | |
| let income | | | Non-refundable tax credits | 350 | 6,915 | |
| RPP | 207 | | Total payable | | | |
| RRSP * | 208 | | Federal tax | 404 | 2,475 | |
| Split-Pension Deduction | 210 | | Non-refundable tax credits | 350 | 6,915 | |
| Jnion and professional dues | 212 | | Family tax cut | 423 | | |
| JCCB repayment | 213 | | Dividend tax credit | 425 | | |
| Child care expenses | 214 | | Min. tax carry-over/other * | 426 | | |
| Disability supports deduction | 215 | | Basic federal tax | 429 | | |
| Business investment loss | 217 | | Non resident surtax | | | |
| Moving expenses | 219 | | Foreign tax credits / other | 405 | | |
| Support payments | 220 | | Federal tax | _ | | |
| Carrying charges and interest | 221 | | Political/inv. tax credit/other * | 410 | | |
| CPP/QPP/PIPP * | 222 | | Labour-sponsored tax credit | 414 | | |
| Exploration and development | 224 | | Alternative minimum tax | 417 | | |
| Employment expenses | 229 | | WITB Prepayment (RC210) | 415 | | |
| Social benefits repayment | 235 | | Special Taxes | 418 | | |
| Other deductions * | 231 | | | | | |
| Net income | 236 | 16,500 | Net federal tax | | | |
| | | | CPP contributions payable | 421 | | |
| Taxable income | | | El self-employment | 430 | | |
| Canadian Forces personnel | 244 | | Social benefits repayment | 422 | | |
| Home relocation loan | 248 | | Provincial/territorial tax | 428 | | |
| Security options deductions | 249 | | Total gradite | 435 | | |
| Other payments deduction | 250 | | Total credits | 437 | 500 | |
| Losses of other years * | 251 | | Income tax deducted * | | 500 | |
| Capital gains deduction | 254 | | QC or YT abatement * | 440 448 | | |
| Northern residents | 255 | | CPP/EI overpayment * | 448 | 858 | |
| Additional deductions | 256 | | Medical expense supplement | | | |
| Taxable income | 260 | 16,500 | WITB (Schedule 6) | 453 | 1,947 | |
| | 1 | | Other credits * | 454 | | |
| 2016 Estimated | uddy.Chen | tor 4 Problem | GST/HST rebate | 457 | | |
| 2016 Estimated B GST/HST credit | uuuy-Cnap | ter 4 Problem 1,259 00 | Children's fitness amount | 459 | | |
| Provincial tax credit | | 404 00 | Instalments | 476 | 4,000 | |
| | | 404 00 | Provincial tax credits | 479 | 150 | |
| Child Tax Benefit | | 2,970 00 | Total credits | 482 | 7,455 | |
| RRSP contribution limit | | 7 M/UIUU | Balance owing (refund) | | | |

purposes in 2015, enter the date of:

entry

Month/Day

or

departure

Agence du revenu du Canada

T1 GENERAL 2015

Income Tax and Benefit Return

Complete all the sections that apply to you. For more information, see the guide.

| | | | | | | BC 7 | |
|---|---------------|-----------------------------|--|--------------------------|------------------|-------------|--|
| Identification | | | Information about you | | | | |
| First name and initial | | | Enter your social insu | rance number (SIN) | 527 00 | 00 061 | |
| Buddy-Chapter 4 Problem | | | | | Year | r/Month/Day | |
| Last name | | | Enter your date of birt | th: | 194 | 8-08-28 | |
| Musician | | | Your language of corr | resnondence: | English | Français | |
| Care of | | | Votre langue de corre | • | X | | |
| Mailing address: Apt No – Street N | o Street name | e | | eturn for a deceased | | | |
| 111 WWW Street PO Box | RR | | If this return is for a deceased Year/Month/Da | | | | |
| PO BOX | KK | | person , enter the dat | e of death: | | | |
| City | Prov./Terr. | Postal Code | Your marit | tal status on Decemi | ber 31, 201 | 15 | |
| Vancouver | BC | V4H 3W4 | (see the "Marital statu | | | | |
| <u> </u> | | VIIIOVVI | 1 X Married 2 | Living common-law | 3 W | /idowed | |
| Emai | l address | | | Separated | | ingle | |
| I understand that by providing an er | | I am registering for online | T Divolced 3 | | 0 🗆 0 | iligie | |
| mail. I have read and I accept the | terms and co | onditions on page 15 of | Inform | nation about your sp | ouse or | | |
| the guide. | | . • | common-law p | oartner (if you ticked b | box 1 or 2 a | above) | |
| Enter an email address: | | | Enter his or her SIN: | | 527 0 | 000 129 | |
| Information ab | out your res | idence | Enter his or her first n | ame: <u>Na</u> | ıtasha | | |
| | | | Enter his or her net in | come for 2015 | | | |
| Enter your province or territory of | | | to claim certain credit | s: | | 7,680.00 | |
| residence on December 31, 2015 : | British C | Columbia | | | | | |
| If your province or to witom, of we side | | | Enter the amount of U | JCCB included on line |) 117 | 7 000 00 | |
| If your province or territory of reside | • | 1 1 | of his or her return: | | | 7,680.00 | |
| in 2015, enter the date of your move | ð. | | Enter the amount of L | ICCB repayment inclu | uded | | |
| Is your home address the same as | your | | on line 213 of his or h | | , a o a | | |
| mailing address? | | <u>Y</u> es <u>N</u> o | | | | | |
| Enter the province or territory where | • | | Tick this box if he or s | she was self-employed | d in 2015: | 1 | |
| you currently reside if it is not the | | | Do not use this are | ea | | | |
| same as your mailing address above | e: | | | | | | |
| If you were self-employed in 2015, | | | | | | | |
| enter the province or territory of | | | | | | | |
| self-employment: | | | | | | | |
| If you became or ceased to be a re | sident of Ca | nada for income tax | | | | | |

| Do not | 172 | | 171 | | |
|---------------|-----|--|-----|--|--|
| use this area | 172 | | 171 | | |

Month/Day

| Residency information for tax administration agreements For more information, see Information Sheet T1-BC10(E), Residency information for tax administration agreem included in this package. | ents | |
|---|--------------|--------|
| Did you reside in the Nisga'a Lands on December 31, 2015? | Yes 🗌 1 | No X 2 |
| If yes, are you a citizen of the Nisga'a Nation? | Yes 1 | No 2 |
| | | |
| Elections Canada (see the Elections Canada page in the tax guide for details or visit www.elec | ctions.ca) | |
| A) Are you a Canadian citizen? | Yes X 1 | No 2 |
| Answer the following question only if you are a Canadian citizen. | | |
| B) As a Canadian citizen, do you authorize the Canada Revenue Agency to give your name, address, date of b | irth, | |
| and citizenship to Elections Canada to update the National Register of Electors? | Yes X 1 | No 🗌 2 |
| Your authorization is valid until you file your next return. Your information will only be used for | | |
| purposes permitted under the Canada Elections Act, which include sharing the information with | | |
| provincial/territorial election agencies, members of Parliament, and registered political parties, as well as candidates at election time. | | |
| | | |
| Please answer the following question | | |
| Did you own or hold specified foreign property where the total cost amount of all such property, at any time in 2015, was more than CAN\$100,000? | | |
| | Yes 1 No | X 2 |
| If yes , complete and attach Form T1135 to your return. | - | _ |
| If you had dealings with a non-resident trust or corporation in 2015, see the "Foreign income" section in the guid | de. | |
| | | |

The guide contains valuable information to help you complete your return.

When you come to a line on the return that applies to you, look up the line number in the guide for more information.

As a Canadian resident, you have to report your income from all sources both inside and outside Canada.

Total income

| Employment income (box 14 on all T4 slips) | _ |
|--|----------|
| Wage loss replacement contributions (see line 101 in the guide) 103 | 6,500 00 |
| See line 101 in the guide 103 | |
| Other employment income 104 Old Age Security pension (box 18 on the T4A(OAS) slip) 113 CPP or QPP benefits (box 20 on the T4A(P) slip) 114 Disability benefits included on line 114 (box 16 on the T4A(P) slip) 152 Other pensions and superannuation 115 Elected split-pension amount (attach Form T1032) 116 Universal Child Care Benefit (UCCB) 117 UCCB amount designated to a dependant [85] Employment Insurance and other benefits (box 14 on the T4E slip) 119 Taxable amount of dividends (eligible and other than eligible) from taxable Canadian corporations (attach Schedule 4) 120 Taxable amount of dividends other than eligible dividends, included on line 120, from taxable Canadian corporations 180 Interest and other investment income (attach Schedule 4) 121 Net partnership income: limited or non-active partners only 122 Registered disability savings plan income 125 Rental income Gross 160 Net 126 Taxable capital gains (attach Schedule 3) 127 Support payments received Total 156 Taxable amount 128 RRSP income (from all T4RSP slips) 129 | |
| Old Age Security pension (box 18 on the T4A(OAS) slip) | |
| CPP or QPP benefits (box 20 on the T4A(P) slip) Disability benefits included on line 114 (box 16 on the T4A(P) slip) Other pensions and superannuation Elected split-pension amount (attach Form T1032) Universal Child Care Benefit (UCCB) UCCB amount designated to a dependant Employment Insurance and other benefits (box 14 on the T4E slip) Taxable amount of dividends (eligible and other than eligible) from taxable Canadian corporations (attach Schedule 4) Taxable amount of dividends other than eligible dividends, included on line 120, from taxable Canadian corporations (attach Schedule 4) Net partnership income: limited or non-active partners only Registered disability savings plan income Rental income Gross 160 Net 126 Taxable capital gains (attach Schedule 3) Support payments received Total 156 Taxable amount 128 RRSP income (from all T4RSP slips) Other income Specify: 130 Self-employment income Business income Gross 162 Net 135 Professional income Gross 164 Net 137 Commission income Gross 168 Net 139 Farming income Gross 168 Net 139 Farming income Gross 168 Net 141 Fishing income Gross 200 Net 144 Social assistance payments Net federal supplements (box 21 on the T4A(OAS) slip) Add lines 144, 145, and 146 | |
| Disability benefits included on line 114 (box 16 on the T4A(P) slip) | |
| Chex 16 on the T4A(P) slip Cher pensions and superannuation 115 | |
| Other pensions and superannuation | |
| Elected split-pension amount (attach Form T1032) 116 Universal Child Care Benefit (UCCB) 117 UCCB amount designated to a dependant 185 Employment Insurance and other benefits (box 14 on the T4E slip) 119 Taxable amount of dividends (eligible and other than eligible) from taxable Canadian corporations (attach Schedule 4) 120 Taxable amount of dividends other than eligible dividends, included on line 120, from taxable Canadian corporations 180 Interest and other investment income (attach Schedule 4) 121 Net partnership income: limited or non-active partners only 122 Registered disability savings plan income 125 Rental income Gross 160 Net 126 Taxable capital gains (attach Schedule 3) 127 Support payments received Total 156 Taxable amount 128 RRSP income (from all T4RSP slips) 129 Other income Specify: 130 Self-employment income Business income Gross 162 Net 135 Professional income Gross 164 Net 137 Commission income Gross 166 Net 139 Farming income Gross 168 Net 131 Farming income Gross 168 Net 131 Farming income Gross 170 Net 141 Fishing income Gross 170 Net 143 Workers' compensation benefits (box 10 on the T5007 slip) 144 Social assistance payments Net federal supplements (box 21 on the T4A(OAS) slip) 146 Add lines 144, 145, and 146 | i |
| Universal Child Care Benefit (UCCB) UCCB amount designated to a dependant Employment Insurance and other benefits (box 14 on the T4E slip) Taxable amount of dividends (eligible and other than eligible) from taxable Canadian corporations (attach Schedule 4) Taxable amount of dividends other than eligible dividends, included on line 120, from taxable Canadian corporations Interest and other investment income (attach Schedule 4) Net partnership income: limited or non-active partners only Registered disability savings plan income Gross 160 Net 126 Taxable capital gains (attach Schedule 3) Support payments received Total 156 Taxable amount 128 RRSP income (from all T4RSP slips) Other income Specify: 130 Self-employment income Business income Gross 162 Net 135 Professional income Gross 164 Net 137 Commission income Gross 166 Net 139 Farming income Gross 168 Net 141 Fishing income Gross 170 Net 143 Workers' compensation benefits (box 10 on the T5007 slip) Add lines 144, 145, and 146 | |
| UCCB amount designated to a dependant Employment Insurance and other benefits (box 14 on the T4E slip) Taxable amount of dividends (eligible and other than eligible) from taxable Canadian corporations (attach Schedule 4) Taxable amount of dividends other than eligible dividends, included on line 120, from taxable Canadian corporations Interest and other investment income (attach Schedule 4) Net partnership income: limited or non-active partners only Registered disability savings plan income Gross 160 Net 126 Taxable capital gains (attach Schedule 3) Support payments received Total 156 Taxable amount 128 RRSP income (from all T4RSP slips) Other income Specify: 130 Self-employment income Business income Gross 162 Net 135 Professional income Gross 164 Net 137 Commission income Gross 166 Net 139 Farming income Gross 168 Net 141 Fishing income Gross 170 Net 143 Workers' compensation benefits (box 10 on the T5007 slip) Add lines 144, 145, and 146 | |
| Employment Insurance and other benefits (box 14 on the T4E slip) Taxable amount of dividends (eligible and other than eligible) from taxable Canadian corporations (attach Schedule 4) Taxable amount of dividends other than eligible dividends, included on line 120, from taxable Canadian corporations Interest and other investment income (attach Schedule 4) Net partnership income: limited or non-active partners only Registered disability savings plan income Gross 160 Net 126 Taxable capital gains (attach Schedule 3) Support payments received Total 156 Taxable amount 128 RRSP income (from all T4RSP slips) Other income Specify: Supingment income Business income Gross 162 Net 135 Professional income Gross 164 Net 137 Commission income Gross 166 Net 139 Farming income Gross 168 Net 141 Fishing income Gross 170 Net 144 Social assistance payments Net 6deral supplements (box 21 on the T4A(OAS) slip) Add lines 144, 145, and 146 | |
| Taxable amount of dividends (eligible and other than eligible) from taxable Canadian corporations (attach Schedule 4) Taxable amount of dividends other than eligible dividends, included on line 120, from taxable Canadian corporations Interest and other investment income (attach Schedule 4) Net partnership income: limited or non-active partners only Registered disability savings plan income Gross 160 Net 126 Taxable capital gains (attach Schedule 3) Support payments received Total 156 Taxable amount 128 RRSP income (from all T4RSP slips) Other income Specify: Supiness income Business income Gross 162 Net 135 Professional income Gross 164 Net 137 Commission income Gross 166 Net 139 Farming income Gross 168 Net 141 Fishing income Gross 170 Net 144 Social assistance payments Net 6deral supplements (box 21 on the T4A(OAS) slip) Add lines 144, 145, and 146 | |
| Corporations (attach Schedule 4) Taxable amount of dividends other than eligible dividends, included on line 120, from taxable Canadian corporations Interest and other investment income (attach Schedule 4) Net partnership income: limited or non-active partners only Registered disability savings plan income Rental income Gross 160 Net 126 Taxable capital gains (attach Schedule 3) Support payments received Total 156 Taxable amount 128 RRSP income (from all T4RSP slips) Other income Specify: 130 Self-employment income Business income Gross 162 Professional income Gross 164 Net 137 Commission income Gross 166 Net 139 Farming income Gross 168 Net 141 Fishing income Gross 170 Net 143 Workers' compensation benefits (box 10 on the T5007 slip) Net federal supplements (box 21 on the T4A(OAS) slip) Add lines 144, 145, and 146 | |
| Taxable amount of dividends other than eligible dividends, included on line 120, from taxable Canadian corporations Interest and other investment income (attach Schedule 4) Net partnership income: limited or non-active partners only Registered disability savings plan income 125 Rental income Gross 160 Net 126 Taxable capital gains (attach Schedule 3) Support payments received Total 156 Taxable amount 128 RRSP income (from all T4RSP slips) Other income Specify: 130 Self-employment income Business income Gross 162 Professional income Gross 164 Net 137 Commission income Gross 166 Net 139 Farming income Gross 168 Net 141 Fishing income Gross 170 Net 143 Workers' compensation benefits (box 10 on the T5007 slip) Net federal supplements (box 21 on the T4A(OAS) slip) Add lines 144, 145, and 146 | |
| Included on line 120, from taxable Canadian corporations Interest and other investment income (attach Schedule 4) Net partnership income: limited or non-active partners only Registered disability savings plan income 125 Rental income Gross 160 Net 126 Taxable capital gains (attach Schedule 3) Support payments received Total 156 Taxable amount 128 RRSP income (from all T4RSP slips) Other income Specify: 130 Self-employment income Business income Gross 162 Professional income Gross 164 Net 137 Commission income Gross 166 Net 139 Farming income Gross 168 Net 141 Fishing income Gross 170 Net 143 Workers' compensation benefits (box 10 on the T5007 slip) Net federal supplements (box 21 on the T4A(OAS) slip) Add lines 144, 145, and 146 | |
| Interest and other investment income (attach Schedule 4) Net partnership income: limited or non-active partners only Registered disability savings plan income Rental income Gross 160 Net 126 Taxable capital gains (attach Schedule 3) Support payments received Total 156 Taxable amount 128 RRSP income (from all T4RSP slips) Other income Specify: Self-employment income Business income Gross 162 Professional income Gross 164 Net 137 Commission income Gross 166 Net 139 Farming income Gross 168 Net 141 Fishing income Gross 170 Net 143 Workers' compensation benefits (box 10 on the T5007 slip) Social assistance payments Net federal supplements (box 21 on the T4A(OAS) slip) Add lines 144, 145, and 146 | |
| Net partnership income: limited or non-active partners only Registered disability savings plan income Rental income Gross Support payments received Total RRSP income (from all T4RSP slips) Other income Specify: Self-employment income Business income Gross Frofessional income Gross Farming income Gross Farming income Gross Farming income Gross Farming income Gross Gross Gross Farming income Gross Farming inco | |
| Registered disability savings plan income 125 Rental income Gross 160 Net 126 Taxable capital gains (attach Schedule 3) 127 Support payments received Total 156 Taxable amount 128 RRSP income (from all T4RSP slips) 129 Other income Specify: 130 Self-employment income Gross 162 Net 135 Professional income Gross 164 Net 137 Commission income Gross 166 Net 139 Farming income Gross 168 Net 141 Fishing income Gross 170 Net 143 Workers' compensation benefits (box 10 on the T5007 slip) 144 Social assistance payments 145 Net federal supplements (box 21 on the T4A(OAS) slip) 146 Add lines 144, 145, and 146 146 | |
| Rental income Gross 160 Net 126 Taxable capital gains (attach Schedule 3) 127 Support payments received Total 156 Taxable amount 128 RRSP income (from all T4RSP slips) 129 Other income Specify: 130 Self-employment income Gross 162 Net 135 Professional income Gross 164 Net 137 Commission income Gross 166 Net 139 Farming income Gross 168 Net 141 Fishing income Gross 170 Net 143 Workers' compensation benefits (box 10 on the T5007 slip) 144 Social assistance payments 145 Net federal supplements (box 21 on the T4A(OAS) slip) 146 Add lines 144, 145, and 146 146 | |
| Taxable capital gains (attach Schedule 3) 127 Support payments received Total 156 Taxable amount 128 RRSP income (from all T4RSP slips) 129 Other income Specify: 130 Self-employment income Gross 162 Net 135 Professional income Gross 164 Net 137 Commission income Gross 166 Net 139 Farming income Gross 168 Net 141 Fishing income Gross 170 Net 143 Workers' compensation benefits (box 10 on the T5007 slip) 144 Social assistance payments 145 Net federal supplements (box 21 on the T4A(OAS) slip) 146 Add lines 144, 145, and 146 146 | |
| Taxable capital gains (attach Schedule 3) 127 Support payments received Total 156 Taxable amount 128 RRSP income (from all T4RSP slips) 129 Other income Specify: 130 Self-employment income Gross 162 Net 135 Professional income Gross 164 Net 137 Commission income Gross 166 Net 139 Farming income Gross 168 Net 141 Fishing income Gross 170 Net 143 Workers' compensation benefits (box 10 on the T5007 slip) 144 Social assistance payments 145 Net federal supplements (box 21 on the T4A(OAS) slip) 146 Add lines 144, 145, and 146 146 | |
| Support payments received Total 156 Taxable amount 128 RRSP income (from all T4RSP slips) Other income Specify: 130 Self-employment income Business income Gross 162 Net 135 Professional income Gross 164 Net 137 Commission income Gross 166 Net 139 Farming income Gross 168 Net 141 Fishing income Gross 170 Net 143 Workers' compensation benefits (box 10 on the T5007 slip) Net federal supplements (box 21 on the T4A(OAS) slip) Add lines 144, 145, and 146 | |
| RRSP income (from all T4RSP slips) Other income Specify: 130 Self-employment income Business income Gross 162 Net 135 Professional income Gross 164 Net 137 Commission income Gross 166 Net 139 Farming income Gross 168 Net 141 Fishing income Gross 170 Net 143 Workers' compensation benefits (box 10 on the T5007 slip) 144 Social assistance payments 145 Net federal supplements (box 21 on the T4A(OAS) slip) 146 Add lines 144, 145, and 146 146 | |
| Other income Specify: 130 Self-employment income Business income Gross 162 Net 135 Professional income Gross 164 Net 137 Commission income Gross 166 Net 139 Farming income Gross 168 Net 141 Fishing income Gross 170 Net 143 Workers' compensation benefits (box 10 on the T5007 slip) 144 Social assistance payments 145 Net federal supplements (box 21 on the T4A(OAS) slip) 146 Add lines 144, 145, and 146 | |
| Self-employment income Business income Gross 162 Net 135 Professional income Gross 164 Net 137 Commission income Gross 166 Net 139 Farming income Gross 168 Net 141 Fishing income Gross 170 Net 143 Workers' compensation benefits (box 10 on the T5007 slip) 144 Social assistance payments 145 Net federal supplements (box 21 on the T4A(OAS) slip) 146 Add lines 144, 145, and 146 | |
| Business income Gross 162 Net 135 Professional income Gross 164 Net 137 Commission income Gross 166 Net 139 Farming income Gross 168 Net 141 Fishing income Gross 170 Net 143 Workers' compensation benefits (box 10 on the T5007 slip) 144 Social assistance payments 145 Net federal supplements (box 21 on the T4A(OAS) slip) 146 Add lines 144, 145, and 146 146 | |
| Professional income Gross 164 Net 137 Commission income Gross 166 Net 139 Farming income Gross 168 Net 141 Fishing income Gross 170 Net 143 Workers' compensation benefits (box 10 on the T5007 slip) 144 Social assistance payments 145 Net federal supplements (box 21 on the T4A(OAS) slip) 146 Add lines 144, 145, and 146 | |
| Commission income Gross 166 Net 139 Farming income Gross 168 Net 141 Fishing income Gross 170 Net 143 Workers' compensation benefits (box 10 on the T5007 slip) 144 Social assistance payments 145 Net federal supplements (box 21 on the T4A(OAS) slip) 146 Add lines 144, 145, and 146 | |
| Farming income Gross 168 Net 141 Fishing income Gross 170 Net 143 Workers' compensation benefits (box 10 on the T5007 slip) 144 Social assistance payments 145 Net federal supplements (box 21 on the T4A(OAS) slip) 146 Add lines 144, 145, and 146 | |
| Fishing income Gross 170 Net 143 Workers' compensation benefits (box 10 on the T5007 slip) 144 Social assistance payments 145 Net federal supplements (box 21 on the T4A(OAS) slip) 146 Add lines 144, 145, and 146 | |
| Workers' compensation benefits (box 10 on the T5007 slip) Social assistance payments Net federal supplements (box 21 on the T4A(OAS) slip) Add lines 144, 145, and 146 | |
| Social assistance payments Net federal supplements (box 21 on the T4A(OAS) slip) Add lines 144, 145, and 146 | |
| Net federal supplements (box 21 on the T4A(OAS) slip) Add lines 144, 145, and 146 | |
| Add lines 144, 145, and 146 | |
| Add lines 144, 145, and 146 | |
| | |
| | |
| Add lines 101, 104 to 143, and 147 This is your total income. 150 | 6,500 00 |

Attach your Schedule 1 (federal tax) and Form 428 (provincial or territorial tax) here. Attach only the other documents (schedules, information slips, forms, or receipts) requested in the guide to support any claim or deduction. Keep all other supporting documents.

Net income

| Enter your total income from line 150 | | 150 | 16,500 00 |
|--|--------------------------------|------------|-----------|
| Pension adjustment | | | |
| (box 52 on all T4 slips and box 034 on all T4A slips) | | | |
| | ا ا | | |
| Registered pension plan deduction (box 20 on all T4 slips and box 032 on all T4A slips) RRSP/pooled registered pension plan (PRPP) deduction | 207 | _ | |
| | 208 | | |
| PRPP employer contributions | 200 | - | |
| (amount from your PRPP contribution receipts) | | | |
| (difficult from your Fix F continuation receipts) | | | |
| Deduction for elected split-pension amount (attach Form T1032) | 210 | _ | |
| | | | |
| Annual union, professional, or like dues (box 44 on all T4 slips, and receipts) | 212 | _ | |
| Universal Child Care Benefit repayment (box 12 on all RC62 slips) | 213 | | |
| Child care expenses (attach Form T778) | 214 | - | |
| Disability supports deduction | 215 | _ | |
| Bloadsiny Supports doddsnori | | _ | |
| Business investment loss Gross 228 Allowable deduction | 217 | | |
| Moving expenses | 219 | _ | |
| | | _ | |
| Support payments made Total 230 Allowable deduction | 220 | _ | |
| Carrying charges and interest expenses (attach Schedule 4) | 221 | _ | |
| Deduction for CPP or QPP contributions on self-employment and other earnings | | | |
| (attach Schedule 8 or Form RC381, whichever applies) | 222 | - | |
| Exploration and development expenses (attach Form T1229) | 224 | _ | |
| Other employment expenses | 229 | - | |
| Clergy residence deduction | 231 | - | |
| Other deductions Specify: | 232 | | 1 |
| Add lines 207, 208, 210 to 224, 229, 231, and 232. | 233 | • | 10.500.00 |
| | e before adjustments | 234 | 16,500 00 |
| Social benefits repayment (if you reported income on line 113, 119, or 146, see line 235 in the g Use the federal worksheet to calculate your repayment. | uide) | 235 | |
| Line 234 minus line 235 (if negative, enter "0"). | | | |
| If you have a spouse or common-law partner, see Line 236 in the guide. | nis is your net income. | 236 | 16,500 00 |
| Taxable income | | | |
| Canadian Forces personnel and police deduction (box 43 on all T4 slips) | 244 | _ | |
| Employee home relocation loan deduction (box 37 on all T4 slips) | 248 | _ | |
| Security options deductions | 249 | _ | |
| Other payments deduction | | | |
| (if you reported income on line 147, see line 250 in the guide) | 250 | _ | |
| Limited partnership losses of other years | 251 | _ | |
| Non-capital losses of other years | 252 | _ | |
| Net capital losses of other years | 253 | _ | |
| Capital gains deduction | 254 | _ | |
| Northern residents deductions (attach Form T2222) | 255 | - | |
| Additional deductions Specify: | 256 | - | 1 |
| Add lines 244 to 256. | 257 | <u> </u> | |
| Line 226 minus line 257 (if negative enter "O") | vour tavable income | 260 | 16,500 00 |
| Line 236 minus line 257 (if negative, enter "0") This is | s your taxable income. | 400 | 10,500 00 |

Use your taxable income to calculate your federal tax on Schedule 1 and your provincial or territorial tax on Form 428.

Protected B when completed

T1-2015 Federal Tax Schedule 1

Complete this schedule and **attach** a copy to your return. For more information, see the related line in the guide.

Step 1 - Federal non-refundable tax credits

| Basic personal amount claim \$11,327 | 300 | 11,327 | 00 | 1 |
|--|-----|--------|----|-----------------|
| Age amount (if you were born in 1950 or earlier) (use federal worksheet) (maximum \$7,033) | 301 | 7,033 | 00 | 2 |
| Spouse or common-law partner amount (attach Schedule 5) | 303 | 3,647 | 00 | 3 |
| Amount for an eligible dependant (attach schedule 5) | 305 | , | | 4 |
| Family caregiver amount for children under 18 years of age Number of children born for whom you are claiming | | | | |
| the family caregiver amount 352 x \$ 2,093 = | 367 | | | 5 |
| Amount for infirm dependants age 18 or older (attach Schedule 5) | 306 | | | 6 |
| CPP or QPP contributions: | | | | |
| through employment from box 16 and box 17 of all T4 slips (attach Schedule 8 or Form RC381, whichever applies) | 308 | | | • 7 |
| on self-employment and other earnings (attach Schedule 8 or Form RC381, whichever applies) | 310 | | | • 8 |
| Employment Insurance premiums: | | ı | | |
| through employment from box 18 and box 55 of all T4 slips (maximum \$930.60) | | 310 | 20 | • 9 |
| on self-employment and other eligible earnings (attach Schedule 13) | 317 | | | • 10 |
| Volunteer firefighters' amount | 362 | | | 11 |
| Search and rescue volunteers' amount | 395 | | | 12 |
| Canada employment amount (If you reported employment income on line 101 or line 104, see line 363 in the guide.) (maximum \$1,146) | 363 | 1,146 | 00 | 13 |
| Public transit amount | 364 | | | 14 |
| Children's arts amount | 370 | | | 15 |
| Home buyers' amount | 369 | | | 16 |
| Adoption expenses | 313 | | | 17 |
| Pension income amount (use the federal worksheet) (maximum \$2,000) | 314 | | | 18 |
| Caregiver amount (attach Schedule 5) | 315 | 11,309 | 00 | 19 |
| Disability amount (for self) (Claim \$7,899, or if you were under age 18, use the federal worksheet) | 316 | | | 20 |
| Disability amount transferred from a dependant (use the federal worksheet) | 318 | 7,899 | 00 | 21 |
| Interest paid on your student loans | 319 | | | 22 |
| Your tuition, education, and textbook amounts (attach Schedule 11) | 323 | | | 23 |
| Tuition, education, and textbook amounts transferred from a child | 324 | | | 24 |
| Amounts transferred from your spouse or common-law partner (attach Schedule 2) | 326 | | | 25 |
| Medical expenses for self, spouse or common-law partner, and your | | | | |
| dependent children born in 1998 or later 330 2,800 00 26 | | | | |
| Enter \$2,208 or 3% of line 236, whichever is less . 495 00 27 | | | | |
| Line 26 minus line 27 (if negative, enter "0") 2,305 00 28 | | | | |
| Allowable amount of medical expenses for other dependants (do the calculation at line 331 in the guide) 331 1,125 00 29 | | | | |
| Add lines 28 and 29. 3,430 00 | 332 | 3,430 | 00 | 30 |
| Add lines 1 to 25, and line 30. | 335 | 46.101 | | 31 |
| Federal non-refundable tax credit rate | 333 | -, - | % | - |
| Multiply line 31 by line 32. | 338 | 6,915 | | |
| Donations and gifts (attach Schedule 9) | 349 | 0,810 | 10 | 34 |
| Add lines 33 and 34. | 373 | | | J- 1 |
| Enter this amount on line 47. Total federal non-refundable tax credits | 350 | 6,915 | 18 | 35 |

Step 2 - Federal tax on taxable income

| Enter your taxable income from line 260 of your ref | turn. | | | | | | 16,500 | 00 | 36 |
|---|---------------------------------------|---|----------------|---|----------|--------------------------|--------------------------------------|----|----|
| Complete the appropriate column depending on the amount on line 36. | Line 36 is \$44,701 or less | Line 36 is more than \$44,701 but not more than \$89,401 | | Line 36 is more than \$89,401 bu not more than \$138,586 | | Lin | e 36 is more tha \$138,586 | an | |
| Enter the amount from line 36. | 16,500 00 | | | | | | | | 37 |
| | | 44,701 00 | 0 | 89,401 | 00 | | 138,586 | 00 | 38 |
| Line 37 minus line 38 (cannot be negative) | 16,500 00 | | | | | | | | 39 |
| | x 15 % | x 22 ° | % | c 26 | % | Х | 29 | % | 40 |
| Multiply line 39 by line 40. | 2,475 00 | | | | | | | | 41 |
| | 0 00 | 6,705 00 | 0 | 16,539 | 00 | | 29,327 | 00 | 42 |
| Add lines 41 and 42. | 2,475 00 | | | | | | | | 43 |
| Step 3 - Net federal tax | | | | | | | | | |
| Enter the amount from line 43 | | | | 2,475 | 00 | 44 | | | |
| Federal tax on split income (from line 5 of Form T12 | 206) | | 424 | 2, 17 0 | | • 45 | | | |
| Add lines 44 and 45. | | | 404 | 2,475 | 00 | • | 2,475 | 00 | 46 |
| | | | | , -, | | | , - 1 | | |
| Enter your total federal non-refundable tax credits fr | om line 35 on the previous | page. | 350 | 6,915 | 18 | 47 | | | |
| Family tax cut (attach Schedule 1-A) | | | 423 | | | • 48 | | | |
| Federal dividend tax credit | | | 425 | | | • 49 | | | |
| Overseas employment tax credit (attach Form T626 | 6) | | 426 | | | 50 | | | |
| Minimum tax carryover (attach Form T691) | | | 427 | | | ● 51 | | | |
| Add lines 47 to 51. | | | | 6,915 | 18 | · | 6,915 | 18 | 52 |
| Line 46 minus line 52 (if negative, enter "0") | | | | Basic federal ta | ах | 429 | | | 53 |
| Federal foreign tax credit (attach Form T2209) | | | | | | 405 | | | 54 |
| Line 53 minus line 54 (if negative, enter "0") | | | | Federal ta | ах | 406 | 0 | 00 | 55 |
| Total federal political contributions (attach receipts) | 4 | 09 | 56 | | | | <u> </u> | | |
| | | • | | | | | | | |
| | | | 0) 440 | | | • 57 | | | |
| Federal political contribution tax credit | | (maximum \$65 | ON 4101 | | | - 51 | | | |
| (use the federal worksheet) | | (maximum \$65 | | | | • 58 | | | |
| (use the federal worksheet) Investment tax credit (attach Form T2038(IND)) | | (maximum \$65 | 412 | | <u> </u> | • 58 | | | |
| (use the federal worksheet) | 413 | (maximum \$65 | 412 | | | • 58 • 59 | | | |
| (use the federal worksheet) Investment tax credit (attach Form T2038(IND)) Labour-sponsored funds tax credit | 413 | | 412 | | | | ĺ | | 60 |
| (use the federal worksheet) Investment tax credit (attach Form T2038(IND)) Labour-sponsored funds tax credit Net cost | 413 | | 412 lit 414 | | | | | | 60 |
| (use the federal worksheet) Investment tax credit (attach Form T2038(IND)) Labour-sponsored funds tax credit Net cost [Add lines 57, 58 and 59. Federal logging tax credit Line 55 minus line 60 (if negative, enter "0") | | | 412 lit 414 | | | • 59 • | | | 60 |
| (use the federal worksheet) Investment tax credit (attach Form T2038(IND)) Labour-sponsored funds tax credit Net cost Add lines 57, 58 and 59. Federal logging tax credit Line 55 minus line 60 (if negative, enter "0") If you have an amount on line 45 above, see Form | Г1206 | Allowable cred | 412 lit 414 | | | • 59 • 417 | | | 61 |
| (use the federal worksheet) Investment tax credit (attach Form T2038(IND)) Labour-sponsored funds tax credit Net cost Add lines 57, 58 and 59. Federal logging tax credit Line 55 minus line 60 (if negative, enter "0") If you have an amount on line 45 above, see Form Working income tax benefit advance payments rece | Г1206 | Allowable cred | 412 lit 414 | | | • 59 • 417 415 | | | 61 |
| (use the federal worksheet) Investment tax credit (attach Form T2038(IND)) Labour-sponsored funds tax credit Net cost Add lines 57, 58 and 59. Federal logging tax credit Line 55 minus line 60 (if negative, enter "0") If you have an amount on line 45 above, see Form | Г1206 | Allowable cred | 412 lit 414 | | | • 59 • 417 | | | 61 |

Protected B when completed

T1-2015

Amounts for Spouse or Common-Law Partner and Dependants

Schedule 5

See the guide to find out if you can claim an amount on line 303, 305, 306, or 315 of Schedule 1. For each dependant claimed, provide the details requested below. Attach a copy of this schedule to your return.

| - Line 303 - Spouse or common-law partner amount | | | | | |
|---|---------------------|-----------------------------|------------------|-------------------|-----------------|
| Did your marital status change to other than married or comm | non-law in 2015? | | | | |
| If yes , tick this box 5522 and enter the date of the ch | ange. | Month/Day | | | |
| Base amount | | | | 11,3 | 327 00 1 |
| If you are entitled to the family caregiver amount, enter \$2,0 | 093 (see page 35 i | n the guide). | | 5109+ | 2 |
| Add lines 1 and 2. | | | | = 11,3 | 327 00 3 |
| Spouse's or common-law partner's net income from page 1 o | f your return | | | - 7,6 | 80 00 4 |
| Line 3 minus line 4 (if negative, enter "0"). | | | | | 47.00 |
| Enter this amount on line 303 of your Schedule 1. | | | | = 3,0 | 647 00 5 |
| Line 305 - Amount for an eligible dependant | | | | | |
| Did your marital status change to married or common-law in 2 | 2015? | | | | |
| | | Month/Day | • | | |
| If yes , tick this box 5529 and enter the date of the ch | ange. | | | | |
| Provide the requested information and complete the following | wing calculation | for this dependant. | | | <u></u> |
| First and last name: | Year of birth | Relationship to you | | ant physically or | 7 |
| | | N/A | | ly infirm? | |
| Address: | | | Yes X | No | |
| Base amount | | | | 11.3 | 327 00 1 |
| If you are entitled to the family caregiver amount , enter \$2,0 | 093 (see page 35 i | n the guide and read | | | |
| the note below). | | | | 5110+ | 2 |
| Add lines 1 and 2. | | | | = 11,3 | 327 00 3 |
| Dependant's net income (line 236 of his or her return) | | | | 5106- | 4 |
| Line 3 minus line 4 (if negative, enter "0"). | | | | | - |
| Enter this amount on line 305 of your Schedule 1. Note: if you are entitled to the family caregiver amount for | this dependant and | d ha or sha is a child unde | or . | <u> </u> | |
| 18 years of age, you must claim the family caregiver a | | | 51 | | |
| | | • | | | |
| - Line 306 – Amount for an infirm dependant aged 18 | | | | | |
| Provide the requested information and complete the follo | | | | | |
| First and last name: | Year of birth | Relationship to you | | | |
| | | N/A | | | |
| Address: | | | | | |
| Base amount | | | | | 1 |
| Infirm dependant's net income (line 236 of his or her return) | | | | <u>-</u> | 2 |
| Allowable amount for this dependant: line 1 minus line 2 (if ne | egative, enter "0") | (n | naximum \$6,700) | = | 3 |

Amounts for Spouse or Common-Law Partner and Dependants

| First and last name: | Eunice Musician | Year of birth | Relationship to you | Is this dependant physically or | |
|--|--|----------------------|---------------------------|---------------------------------|------|
| Address: | 111 WWW Street, Vancouver BC V4H3W4 | 1928 | Mother | mentally infirm? Yes 🔲 No 🗌 | |
| Base amount | | | | 20,34 | 300 |
| f you are entitled to the box 5112 below). | e family caregiver amount, enter \$2 | 2,093 (see page 35 | in the guide and complete | | 3 00 |
| Add lines 1 and 2. | | | | = 22,43 | 6 00 |
| Dependant's net incon | ne (line 236 of his or her return) | | | - 9,50 | 00 0 |
| | negative, enter "0"). If you are entitled it is \$6,701. If not, the maximum is \$ | | egiver amount on line 2, | = 6,70 | 1 00 |
| If you claimed this dep | endant on line 305 of Schedule 1, en | ter the amount you | claimed. | <u>-</u> | |
| Allowable amount for t | his dependant: line 5 minus line 6 (if | negative, enter "0") | | = 6,70 | 1 00 |
| First and last name: | Earl Musician | Year of birth | Relationship to you | Is this dependant physically or | |
| Address: | 111 WWW Street, Vancouver BC V4H3W4 | 1926 | Father | mentally infirm? Yes ☐ No 🏻 | |
| Base amount | | | | 20,34 | 3 00 |
| If you are entitled to th box 5112 below). | e family caregiver amount, enter \$2 | 2,093 (see page 35 | in the guide and complete | | |
| Add lines 1 and 2. | | | | = 20,34 | 3 00 |
| <u>'</u> | ne (line 236 of his or her return) | | | - 7,50 | 00 0 |
| | negative, enter "0")If you are entitled to the state of t | | giver amount on line 2, | = 4,60 | 8 00 |
| If you claimed this dep | endant on line 305 of Schedule 1, en | ter the amount you | claimed. | <u>-</u> | |
| Allowable amount for t | his dependant: line 5 minus line 6 (if | negative, enter "0") | | = 4,60 | 8 00 |
| Enter, on line 315 of y | our Schedule 1, the total amount you | are claiming for all | dependants. | | |
| | r of dependants for whom you entered | 1.00.000 11 0.0 | | 5112 | 1 |

T1-2015

Working Income Tax Benefit

Schedule 6

For more information, see line 453 in the guide. Complete this schedule and **attach** a copy to your return to claim the working income tax benefit (WITB) if you meet **all** of the following conditions in 2015:

- you were a resident of Canada throughout the year;
- · you earned income from employment or business; and
- at the end of the year, you were 19 years of age or older or you resided with your spouse or common-law partner or your child.

The WITB is calculated based on the working income (calculated in Part A below) and your adjusted family net income (calculated in Part B below). You can claim the **basic** WITB (Step 2) if the working income (amount on line 8 below) is more than \$4,750. If you are eligible for the WITB **disability supplement** (Step 3), your working income (amount on line 7 below) must be more than \$2,295. **Also**, if your adjusted family net income is less than the amount specified in the **chart on the next page**, you need to complete this form to find out if you are entitled to the WITB. If your adjusted family net income is more than the amount specified in the chart on the next page, you are not entitled to the WITB.

You cannot claim the WITB if in 2015:

- you were enrolled as a full-time student at a designated educational institution for more than 13 weeks in the year, unless you had an eligible dependant at
 the end of the year; or
- you were confined to a prison or similar institution for a period of at least 90 days during the year.

Notes: If you were married or living in a common-law relationship but did not have an eligible spouse or an eligible dependant, complete this schedule using the instructions as if you had neither an eligible spouse nor an eligible dependant.

If you are completing a final return for a deceased person who met the above conditions, you can claim the WITB for that person if the date of death was after June 30, 2015.

| Step 1 - Calculating your working income and adj | usted | family ne | t income | | | | | | | |
|---|-----------|-----------|--------------|-----------------|-------|-------|---------|-------------------------------------|------|----|
| Do you have an eligible dependant? | 381 | Yes X 1 | No 2 | | | | | | | |
| Do you have an eligible spouse? | 382 | Yes X 1 | No 2 | | | | | | | |
| Part A - Working income | | | | | | | | | | |
| Complete columns 1 and 2 if you had an eligible spouse on December 31, 2015. Otherwise, complete column 1 only. | | | | Column 1 You | | | | Column 2 Your eligible spouse | | |
| Employment income and other employment income reported on lin and line 104 of the return | e 101 | | | 16,500 | 00 | 3 | | | | 3 |
| Taxable part of scholarship income reported on line 130 | | | 383 | , | | 4 | 384 | | | 4 |
| Total self-employment income reported on lines 135, 137, 139, 147 of the return (excluding losses and income from a communal orga | | | | | | 5 | | | | 5 |
| Tax-exempt part of working income earned on a reserve or an allow received as an emergency volunteer | wance | | 385 | | | 6 | 386 | | | 6 |
| Add lines 3 to 6. Enter the amount even if the result is "0". | | | | 16,500 | 00 | 7 | 387 | | | 7 |
| Add the amounts from line 7 in columns 1 and 2. | | | Work | ing income | | 16, | 500 00 | 8 | | |
| Part B - Adjusted family net income | | | | | | | | | | |
| Net income amount from line 236 of the return | | | | 16,500 | 00 | 9 | | 7,680 | 00 | 9 |
| Tax-exempt part of all income earned or received on a reserve less | | | | | | _ | | | | • |
| deductions related to that income, or an allowance received as an volunteer | emerger | ncy | 388 | | | 10 | 389 | | | 10 |
| Total of universal child care benefit (UCCB) repayment | | | | | | | | | | |
| (line 213 of the return) and registered disability savings plan (RDSI income repayment (included on line 232 of the return) | رح) | | | | | 11 | | | | 11 |
| Add lines 9,10, and 11. | | | | 16,500 | 00 | 12 | _ | 7,680 | 00 | 12 |
| Total of UCCB (line 117 of the return) and RDSP income (line 125 | of the re | eturn) | | • | | 13 | _ | 7,680 | | _ |
| Line 12 minus line 13 (if negative, enter "0") | | , | | 16,500 | 00 | 14 | 390 | , | | 14 |
| Add the amounts from line 14 in columns 1 and 2. | | Adj | usted family | net income | | 16, | 500 00 | _ 15 | | - |
| Are you claiming the basic WITB? Are you claiming the WITB disability supplement | 391 | Yes X 1 | No 2 | If ye | s, co | omple | te Step | 2 on the next page | age. | |
| for yourself? | 392 | Yes 1 | No X 2 | If ye | s, co | mple | te Step | 3 on the next pa | age. | |
| Does your eligible spouse qualify for the disability amount for himself or herself? | 394 | Yes 1 | No X 2 | • | | | | complete steps Schedule 6. | s 1 | |

Step 2 - Calculating your basic WITB

If you had an eligible spouse, **only one of you** can claim the basic WITB. However, the individual who received the WITB advance payments for 2015 is the individual who **must** claim the basic WITB for the year. If you had an eligible dependant, **only one individual** can claim the basic WITB for that same eligible dependant.

| Amount from line 8 in Step 1 | 16,500 | <u>0 16</u> | |
|---|----------|-------------|--------------------|
| Base amount | 4,750 | 17 | |
| Line 16 minus line 17 (if negative, enter "0") | 11,750 | 18 | |
| Rate | 20.40 % | 19 | |
| Multiply line 18 by line 19. | 2,397 0 | 0 20 | |
| If you had neither an eligible spouse nor an eligible dependant, enter \$1,227. If you had an eligible spouse or an eligible dependant, enter \$1,947. | 1,947 0 | 0 21 | |
| Amount from line 20 or line 21, whichever is less | 1,947 | 0 • | 1,947 00 22 |
| Amount from line 15 in Step 1 | 16,500 | 0 23 | |
| Base amount: If you had neither an eligible spouse nor an eligible dependant, enter \$12,622. If you had an eligible spouse or an eligible dependant, enter \$17,013. | 17,013 0 | 0 24 | |
| Line 23 minus line 24 (if negative, enter "0") | | 25 | |
| Rate | 16.50 % | 26 | |
| Multiply line 25 by line 26. | | • | 27 |
| Line 22 minus line 27 (if negative, enter "0") | | | 1,947 00 28 |
| Enter the amount from line 28 on line 453 of your return unless you complete Step 3. | | | |

Step 3 - Calculating your WITB disability supplement

If you qualify for the disability amount for yourself, complete Step 3 to calculate your supplement. However, if you had an eligible spouse and both of you qualify for the disability amount, your spouse must complete steps 1 and 3 on a separate Schedule 6 to calculate his or her supplement and enter the amount on line 453 of his or her return.

| Enter the amount from line 7 in column 1 of Step 1. | | 29 | |
|--|-----------|----------|-------------|
| Base amount | 2,295 00 | 30 | |
| Line 29 minus line 30 (if negative, enter "0") | | 31 | |
| Rate | 21.00 % | 32 | |
| Multiply line 31 by line 32. | | 33 | |
| Amount from line 33 or \$565, whichever is less | | • | 34 |
| Amount from line 15 in Step 1 | | 35 | |
| Base amount: If you had neither an eligible spouse nor an eligible dependant, enter \$20,048. If you had an eligible spouse or an eligible dependant, enter \$28,795. | 28,795 00 | 36 | |
| Line 35 minus line 36 (if negative, enter "0") | | 37 | |
| Rate: If you had an eligible spouse and he or she also qualifies for the disability amount, enter 8.5%. Otherwise, enter 17%. | 17.00 % | 38 | |
| Multiply line 37 by line 38. | | _ | 39 |
| Line 34 minus line 39 (if negative, enter "0") | | | 40 |
| If you completed Step 2, enter the amount from line 28. Otherwise, enter "0". | | | 1,947 00 41 |
| Add lines 40 and 41. | | | |
| Enter this amount on line 453 of your return. | | | 1,947 00 42 |

| Adjusted family net income levels | You had neither an eligible spouse nor an eligible dependant | You had an eligible spouse or an eligible dependant |
|--|--|--|
| Basic WITB Adjusted family net income (line 15 in Step 1) | less than \$20,059 | less than \$28,813 |
| WITB disability supplement (you qualify for the disability amount) Adjusted family net income (line 15 in Step 1) | less than \$23,372 | less than \$32,119 |
| WITB disability supplement (you had an eligible spouse and both of you qualify for the disability amount) Adjusted family net income (line 15 in Step 1) | • | less than \$35,443 |

Charitable donations

Charitable donations details

| Name of organization | Amount paid |
|------------------------------------|-------------|
| Planned Parenthood Of Canada | 3,000 00 |
| | |
| Reported on slips Claim: Own slips | |
| Total current year donations | 3,000 00 |

Donations to U.S. organizations

| Name of organization | Amount paid |
|------------------------------|-------------|
| | |
| Total current year donations | <nil></nil> |

Other gifts

| Donations made to government entities | |
|---|--|
| Donations made to prescribed universities outside Canada. | |
| Donations made to the United Nations, its agencies, and | |
| certain charitable organizations outside Canada. | |
| Donations made to a registered museum or cultural organization. | |

Charitable donations summary

| Charitable donations Summary | | | |
|--|---|-------------|-----------|
| | U.S. | Canadian | Total |
| Total current year donations | | 3,000 00 | |
| Other gifts | | | |
| Unclaimed donations from 2011 - 2014 | | | |
| Unclaimed donations from 2010 | + | + | |
| Total charitable donations | A = | = 3,000 00 | 3,000 00 |
| Net income | В | 16,500 00 | |
| 75% of line B | C = | = 12,375 00 | |
| Gifts of depreciable property | D | | |
| Taxable capital gains minus capital gains deduction | ı | 1 | |
| on gifts of capital property | E + | + | |
| Add lines D and E | F <u>=</u> | = | |
| 25% of line F | G <u>+</u> | + | |
| Add lines C and G | H <u>= </u> | = 12,375 00 | |
| Allowable U.S. donations | I | - | |
| Total donations limit | J = | = 12,375 00 | 12,375 00 |
| Allowable charitable donations | | | |
| (least of lines A, J or amount required to reduce federal tax to zero) | | | |
| Charitable donations available for carryforward | | 3,000 00 | 3,000 00 |

Charitable donation carryforward - Canadian

| Year | Beginning balance | Claimed in 2015 | | Ending balance |
|--------|-------------------|-----------------|--|----------------|
| 2010 | | | | |
| 2011 | | | | |
| 2012 | | | | |
| 2013 | | | | |
| 2014 | | | | |
| 2015 | | | | 3,000 00 |
| Totals | | | | 3,000 00 |

Cultural and ecological gifts (pre-February 11, 2014) carryforward

| Year | Beginning balance | Claimed in 2015 | | Ending balance |
|--------|-------------------|-----------------|--|----------------|
| 2010 | | | | |
| 2011 | | | | |
| 2012 | | | | |
| 2013 | | | | |
| 2014 | | | | |
| 2015 | | | | |
| Totals | | | | |

Charitable donations

Ecological gifts (post-February 10, 2014) carryforward

| Year | Year Beginning balance | | Ending balance |
|--------|------------------------|---|----------------|
| 2005 | | | |
| 2006 | | | |
| 2007 | | | |
| 2008 | | | |
| 2009 | | | |
| 2010 | | | |
| 2011 | | | |
| 2012 | | | |
| 2013 | | | |
| 2014 | | | |
| 2015 | | • | |
| Totals | | | |

16 500 00 3



Provincial Worksheet

2015 T1 General

4,457 00 1

Use this worksheet to do some of the calculations you may need to complete Form BC428, *British Columbia Tax.* You can find more information about completing these calculations in the forms book.

Keep this worksheet for your records. Do not attach it to the return you send us.

Line 5808 – Age amount

Vour not income from line 226 of your return

Maximum amount

| | 16,50000 2 | |
|---|--------------------|----------------------------|
| Base amount | 33,174 00 3 | |
| Line 2 minus line 3 (if negative, enter "0") | 4 | |
| Applicable rate | 15 00 % 5 | |
| Multiply line 4 by line 5. | | 6 |
| Line 1 minus line 6 (if negative, enter "0"). Enter this amount on line 5808 of Form BC428. | | 4,457 00 7 |
| Line 5820 – Amount for infirm dependants age 18 or older | | |
| Base amount | | 11,275 00 1 |
| Base amount Dependant's net income (line 236 of his or her return) | | 11,275 00 1 2 |
| | (maximum \$4,348) | 11,275 00 1 2 3 |
| Dependant's net income (line 236 of his or her return) | (maximum \$4,348) | 11,275 00 1 2 3 4 |

Complete this calculation for each dependant.

Enter, on line 5820 of Form BC428, the total amount claimed for **all** dependants.

| | Date of birth | Relationship to you | Net income in 2015 | Nature of infirmity | Amount of cla | iim |
|----------------------------------|---------------|---------------------|--------------------|---------------------|---------------|-----|
| Last Name | | | | | | |
| First Name | | N/A | | | | |
| Total amount for all dependants. | | | | | | |

Line 5833 – Adoption expenses

| Total adoption expenses (maximum : \$15,255 per child) | | 1 | |
|--|---|---|--|
| Amount claimed by the other adoptive parent, | % | 2 | |
| Subtract line 2 from line 1. | | | |
| Carry the result to line 5833 of Form BC428 | | 3 | |

Line 5840 – Caregiver amount

| Base amount | | 19,066 | 00 | 1 |
|---|-------------------|--------|----|---|
| Dependant's net income (line 236 of his or her return) | | 9,500 | 00 | 2 |
| Line 1 minus line 2 (if negative, enter "0") | (maximum \$4,349) | 4,349 | 00 | 3 |
| If you claimed this dependant on line 5816, enter the amount claimed. | | | | 4 |
| Allowable amount for this dependant: Line 3 minus line 4 (if negative, enter "0") | | 4,349 | 00 | 5 |

Complete this calculation for each dependant.

Enter, on line 5840 of Form BC428, the total amount claimed for **all** dependants.

| | | Date of birth | Relationship to you | Net income in 2015 | Nature of infirmity (if it applies) | Amount of claim |
|----------------------------------|----------|---------------|---------------------|--------------------|-------------------------------------|-----------------|
| Last Name | Musician | | | | | |
| First Name | Eunice | 1928-04-10 | Mother | 9,500.00 | blind | 4,349 00 |
| Last Name | Musician | | | | | |
| First Name | Earl | 1926-11-16 | Father | 7,500.00 | | 4,349 00 |
| Total amount for all dependants. | | | | | | 8,698 00 |

| | | | | | Protected E | wne | n completed |
|--|---|----------------|------------|-----------------------|---|-----|---------------------|
| Line 5843 - Education coaching | g amount | | | _ | _ | | |
| Do you wish to claim this credit? | | | | Yes | X | lo | |
| Education coaching amount | | | | | | | |
| Line 5844 – Disability amount ((supplement calculation | for self) if you were under 18 years of age | on Decem | ber 31, 20 | 015) | | | |
| Maximum supplement | | | | , | | | 1 |
| Total child care and attendant care expen | ses for you, | | | | | | · · |
| claimed by you or by another person | • | | | | 2 | | |
| Base amount | | | | 2, | 525 00 3 | | |
| Line 2 minus line 3 (if negative, enter "0") | | | | | > | | 4 |
| Line 1 minus line 4 (if negative, enter "0") | | | | | | | 5 |
| Enter, on line 5844 of Form BC428,\$7,45 completing this chart to calculate the amount in a 5848 and 5860. Transfer | ount at line 5848. | ium claim \$ | 11,803), | unless you are | | | |
| Line 5848 and 5860 – Transfer Disability amount transferred from a disability and disabil | • | | | | | | |
| SIN | | | Disabilit | y amount | | Α | 7,454.00 |
| First name Eunice | | | | income | | | 9,500.00 |
| Last name Musiciar | า | | | ersonal amount | | | 9,938.00 |
| Birthdate | 1928-04-10 |) | Age am | | | | 4,457.00 |
| Maximum available for transfer (A-B) | | 7,454.00 | Other a | mounts - lines 5812 | to 5840 | | |
| Disability transfer | | 7,454.00 | Adjusted | d taxable income | | В | 0.00 |
| Tuition and education transfer from de | enendant | | | | | | |
| SIN | 527 000 28 | 5 | Tuition | and education amou | nt . | Α | 3,800.00 |
| First name Richard | 327 000 20 | 5 | | income | 111 | ^_ | 2,800.00 |
| Last name Musiciar | า | | | ersonal amount | | | 9,938.00 |
| Birthdate | 1998-03-15 | i | Age am | | | | 0,000.00 |
| Maximum available for transfer (A-B) | | 3,800.00 | | mounts - lines 5812 | to 5848 | _ | |
| Tuition and education transfer | | 0.00 | Unused | tuition and education | n from 2014 | | |
| | | | Adjusted | d taxable income | | В | 0.00 |
| SIN | | | Tuition a | and education amou | nt | Α | 5,000.00 |
| First name Sarah | | | | income | | | 0.00 |
| Last name Musiciar | า | | | ersonal amount | | _ | 9,938.00 |
| Birthdate | 1995-09-02 | ! | Age am | | | | , |
| Maximum available for transfer (A-B) | | 5,000.00 | Other a | mounts - lines 5812 | to 5848 | | |
| Tuition and education transfer | | 0.00 | Unused | tuition and education | n from 2014 | | |
| | | | Adjusted | d taxable income | | В | 0.00 |
| Line 5872 – Allowable amount | of medical expenses for ot | her dep | endants | S | | | |
| | | . A | | В | C | | D |
| | | Amoun medic | | | The lesser of \$2,06 or 3% of net incom | | 0.1.4. |
| Name of depe | andant | expens | | Net income | | | Col. A minus col. C |
| Earl Musician | endant | 1 | 050.00 | 7,500.00 | 225.00 | 2 | 825.00 |
| Sarah Musician | | | 300.00 | 7,000.00 | 220.00 | | 300.00 |
| Caram Maciolan | | | 000.00 | | Tota | al | 1,125.00 |
| | | | | | | | 1,120.00 |
| Enter, on line 5872 of Form BC428, the to | tal amount claimed for all other dep | pendants. | | | | | |
| Line 6152 - British Columbia di | vidend tax credit | | | | | | |
| Calculate the amount to enter on line 615 | 2 of Form BC428 by completing on | e of the two | following | g calculations: | | | |
| If you have an amount on line 120 but | t no amount on line 180 of your ret | urn. comple | te the fol | lowina: | | | |
| Line 120 of your return | , , , , , , , | , | | x | 10.00 %= | | |
| Enter this amount on line 6152 of For | m BC428 | _ | | ^ ^ _ | 70.00 70 = | | |
| If you have amounts on line 180 and | | lowing: | | | | | |
| | 120 or your return, complete the foll | owing. | | 1 - | | | |
| Line 120 of your return | | | - | 1 | 2.50 % | | ۔ ا |
| Line 1 minus line 2 (if pagetive, enter | "()") | | - | 2 x | 2.59 % = | | 3 |
| Line 1 minus line 2 (if negative, enter Add lines 3 and 5. | 0) | _ | | 4 x | 10.00 % = | | 5 |
| Enter this amount on line 6152 of For | m BC428 | | | | | | 6 |

Line 48 – British Columbia overseas employment tax credit

Calculate your British Columbia overseas employment tax credit by completing the following calculation, and enter the amount from line 1 on line 48 of Form BC428.

| British Columbia tax before the | | Federal overseas | | |
|----------------------------------|---|--------------------------|---------|--|
| overseas employment tax credit * | X | employment tax credit*** | _ = | |
| Federal tax before the overseas | | | | |
| employment tax credit ** | | | | |

- * Amount from line 43 of Form BC428, less the total of the amounts from lines 46 and 47 of that form
- ** Amount from line 43 of federal Schedule 1, less the total of the amounts from lines 350 and 425 of that schedule
- *** Amount from line 426 of federal Schedule 1

Line 68 - British Columbia political contribution tax credit

If your total political contributions (line 67 from Form BC428) were more than \$1,150, enter \$500 on line 68 of Form BC428.

| Otherwise, complete the appropriate column depending on the amount on line 67. | If line 67 is \$100 or less | If line 67 is more than \$100 but not more than \$550 | If line 67 is more than \$550 |
|--|--------------------------------|---|--------------------------------------|
| Enter your total contributions. | | | 1 |
| | | 100 00 | 550 00 2 |
| Line 1 minus line 2 (cannot be negative) | | | 3 |
| | 75.00 % | 50.00 % | 33.33 % 4 |
| Multiply line 3 by line 4. | | | 5 |
| | | 75 00 | 300 00 6 |
| Add lines 5 and 6. Enter the result on line 68 of Form BC428. | | | 7 |



British Columbia Tax

BC428 T1 General - 2015

Complete this form and attach a copy to your return. For more information, see the related line in the forms book.

Step 1 – British Columbia non-refundable tax credits

| | For | internal | use only | 5609 | | | | | | |
|---|-----------|------------|---------------|--------------|-----------------|------|------|---|------------------------------------|-----------|
| Dania naraanal amaunt | 1 01 | | | | 9,938 | 00 | 4 | | | |
| Basic personal amount | | | | 5804 5808 | 4,457 | | | | | |
| Age amount (if born in 1950 or earlier) (use the <i>Provincial Worksheet</i>) Spouse or common-law partner amount | | (IIIaxIIII | IIII \$4,457) | 3000 | 4,437 | 00 | 2 | | | |
| Base amount 9,360 00 | | | | | | | | | | |
| Minus: his or her net income | | | | | | | | | | |
| from page 1 of your return 7,680 00 | | | | | | | | | | |
| Result: (if negative, enter "0") 1,680 00 | (n | naximur | n \$8,509) 🕨 | 5812 | 1,680 | 00 | 3 | | | |
| Amount for an eligible dependant | | | _ | | | | | | | |
| Base amount 9,360 00 | | | | | | | | | | |
| Minus: his or her net income | | | | | | | | | | |
| from line 236 of his or her return | | _ | \ l | | | ı | _ | | | |
| Result: (if negative, enter "0") | | naximur | n \$8,509) 🕨 | 5816 | | | 4 | | | |
| Amount for infirm dependants age 18 or older (use the <i>Provincial Workshe</i> CPP or QPP contributions: | et) | | | 5820 | | | 5 | | | |
| (amount from line 308 of your federal Schedule 1) | | | | 5824 | | | • 6 | | | |
| (amount from line 310 of your federal Schedule 1) | | | | 5828 | | | • 7 | | | |
| Employment Insurance premiums: | | | | | | | - | | | |
| (amount from line 312 of your federal Schedule 1) | | | | 5832 | 310 | 20 | • 8 | | | |
| (amount from line 317 of your federal Schedule 1) | | | | 5829 | | | • 9 | | | |
| Adoption expenses (amount from line 313 of your federal Schedule 1) | | | | 5833 | | | 10 | | | |
| Children's fitness amount | | | | 5838 | | | 11 | | | |
| Children's fitness equipment amount (50% of amount from line 5838) | | | | 5842 | | | 12 | | | |
| Children's arts amount | | | | 5841 | | | 13 | | | |
| Education coaching amount | | (max | (imum \$500) | 5843 | | | 14 | | | |
| Pension income amount | | (maxin | num \$1,000) | 5836 | | | 15 | | | |
| Caregiver amount (use the Provincial Worksheet)) | | | | 5840 | 8,698 | 00 | 16 | | | |
| Disability amount (for self) | 14/ | o | | 5044 | | | 4- | | | |
| (Claim \$7,454 or, if you were under 18 years of age, use the <i>Provincial</i> | | neet) | | 5844 | 7 454 | 00 | 17 | | | |
| Disability amount transferred from a dependant (use the <i>Provincial Worksh</i> | | , | | 5848 | 7,454 | 00 | | | | |
| Interest paid on your student loans (amount from line 319 of your federal Sci | nedule 1) |) | | 5852 | | | 19 | | | |
| Your tuition and education amounts [use and attach Schedule BC(S11)] | | | | 5856 | | | 20 | | | |
| Tuition and education amounts transferred from a child | | | | 5860 | | | 21 | | | |
| Amounts transferred from your spouse or common-law partner [attach S Medical expenses: | chedule | BC(S2)] | | 5864 | | | 22 | | | |
| Amount from line 330 of your federal Schedule 1 | 5868 | | 2,800 00 | 23 | | | | | | |
| Enter \$2,066 or 3% of net income from line 236 of your | 3000 | | 2,000 00 | 23 | | | | | | |
| return, whichever is less . | | | 495 00 | 24 | | | | | | |
| Line 23 minus line 24 (if negative, enter "0") | | | 2,305 00 | | | | | | | |
| Allowable amount of medical expenses for other dependants | | | _, | | | | | | | |
| (use the Provincial Worksheet) | 5872 | | 1,125 00 | 26 | | | | | | |
| Add lines 25 and 26. | 5876 | | 3,430 00 |) | 3,430 | 00 | 27 | | | |
| Add lines 1 through 22, and line 27. | | | | 5880 | 35,967 | | | | 35,967 20 | 28 |
| British Columbia non-refundable tax credit rate | | | | ı | • | | - | Х | 5.06 | |
| Multiply line 28 by line 29. | | | | | | | 5884 | | 1,819 94 | |
| Donations and gifts: | | | | | | | | | , | _ |
| Amount from line 345 of your federal Schedule 9 | : | x | 5.06 % = | | | | 31 | | | |
| Amount from line 347 of your federal Schedule 9 | | x 1 | 4.70 % = | _ | | | 32 | | | |
| Add lines 31 and 32. | | | | 5896 | | | • | | 0 00 | 33 |
| Add lines 30 and 33. | _ | | | | | | | | 4.640 | . |
| Enter this amount on line 46. | Е | British C | olumbia no | n-refu | ındable tax cre | dits | 6150 | | 1,819 9 ² Go to Step | |

Step 2 - British Columbia tax on taxable income

| Complete the appropriate column depending on the amount on line 35. | Line 35 is \$37,869 or less | | Line 35 is more than \$37,869 , bu not more than \$75,740 | t | Line 35 is more than \$75,740 , b not more than \$86,958 | ut | than not r | 35 is more \$86,958 , but more than 5,592 | ıt | Line 35 is than \$105 not more \$151,050 | ,592 , t than | out | Line 35 than \$1 | is more 51,050 | | |
|--|------------------------------------|------|--|------|---|-----------|------------------|--|------|---|-------------------------|----------|----------------------------|--------------------------|------|-------------|
| Enter the amount from line 35 | | | | | | | | | | | | | | | | _ |
| n the applicable column. | 16,500 0 | _ | | | | | | | | | | | | | | _ 3 |
| ine 36 minus line 37 | 0 0 | _ | 37,869 | 00 | 75,740 | 00 | | 86,958 | 00 | 10 | 5,592 | 00 | 1 | 51,050 | 00 | <u>_</u> 3 |
| cannot be negative) | 16,500 | _ | | | | | | | | | | | | | | _: |
| | x 5.06 | | x 7.70 | _ % | x 10.5 | <u></u> % | Х | 12.29 | _ % | Х | 14.70 | <u> </u> | Х | 16.80 |) % | 3 |
| Multiply line 38 by line 39. | 834 9 | 0 | | | | | | | | | | | | | | _ 4 |
| | 0 0 | 0 | 1,916 | 00 | 4,832 | 00 | | 6,010 | 00 | | 3,300 | 00 | | 14,982 | 00 | _ |
| Add lines 40 and 41. | | | | | | | | | | | | | | | | |
| British Columbia tax on taxable income | 834 9 | | | | | | | | | | | | | | | ı, |
| nter your British Columbia tax add lines 43 and 44. | on split income from | m F | Form T1206. | | | | | | | | 6 | 151 | | 834 | 90 | _ _ _ |
| Enter your British Columbia non | -refundable tax cre | dits | s from line 34. | | | | | | | 1,819 | 94 4 6 | 3 | | | | |
| British Columbia dividend tax cr | edit: | | | | | | | | | , | | | | | | |
| Credit calculated for line 6152 | | Vor | ksheet | | | | | 6152 | | | • | 47 | | | | |
| British Columbia overseas empl Amount calculated for line 48 (| | /ork | rsheet | | | | _ | 6153 | | | • | 48 | | | | |
| British Columbia minimum tax c | | OIN | 13/1001 | | | | | 0133 | | | | 70 | | | | |
| Amount from line 427 of federa | , | | | | _ x <u>33.7</u> | 0 % | , = | 6154 | | | • | 49 | | | | |
| Add lines 46 through 49. | | | | | | | | | | 1,819 | <u>94</u> | | | 1,819 | 94 | . : |
| ine 45 minus line 50 (if negativ | e, enter "0") | | | | | | | | | | | _ | | | | _ : |
| British Columbia additional tax f | | rpos | ses | | 1 | | | 22.70 0 | , | | | | | | | |
| Amount from line 117 on Form | 1 1691 | | | | | x | | 33.70 % | o =_ | | | | | | | _ |
| Add lines 51 and 52. | aradit from Form T | 202 | 6 | | | | | | | | | - | | | | _ : |
| Enter the provincial foreign tax on Line 53 minus line 54 (if negation | | 2031 | 0 | | | | | | | | | | | | | - <u>'</u> |
| BC tax reduction f your net income (line 236 of y Otherwise, enter "0" on line 62 a Basic reduction | | | | plet | - | | ılatioı \$432 | | | 432 | 00_ 5 6 | 6 | | | | |
| | | _ | | _ | | | -1. | | _ | | | | | | | |
| Enter your net income from line | 236 of your return. | | | | | | 000 | _ | | | | | | | | |
| Base amount | | | | | 1 | 9,00 | 0 00 | _ | | | | | | | | |
| ine 57 minus line 58 (if negativ | e, enter "0") | | | | | | | _59 | | | | | | | | |
| Applicable rate | | | | | | 3.5 | <u>0</u> % | 60 | | ı | _ | | | | | |
| Multiply line 59 by line 60. | | | | | | | | _• | | 400 | <u> </u> | 1 | | 400 | ء ما | |
| ine 56 minus line 61 (if negativ | | | | | | | | | | 432 | <u>)()</u> | | | 432 | 00 | _ |
| ine 55 minus line 62 (if negativ | e, enter "0") | | | | | | | | | | | - | | | 1 | _ |
| | | | | | | | | | | | | | | | ı | |
| againg toy are dit from Form Fi | N E 400 or France FI | NI - | 42D | | | | | | | | | | | | | |
| ogging tax credit from Form FI | | N 5 | 42P | | | | | | | | | | | | | _ |

Step 3 – British Columbia tax (continued)

Enter the amount from line 65 on the previous page. 66 British Columbia political contribution tax credit 6040 Enter British Columbia political contributions made in 2015. 67 Credit calculated for line 68 on the Provincial Worksheet (maximum \$500) 68 Line 66 minus line 68 (if negative, enter "0") 69 British Columbia employee investment tax credits 6045 Enter your employee share ownership plan tax credit from Certificate ESOP 20. • 70 6047 Enter your employee venture capital tax credit from Certificate EVCC 30. Add lines 70 and 71. (maximum \$2,000) 72 Line 69 minus line 71 (if negative, enter "0") 73 British Columbia mining flow-through share tax credit 6881 Enter the tax credit amount calculated on Form T1231. Line 73 minus line 74 (if negative, enter "0"). Enter this amount on line 428 of your return. **British Columbia tax** 000



British Columbia Credits

BC479 T1 General - 2015

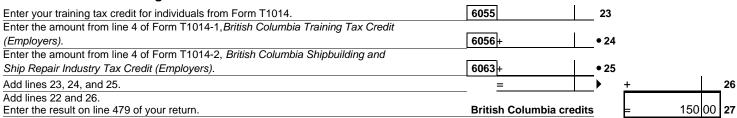
Complete the calculations that apply to you and attach a copy to your return. For more information, see the related line in the forms book.

Sales tax credit (for low-income families and individuals)

If you had a spouse or common-law partner on December 31, 2015, only one of you can claim this credit for both of you.

| | | Column 1 You | | Column 2 Your spouse of common-law partner | |
|--|---|------------------------------------|-------------------------------|---|----------|
| Enter the net income from line 236 of the return | | 16,500 | 00 1 | 7,680 | 00 1 |
| Total of universal child care benefit (UCCB) repayment (line | | | | | |
| the registered disability savings plan (RDSP) income repayr | nent (included in line 232) | | 2 | | 2 |
| Add lines 1 and 2 | | 16,500 | <u>00</u> 3 | 7,680 | 00_3 |
| Total of the UCCB income (line 117 of the return) and the RDSP income (line 125 of the return) | | | 4 | 7,680 | 00 4 |
| , | · | 16.500 | | 7,000 | 00 4 |
| Line 3 minus line 4 (if negative, enter "0") Add the amounts from line 5 | | 16,500 | <u>00</u> 5 | | ɔ |
| in column 1 and column 2 (if applicable) | Adi | usted net family inco | ome | 16,500 | ء مما |
| If you had a spouse or common-law partner on December 3 | . | usted fiet failing files | Jille | 10,500 | 00_0 |
| enter \$18,000. Otherwise, enter \$15,000. | -, | | | 18,000 | 00 7 |
| Line 6 minus line 7 (if negative, enter "0") | Income | e for the sales tax cr | edit | , | 8 |
| | | | | | |
| | | | | 7 | |
| asic sales tax credit | | | 75 6033 | | 00 9 |
| dditional credit for your spouse or common-law partner | | claim 9 | 6035 | | 00 1 |
| dd lines 9 and 10 | | | | 150 | 00_1 |
| x 2% = | | | | | 1 |
| ine 11 minus line 12 (if negative, enter "0") | | Sales tax cre | dit | 150 | 00 1 |
| British Columbia seniors' home renovation ta | | 0.000 | <u></u> | | <u> </u> |
| Gritish Columbia seniors' home renovation ta f, on December 31, 2015, you and your spouse or common-la eparate principal residences for medical reasons, claim the s ax credit individually and tick box 6089. Enter your home renovation expenses from line 5 | aw partner occupied seniors' home renovation | 6089 | | | |
| Gritish Columbia seniors' home renovation ta f, on December 31, 2015, you and your spouse or common-la eparate principal residences for medical reasons, claim the s ax credit individually and tick box 6089. Enter your home renovation expenses from line 5 | aw partner occupied seniors' home renovation | | | | 1 |
| British Columbia seniors' home renovation ta f, on December 31, 2015, you and your spouse or common-la separate principal residences for medical reasons, claim the s ax credit individually and tick box 6089. Enter your home renovation expenses from line 5 | aw partner occupied seniors' home renovation | 6089 | | | 1 |
| British Columbia seniors' home renovation ta f, on December 31, 2015, you and your spouse or common-le eparate principal residences for medical reasons, claim the s ax credit individually and tick box 6089. Enter your home renovation expenses from line 5 if your Schedule BC(S12). (maxi British Columbia venture capital tax credit Enter your venture capital tax credit from Certificate SBVC10 | aw partner occupied seniors' home renovation (mum \$10,000) 6048 | 6089 | | | |
| British Columbia seniors' home renovation ta f, on December 31, 2015, you and your spouse or common-le eparate principal residences for medical reasons, claim the sax credit individually and tick box 6089. Inter your home renovation expenses from line 5 (maximum schedule BC(S12)). British Columbia venture capital tax credit Enter your venture capital tax credit from Certificate SBVC10 or shares acquired in 2015. Enter your venture capital tax credit from Certificate SBVC10 | aw partner occupied seniors' home renovation mum \$10,000) 6048 | 5089 x10 % | = •15 | | |
| Gritish Columbia seniors' home renovation tage, on December 31, 2015, you and your spouse or common-late eparate principal residences for medical reasons, claim the stax credit individually and tick box 6089. Inter your home renovation expenses from line 5 if your Schedule BC(S12). (maxing a strict of the columbia venture capital tax credit enter your venture capital tax credit from Certificate SBVC10 or shares acquired in 2015. Inter your venture capital tax credit from Certificate SBVC10 or shares purchased during the first 60 days of 2016 that your venture capital tax credit from Certificate SBVC10 or shares purchased during the first 60 days of 2016 that your | aw partner occupied seniors' home renovation mum \$10,000) 6048 | 5 089 x10 % | = | | |
| British Columbia seniors' home renovation ta f, on December 31, 2015, you and your spouse or common-la eparate principal residences for medical reasons, claim the s ax credit individually and tick box 6089. Enter your home renovation expenses from line 5 if your Schedule BC(S12). (maxi British Columbia venture capital tax credit Enter your venture capital tax credit from Certificate SBVC10 or shares acquired in 2015. Enter your venture capital tax credit from Certificate SBVC10 or shares purchased during the first 60 days of 2016 that you enter your unused venture capital tax credit from previous year | aw partner occupied seniors' home renovation (mum \$10,000) 6048 | x 10 % 6049 6050+ | = •15 •16 | | |
| British Columbia seniors' home renovation ta i, on December 31, 2015, you and your spouse or common-la eparate principal residences for medical reasons, claim the s ax credit individually and tick box 6089. Inter your home renovation expenses from line 5 f your Schedule BC(S12). (maxi British Columbia venture capital tax credit Inter your venture capital tax credit from Certificate SBVC10 or shares acquired in 2015. Inter your venture capital tax credit from Certificate SBVC10 or shares purchased during the first 60 days of 2016 that you inter your unused venture capital tax credit from previous yea our most recent notice of assessment or notice of reassessm | aw partner occupied seniors' home renovation (mum \$10,000) 6048 (elect to claim in 2015. ars shown on nent. | 5089 x10 % 5049 5050+ | = •15 | | |
| British Columbia seniors' home renovation ta , on December 31, 2015, you and your spouse or common-la eparate principal residences for medical reasons, claim the s ax credit individually and tick box 6089. Inter your home renovation expenses from line 5 f your Schedule BC(S12). (maxi British Columbia venture capital tax credit Inter your venture capital tax credit from Certificate SBVC10 or shares acquired in 2015. Inter your venture capital tax credit from Certificate SBVC10 or shares purchased during the first 60 days of 2016 that you inter your unused venture capital tax credit from previous yea our most recent notice of assessment or notice of reassessm | aw partner occupied seniors' home renovation (mum \$10,000) 6048 | x 10 % 6049 6050+ | = •15 •16 | + | |
| British Columbia seniors' home renovation ta i, on December 31, 2015, you and your spouse or common-le eparate principal residences for medical reasons, claim the s ax credit individually and tick box 6089. Inter your home renovation expenses from line 5 if your Schedule BC(S12). (maxi British Columbia venture capital tax credit Inter your venture capital tax credit from Certificate SBVC10 or shares acquired in 2015. Inter your venture capital tax credit from Certificate SBVC10 or shares purchased during the first 60 days of 2016 that you inter your unused venture capital tax credit from previous yea our most recent notice of assessment or notice of reassessm add lines 15, 16, and 17. | aw partner occupied seniors' home renovation (mum \$10,000) 6048 (elect to claim in 2015. ars shown on nent. (maximum \$60,000) | 5089 x10 % 5049 5050+ | = •15 •16 | | |
| British Columbia seniors' home renovation ta , on December 31, 2015, you and your spouse or common-la eparate principal residences for medical reasons, claim the s ax credit individually and tick box 6089. Inter your home renovation expenses from line 5 f your Schedule BC(S12). (maxi British Columbia venture capital tax credit Inter your venture capital tax credit from Certificate SBVC10 or shares acquired in 2015. Inter your venture capital tax credit from Certificate SBVC10 or shares purchased during the first 60 days of 2016 that you inter your unused venture capital tax credit from previous yea our most recent notice of assessment or notice of reassessm dd lines 15, 16, and 17. British Columbia mining exploration tax credit | aw partner occupied seniors' home renovation (mum \$10,000) 6048 (elect to claim in 2015. ars shown on nent. (maximum \$60,000) | 5089 x10 % 5049 5050+ | = •15 •16 | + | 1 |
| British Columbia seniors' home renovation ta i, on December 31, 2015, you and your spouse or common-le eparate principal residences for medical reasons, claim the sax credit individually and tick box 6089. Inter your home renovation expenses from line 5 f your Schedule BC(S12). Contact your venture capital tax credit from Certificate SBVC10 or shares acquired in 2015. Inter your venture capital tax credit from Certificate SBVC10 or shares purchased during the first 60 days of 2016 that your venture process for the contact of the contact o | aw partner occupied seniors' home renovation (mum \$10,000) 6048 (elect to claim in 2015. (ars shown on nent. (maximum \$60,000) t | 5089 x10 % 5049 5050+ | = •15 •16 17 | + | |
| British Columbia seniors' home renovation ta , on December 31, 2015, you and your spouse or common-la eparate principal residences for medical reasons, claim the s ax credit individually and tick box 6089. Inter your home renovation expenses from line 5 f your Schedule BC(S12). (maxi British Columbia venture capital tax credit Inter your venture capital tax credit from Certificate SBVC10 or shares acquired in 2015. Inter your venture capital tax credit from Certificate SBVC10 or shares purchased during the first 60 days of 2016 that you inter your unused venture capital tax credit from previous yea our most recent notice of assessment or notice of reassessm and lines 15, 16, and 17. British Columbia mining exploration tax credit inter your mining exploration tax credit from Form T88. | aw partner occupied seniors' home renovation (mum \$10,000) 6048 (elect to claim in 2015. (ars shown on nent. (maximum \$60,000) t | 6089 x 10 % 6049 + + = | = •15 •16 17 •605 | + | 1 |

British Columbia training tax credit



File: Musician, Buddy-Chapter 4 Problem SIN: 527 000 061 Printed: 2016/01/24 16:10 Medical

Medical expenses

Medical expenses - line 330

Period covered by claim: from 2015-01-01 to 2015-12-31

| Payment date | Name of patient | Payment made to | Description of expense | * Subject to limitation? | Amount | Claim | |
|--------------|---------------------------|---------------------------|------------------------|--------------------------|---------------------|-------|------|
| 2015-12-02 | Buddy-Chapter 4 Problem M | Canada Wide Dental Clinic | Dental services | No | 1,200 00 | | 00 (|
| 2015-12-02 | Natasha Musician | Canada Wide Dental Clinic | Dental services | No | 700 00 | 700 | 00 0 |
| 2015-12-02 | Linda Musician | Canada Wide Dental Clinic | Dental services | No | 100 00 | 100 | 00 |
| 2015-12-02 | Richard Musician | Canada Wide Dental Clinic | Dental services | No | 800 00 | 800 | 00 |
| | | | | No | | | |
| | | | | Medica | al expenses subtota | 2,800 | 00 (|

Are you claiming medical expenses? Yes

| | Taxpayer | Spouse | |
|---|----------|--------|----------|
| Premiums paid to private health service plans | | | |
| Employee/Recipient-paid premiums for private health services plan | | | |
| Québec prescription Drug Insurance Plan - 2014 | | | |
| Nova Scotia Seniors' Pharmacare Program | | | |
| Total medical expenses - line 330 | _ | | 2,800 00 |

Medical expenses

Allowable amount of medical expenses for other dependants - line 331

| Traine of other a | lependant Earl Musician | | | Net income | 7,500 00 |
|---|---|------------------------|--------------------------|---------------------------------|----------|
| Payment date | Payment made to | Description of expense | * Subject to limitation? | Amount | Claim |
| 2015-12-02 | Canada Wide Dental Clinic | Dental fees | No | 1,050 00 | 1,050 00 |
| | | | No | | |
| | | | Tota | al medical expenses | 1,050 00 |
| Are you claiming | medical expenses for this dependant? Yes | | | | |
| Minus: 3% of li | ine 236 of Earl Musician's return (maximum \$2,208) | | | | 225 00 |
| Allowable amou | unt of medical expenses | | | | 825 00 |
| | | | | | 3_3 3 |
| | | | | | |
| Name of other d | dependant Sarah Musician | | | Net income | |
| Payment date | Payment made to | Description of expense | * Subject to limitation? | Amount | Claim |
| | | 6 () (| No | 300 00 | 300 00 |
| 2015-12-02 | Canada Wide Dental Clinic | Dental fees | | 300 00 | 000 00 |
| 2015-12-02 | Canada Wide Dental Clinic | Dental fees | No | | |
| 2015-12-02 | Canada Wide Dental Clinic | Dental fees | No | al medical expenses | 300 00 |
| | | Dental fees | No | | |
| Are you claiming | medical expenses for this dependant? Yes | | No | | |
| Are you claiming | medical expenses for this dependant? Yes line 236 of Sarah Musician's return (maximum \$2,208 | | No | | 300 00 |
| Are you claiming | medical expenses for this dependant? Yes | | No | | |
| Are you claiming | medical expenses for this dependant? Yes line 236 of Sarah Musician's return (maximum \$2,208 | | No | | 300 00 |
| Are you claiming Minus : 3% of l Allowable amou | medical expenses for this dependant? Yes line 236 of Sarah Musician's return (maximum \$2,208 unt of medical expenses | | No | | 300 00 |
| Are you claiming | medical expenses for this dependant? Yes line 236 of Sarah Musician's return (maximum \$2,208 unt of medical expenses | | No | al medical expenses | 300 00 |
| Are you claiming Minus: 3% of l Allowable amou | medical expenses for this dependant? Yes line 236 of Sarah Musician's return (maximum \$2,208 unt of medical expenses |) | * Subject to limitation? | Net income Amount | 300 00 |
| Are you claiming Minus: 3% of l Allowable amou | medical expenses for this dependant? Yes line 236 of Sarah Musician's return (maximum \$2,208 unt of medical expenses |) | * Subject to limitation? | al medical expenses Net income | 300 00 |
| Are you claiming Minus: 3% of l Allowable amou | medical expenses for this dependant? Yes line 236 of Sarah Musician's return (maximum \$2,208 unt of medical expenses |) | * Subject to limitation? | Net income Amount | 300 00 |
| Are you claiming Minus: 3% of I Allowable amou Name of other of Payment date Are you claiming | medical expenses for this dependant? Yes line 236 of Sarah Musician's return (maximum \$2,208 unt of medical expenses dependant Payment made to |) | * Subject to limitation? | Net income Amount | 300 00 |

Medical expense summary

| Medical expenses | | 330_ | 2,800 | 00 |
|--|------------------------|------|-------|----|
| Minus: 3% of line 236 of your return (maximum \$2,208) | | | 495 | 00 |
| Subtotal | | | 2,305 | 00 |
| Plus medical expenses for other dependants | | 331 | 1,125 | 00 |
| Allowable amount of medical expenses | | 332 | 3,430 | 00 |
| | Total medical expenses | 3 | 3,430 | 00 |

Yes - Attendant care/Nursing Home (not claiming disability);
 Yes - Attendant care/Nursing Home (and claiming disability);
 Yes - Van adapted for transportation of patient requiring use of a wheelchair;
 Yes- Moving expenses for a patient's move to a more accessible dwelling

or common-law partner's return)

Add lines 4 and 5. Line 3 minus line 6

Other credits

Age amount - line 301 7,033 00 1 Maximum claim Your net income from line 236 of your return 16.500 00 2 35,466 00 Base amount Line 2 minus line 3 (if negative, enter "0") Multiply line 4 by 15% 7,033 Line 1 minus line 5 (if negative, enter "0"). Enter this amount on line 301 of Schedule 1. Volunteer firefighters' amount – line 362 X No Yes Do you wish to claim this credit? Volunteer firefighters' amount Public transit passes amount - line 364 Amounts for public transit passes from your T4 slips Amounts for public transit passes from your spouse or common law partner's T4 slips Amounts for public transit passes not included on your or your spouse or common-law partner's T4 Amounts for public transit passes from your dependant children (under age 19) 5 Total of lines 1, 2, 3 and 4 Amount claimed by your spouse or common-law partner % 6 Enter this amount on line 364 of Schedule 1 Home buyers' amount - line 369 X No Yes Do you qualify for the home buyers' amount? Home buyers' credit Amount claimed by another individual Home buyers' amount Search and rescue volunteers' amount - line 395 Do you wish to claim this credit? Yes X No Search and rescue volunteers' amount Total income tax deducted - line 437 500 00 T4 slips T4A slips T4A (OAS) slip T4A (P) slip T4A (RCA) slip T4E slip T4RIF slips T4RSP slips T5013 slips T1032 line P - Pension Transferee Québec tax deducted (if not filing Québec return) Subtotal 500 00 Less: T1032 line P - Pensioner 500 00 Refundable medical expense supplement - line 452 16,500 00 1 Your net income from line 236 of your return 7,680 00 2 Net income of your spouse or common-law partner from page 1 of your return 24,180 00 3 Add lines 1 and 2. 24,180 00 Universal Child Care Benefit (UCCB) (line 117 of your return) or the benefit of your spouse 7,680 00 4 or common-law partner from page 1 of your return Registered disability savings plan (RDSP) income (line 125 of your and your spouse's

7.680 00

7,680 00

| | Benefit repayment (line 213 of your return) plus the UCCB repayment brommon-law partner from page 1 of your return 8 | | |
|---|--|----------------|----------------|
| | ment (included in the amount of line 232 of your and your spouse's or | | |
| Add lines 8 and 9. | | | |
| Adjusted family net | ncome: add lines 7 and 10. | 16,500 | 00 |
| Base amount | | 25,939 | 00 |
| Line 11 minus line 1 | 2 (if negative, enter "0") | | |
| - \$1,172 - 3,430 | 00 x 25% = 857 50 | 857 | 50 |
| | of line 215 of your return and line 332 of Schedule 1) | | |
| | of line 215 of your return and line 332 of Schedule 1) | | |
| (25 % of the total of Multiply the amount | of line 215 of your return and line 332 of Schedule 1) | | 50 |
| (25 % of the total of Multiply the amount Line 14 minus line 1 | of line 215 of your return and line 332 of Schedule 1) on line 13 by 5%. | | |
| (25 % of the total of Multiply the amount Line 14 minus line 1 | of line 215 of your return and line 332 of Schedule 1) on line 13 by 5%. 5 (if negative, enter "0"). Enter this amount on line 452 of your return. | | |
| (25 % of the total of Multiply the amount Line 14 minus line 1 Tax paid by ins Payment date | on line 215 of your return and line 332 of Schedule 1) on line 13 by 5%. 5 (if negative, enter "0"). Enter this amount on line 452 of your return. stalments - line 476 | 857 | 50 |
| (25 % of the total of Multiply the amount Line 14 minus line 1 | on line 13 by 5%. 5 (if negative, enter "0"). Enter this amount on line 452 of your return. Stalments - line 476 Description | 857 s | 50 |
| (25 % of the total of Multiply the amount Line 14 minus line 1 Tax paid by ins Payment date 2015-03-15 | on line 13 by 5%. 5 (if negative, enter "0"). Enter this amount on line 452 of your return. Stalments - line 476 Description Instalment | 857 s | 50 00 00 |
| (25 % of the total of Multiply the amount Line 14 minus line 1 Tax paid by ins Payment date 2015-03-15 2015-06-15 | on line 13 by 5%. 5 (if negative, enter "0"). Enter this amount on line 452 of your return. Stalments - line 476 Description Instalment Instalment | Amount 1,000 (| 50 00 00 |

Dependant information

| | Dependant #1 | Dependant #2 | Dependant #3 |
|--|-------------------------------|------------------|------------------|
| Social Insurance Number | | | |
| First name | Linda | Larry | Donna |
| Last name | Musician | Musician | Musician |
| Relationship | Daughter | Son | Daughter |
| Birthdate | 2010-04-01 | 2011-04-01 | 2012-04-01 |
| Net income | | | |
| Claim as eligible dependant? | No | No | No |
| Dependant claiming GST credit? | No | No | No |
| Dependant claiming PST credit (ON, MB)? | No | No | No |
| Did dependant live with you in 2015? | Yes | Yes | Yes |
| Street address | 111 WWW Street | 111 WWW Street | 111 WWW Street |
| P.O. Box, R.R. | | | |
| Apt No. | | | |
| City | Vancouver | Vancouver | Vancouver |
| Province | BC | BC | BC |
| Postal code | V4H 3W4 | V4H 3W4 | V4H 3W4 |
| Province of residence on 2015/12/31 | British Columbia | British Columbia | British Columbia |
| Disability/infirmity | 12.11.10.11 0 0.10.11.10.10.1 | <u> </u> | 12 |
| Qualify for disability amount? | No | No | No |
| Mentally or physically infirm? | No | No | No |
| If yes, state nature of infirmity | | | |
| % Claim on Schedule 5? | | | |
| Claim on Schedule 5 | | | |
| Caregiver | | | |
| % Claim on Schedule 5? | | | |
| Claim on Schedule 5 | | | |
| Disability supplement (under age 18) | l | l | l |
| | A | | |
| Child / attendant care expenses | | | |
| claimed for dependant by anyone | | | |
| Base amount | | | |
| | В | | |
| Disability supplement (A-B) | | | |
| Children's fitness amount | | | |
| Eligible fitness expenses (\$1,000) | | | |
| Percentage claim | 10 | 00.00 | 0.00 100.00 |
| Children's arts amount | _ | | |
| Eligible children's art expenses (\$500) | | | |
| Percentage claim | 10 | 00.00 | 0.00 |
| Transfers from dependants | 10 | 100 | 100.00 |
| Tuition fees (T2202 and TL11) | | | |
| Education - # months part time | | | |
| Education - # months full time | | | |
| Unused tuition/education from 2014 | | | |
| Net income | | | |
| Deductions from net income | | | |
| Non-refundable amounts | | | |
| (lines 3 to 15 of Schedule 1) | | | |
| Provincial transfers from dependants | ı I | ı ı | i I |
| Unused tuition/education from 2014 | - | | |
| | | | |
| Non-refundable amounts | | | |

File: Musician, Buddy-Chapter 4 Problem SIN: 527 000 061 Printed: 2016/01/24 16:10 Dependant #4 Dependant #5 Dependant #6 Social Insurance Number 527 000 285 First name Donald Richard Sarah Last name Musician Musician Musician Relationship Son Son Daughter Birthdate 1995-09-02 2013-04-01 1998-03-15 Net income 2,800.00 Claim as eligible dependant? No No No Dependant claiming GST credit? No No No Dependant claiming PST No No No credit (ON, MB)? Did dependant live with you in 2015? Yes Yes Yes 111 WWW Street Street address 111 WWW Street 111 WWW Street P.O. Box, R.R. Apt No. City Vancouver Vancouver Vancouver Province BC BC BC Postal code V4H 3W4 V4H 3W4 V4H 3W4 Province of residence on 2015/12/31 British Columbia British Columbia British Columbia Disability/infirmity Qualify for disability amount? No No No Mentally or physically infirm?
If yes, state nature of infirmity No No No % Claim on Schedule 5? Claim on Schedule 5 Caregiver % Claim on Schedule 5? Claim on Schedule 5 Disability supplement (under age 18) Maximum supplement Child / attendant care expenses claimed for dependant by anyone Base amount Supplement reduction В Disability supplement (A-B) Children's fitness amount Eligible fitness expenses (\$1,000) Percentage claim 100.00 Children's arts amount Eligible children's art expenses (\$500) Percentage claim 100.00 Transfers from dependants Tuition fees (T2202 and TL11) 9,600.00 3,000.00 Education - # months part time Education - # months full time 4 12 Unused tuition/education from 2014 Net income 2,800.00 Deductions from net income Non-refundable amounts (lines 3 to 15 of Schedule 1)

Provincial transfers from dependants
Unused tuition/education from 2014

Non-refundable amounts (lines 5812 to 5845)

File: Musician, Buddy-Chapter 4 Problem SIN: 527 000 061 Printed: 2016/01/24 16:10 Dependant #7 Dependant #8 Dependant #9 Social Insurance Number First name Eunice Earl Last name Musician Musician Relationship Mother Father N/A Birthdate 1928-04-10 1926-11-16 Net income 9,500.00 7,500.00 Claim as eligible dependant? No No No Dependant claiming GST credit? No No No Dependant claiming PST No No No credit (ON, MB)? Did dependant live with you in 2015? Yes Yes No Street address 111 WWW Street 111 WWW Street P.O. Box, R.R. Apt No. City Vancouver Vancouver Province BC BC Postal code V4H 3W4 V4H 3W4 Province of residence on 2015/12/31 British Columbia British Columbia NA Disability/infirmity Qualify for disability amount? Yes No No Mentally or physically infirm? Yes No No If yes, state nature of infirmity blind % Claim on Schedule 5? Claim on Schedule 5 Caregiver % Claim on Schedule 5? 100.0 100.0 Claim on Schedule 5 6,701.00 4.608.00 Disability supplement (under age 18) Maximum supplement Child / attendant care expenses claimed for dependant by anyone Base amount Supplement reduction В Disability supplement (A-B) Children's fitness amount Eligible fitness expenses (\$1,000) Percentage claim Children's arts amount Eligible children's art expenses (\$500) Percentage claim Transfers from dependants Tuition fees (T2202 and TL11) Education - # months part time Education - # months full time Unused tuition/education from 2014 Net income 9,500.00 7,500.00 Deductions from net income Non-refundable amounts (lines 3 to 15 of Schedule 1) Provincial transfers from dependants Unused tuition/education from 2014 Non-refundable amounts

(lines 5812 to 5845)

File: Musician, Buddy-Chapter 4 Problem SIN: 527 000 061 Printed: 2016/01/24 16:10


Child care expense details

(Please use the drop down list to select the first name of an eligible child)

| Child first name | Organization or name | SIN | # weeks* | Amount | Claim |
|------------------|----------------------|-----|----------|--------|-------|
| | | | | | |
| | | | Total | | |

 $^{^{\}star}\textsc{Enter}$ the # of weeks spent at boarding school, overnight sports school or overnight camp.

| Transfer from d | | | | | | |
|-------------------------|-------------------------|-----------------------|----------|--|---|-----------|
| Disability transfer fro | om dependant | | | | | |
| SIN | | | | Disability amount | Α | 7,899.00 |
| First name | Eunice | | | Taxable income | | 9,500.00 |
| Last name | Musician | | | Basic personal amount | | 11,327.00 |
| Birthdate | | 1928-04-10 | | Age amount | | 7,033.00 |
| Maximum available f | for transfer (A-B) | _ | 7,899.00 | Other amounts - lines 3 to 19 | | |
| Disability transfer | | | 7,899.00 | of Schedule 1 | | |
| | | | | Adjusted taxable income | B | 0.00 |
| Fuition and advection | on transfer from depend | lant (nost-secondary) | | | | |
| SIN | in transier from depend | 527 000 285 | | Tuition and education amount | Α | 4,860.00 |
| First name | Richard | _ | | Taxable income | | 2,800.00 |
| Last name | Musician | | | Basic personal amount | | 11,327.00 |
| Birthdate | | 1998-03-15 | | Age amount | | • |
| Maximum available f | for transfer (A-B) | - | 4,860.00 | Other amounts - lines 3 to 21 | | |
| Tuition and educatio | | _ | 0.00 | of Schedule 1 | | |
| | | _ | | Unused tuition and education from 2014 | | |
| | | | | Adjusted taxable income | В | 0.00 |
| SIN | | | | Tuition and education amount | Α | 5,000.00 |
| First name | Sarah | | | Taxable income | | 0.00 |
| Last name | Musician | | | Basic personal amount | | 11,327.00 |
| Birthdate | | 1995-09-02 | | Age amount | | |
| Maximum available f | for transfer (A-B) | | 5,000.00 | Other amounts - lines 3 to 21 | | |
| Tuition and educatio | n transfer | | 0.00 | of Schedule 1 | | |
| - | | _ | | Unused tuition and education from 2014 | | |
| | | | | Adjusted taxable income | В | 0.00 |



Chapter 2

PROCEDURES AND ADMINISTRATION

Returns And Payments Individuals (T1)

- Filing The T1
 - When Required
 - Taxes Payable
 - CRA Request To File
 - Capital Gain
 - Disposition Of Capital Property
 - Pension Income Split
 - CPP or EI amounts payable

Filing

Total

• 28.6 Million in 2015

Electronic – NetFile and EFile

• 23.3 Million in 2015

PAPER

• 5.3 Million in 2015

Returns And Payments Individuals (T1)

Filing Date

- April 30 Of Following Year
- June 15 Of Following Year (Business Income)
- 6 Months After Date Of Death (After October, Before May)

• Timing:

- March 15
- June 15
- September 15
- December 15

- When Required ITA 156.1(2)
 - Net Tax Owing(Federal + Provincial Withheld)
 - Instalment Threshold (\$3,000)
 - Instalments required when:
 - Net tax owing > \$3,000
 - In 2016; and
 - In either 2015 or 2014

- Instalment Amounts
 - (Estimate For Current Year) ÷ 4
 - (Actual For Preceding Year) ÷ 4
 - Combination:
 - 1 & 2 (Actual For 2nd Preceding Year) ÷ 4
 - 3 & 4 (Actual For Preceding Year Payments 1 & 2) ÷ 2
 - CRA's instalment reminder based on this approach

- Example: Net Tax Owing:
 - -2014 = \$2,000
 - -2015 = \$4,000
 - -2016 (Estimated) = \$8,000
- Instalments Are Required (>\$3,000 in 2016 and 2015)

- Current Year = $$2,000 ($8,000 \div 4)$
- Preceding Year = $$1,000 ($4,000 \div 4)$
- CRA Instalment Reminder
 - 1 and 2 = \$500 (\$2,000 \div 4)
 - -3 and $4 = $1,500 [($4,000 $1,000) <math>\div 2$]
- The instalment reminder approach is best
 - Same total as preceding year
 - Some deferral of payment

Late Instalments

Interest

- Prescribed rate
- Amounts due from government (+ 2%)
 - As of 2010 N/A to corporations
- Amounts owing to government (+ 4%)

Penalties

- Only on very large amounts
- ITA 163.1

Should you pay instalments?

Late Filing

Penalty

- 1st Offence:5% + 1% Per Month
- 2nd Offence:10% + 2% Per Month

Interest

- Prescribed Rate + 4%
- Only On Tax Payable

Returns And Payments Corporations (T2)

- When T2 required
 - Always
- Filing options
 - If gross revenues > \$1 million must file electronically
 - Can use functional currency
- Filing dates
 - 6 Months fiscal after year end

Instalments

Example: Public corporation with:

- 2014 Taxes Payable of \$60,000,
- 2015 Taxes Payable of \$90,000, and
- estimated 2016 Taxes Payable of \$120,000.

1. \$120,000/12 \$10,000/Month

2. \$90,000/12 \$7,500/Month

3. 1 & 2: \$60,000/12 \$5,000/Month

3 - 12: (\$90,000 - \$10,000)/10 \$8,000/Month

Quarterly For Small CCPCs

Small CCPC

- Taxable income does not exceed \$500,000 during current or previous year.
- Taxable capital employed in Canada does not exceed \$10 million during current or previous year
- Some amount of SBD in current and previous year
- Perfect compliance in last 12 months

Quarterly Alternatives

- Current year ÷ 4
- Previous year ÷ 4
- Combination
 - 1st based on 2nd previous year ÷ 4
 - 2nd, 3rd, and 4th based on previous year, less 1st instalment ÷
 3

Corporate Interest And Penalties

- In general:
 Same as for individuals except no +2% for amounts owed to corporation.
- Further penalty for large corporations

Should the Corporation Pay?

Returns And Payments Trusts (T3)

- Filing
 - 90 Days After December 31 Year End
- Instalments
 - Testamentary
 - Inter Vivos

Due Dates For Balance Owing

Individuals

- April 30 of following year no extension for business income
- Deceased individuals: due date for return with no extension for business income

Corporations

- 2 months after year end
- 3 months for some CCPCs

Interest On Refunds

Individuals

 Later of 30 days after return is filed and the balance due date (April 30)

Corporations

 Later of 120 days after corporation year end and 30 days after return is filed

Other Considerations

Information Returns

- T3 Trust Income Allocation
- T4 Employment Income
- T5 Investment Income
- T4RSP RRSP Contributions

Books And Records

- General Rule: 6 years

Assessment And Reassessment

- Initial Assessment
 - Individuals
 - Corporations

Assessment And Reassessment

Reassessment

- Normal Period
 - 3 Years (individuals, trusts, and CCPCs)
 - 4 Years Other corporations

– Outside normal if:

- Fraud
- Taxpayer signs a waiver
- Individual or testamentary trust requests a reduction in taxes.
- If a balance outside of normal period is involved
- 6 Year Extended

Settling Disputes

- T1-Adj
- Notice Of Objection
 - 90 Days From Mailing Of Assessment
 - 1 Year From Due Date Of Return (Individuals And Testamentary Trusts)

Settling Disputes

- Tax Court Of Canada
 - Informal Procedure (Tax < \$25,000, Loss < \$50,000)</p>
 - No Lawyers
 - No Appeal
 - No Precedents
 - General Procedure
- Federal Court of Appeals
- Supreme Court of Canada

Evasion

 Deliberately ignoring a specific part of the law (e.g., not reporting taxable receipts)

Avoidance And Tax Planning

- No breaking of the law
- Planning observes "spirit of the law"
- Avoidance is not in keeping with the "spirit of the law"
 - GAAR

GAAR

The Background

- Business Purpose Test
- ITA 245(2) to 245(5)

GAAR

Meaning Of GAAR

- that, but for this section, would result, directly or indirectly, in a tax benefit, unless the transaction may reasonably be considered to have been undertaken or arranged primarily for bona fide purposes other than to obtain the tax benefit; or
- that is part of a series of transactions, which series, but for this section, would result, directly or indirectly, in a tax benefit, unless the transaction may reasonably be considered to have been undertaken or arranged primarily for bona fide purposes other than to obtain the tax benefit

Taxpayer Property

- Entering
- Seizure Books And Records

Collection Procedures

- Informal
- Garnishment
- Seizure Taxpayer Property

Examples

- Failure to report income (10% of unreported amount)
- False Statements/Omissions (50% of tax)
- Evasion (50% to 200% of tax)

- Tax Preparers And Promoters
- Applicability
 - Culpable Conduct
 - Intentional
 - Indifference To Compliance With Act
 - Willful Disregard Of Law
 - Excluded Activity
 - Promoting Avoidance Arrangements
 - Accepting Consideration For Such Arrangements


- Tax Preparers And Promoters
- Penalty Greater Of
 - \$1,000
 - Advisor's gross entitlements

Taxpayer Relief Provisions IC – 07-1

- Part I Introduction
- Part II Cancellation/Waiver Penalties and Interest
 - Extraordinary circumstances
 - Actions of the CRA
 - Financial hardship

Taxpayer Relief Provisions

- Part III Late, amended, or revoked elections
- Part IV Refunds Beyond 3 Year Period
 - Beyond Normal 3 Year Period
 - No Permissive Deductions (CCA)
- Part V Procedures when relief is granted



THE END

ALWAYS LEANNIG