Subjective Short Answer

1. Economics is the study of

ANSWER: how society manages its scarce resources.

DIFFICULTY: Easy

LEARNING OBJECTIVES: ECON.MANK.012 - Apply basic, economic principles of individual decision making

that determine how an economy generally works.

TOPICS: Economic thinking

Scarcity

KEYWORDS: BLOOM'S: Knowledge CUSTOM ID: 001.01 - SAE - MANK08

2. The term refers to the size of the economic pie, and the term refers to how the pie is divided.

ANSWER: efficiency; equality

DIFFICULTY: Moderate

LEARNING OBJECTIVES: ECON.MANK.012 - Apply basic, economic principles of individual decision making

that determine how an economy generally works.

KEYWORDS: BLOOM'S: Knowledge CUSTOM ID: 002.01 - SAE - MANK08

3. Explain how government policies that redistribute income from the rich to the poor might reduce efficiency.

ANSWER: They reduce the reward for working hard. As a result, people work less and produce fewer

goods and services.

DIFFICULTY: Moderate

LEARNING OBJECTIVES: ECON.MANK.012 - Apply basic, economic principles of individual decision making

that determine how an economy generally works.

TOPICS: Economic thinking

Equality

KEYWORDS: BLOOM'S: Application
CUSTOM ID: 003.01 - SAE - MANK08

Scenario 1-1

You have the afternoon free. You have a choice between going to the movies with a friend or studying economics for three hours. If you go to the movies, you will spend \$8.00 on a ticket and \$4.50 on popcorn. If you choose to study economics for three hours, you will raise your exam grade by 10 points.

4. **Refer to Scenario 1-1.** What is your opportunity cost of going to the movies?

ANSWER: \$12.50 and 10 points on your exam grade

DIFFICULTY: Moderate

LEARNING OBJECTIVES: ECON.MANK.302 - Identify the opportunity cost of an action.

TOPICS: Economic thinking

Opportunity cost

KEYWORDS: BLOOM'S: Application
CUSTOM ID: 004.01 - SAE - MANK08

5. **Refer to Scenario 1-1.** What is your opportunity cost of studying economics?

ANSWER: The enjoyment you would have received from going to the movies with your friend.

DIFFICULTY: Moderate

LEARNING OBJECTIVES: ECON.MANK.302 - Identify the opportunity cost of an action.

Copyright Cengage Learning. Powered by Cognero.

Page 1

TOPICS: Economic thinking

Opportunity cost

KEYWORDS: BLOOM'S: Application CUSTOM ID: 005.01 - SAE - MANK08

Scenario 1-2

Suppose that you have a choice between going to the movies with a friend for two hours or working at your job. If you go to the movies, you will spend \$7 on a ticket and \$5 on popcorn. If you choose to work, you will earn \$10 an hour.

6. **Refer to Scenario 1-2.** What is your opportunity cost of going to the movies?

ANSWER: \$32

DIFFICULTY: Moderate

LEARNING OBJECTIVES: ECON.MANK.302 - Identify the opportunity cost of an action.

TOPICS: Economic thinking

Opportunity cost

KEYWORDS: BLOOM'S: Application
CUSTOM ID: 006.01 - SAE - MANK08

7. **Refer to Scenario 1-2.** What is your opportunity cost of working?

ANSWER: The enjoyment you would have received from going to the movies with your friend.

DIFFICULTY: Moderate

LEARNING OBJECTIVES: ECON.MANK.302 - Identify the opportunity cost of an action.

TOPICS: Economic thinking

Opportunity cost

KEYWORDS: BLOOM'S: Application CUSTOM ID: 007.01 - SAE - MANK08

8. Debbie quits her job, which pays \$30,000 a year, to finish her college degree. Her annual college expenses are \$10,000 for tuition, \$2,000 for books, and \$700 for food. What is her opportunity cost of attending college for the year?

ANSWER: \$42,000
DIFFICULTY: Moderate

LEARNING OBJECTIVES: ECON.MANK.302 - Identify the opportunity cost of an action.

TOPICS: Economic thinking

Opportunity cost

KEYWORDS: BLOOM'S: Application
CUSTOM ID: 008.01 - SAE - MANK08

9. Zack quits his job at a consulting firm, which pays \$40,000 a year, to enroll in a two-year graduate program. His annual school expenses are \$30,000 for tuition, \$2,000 for books, and \$600 for food. What is his opportunity cost of attending the two-year graduate program?

ANSWER: \$144,000 DIFFICULTY: Moderate

LEARNING OBJECTIVES: ECON.MANK.302 - Identify the opportunity cost of an action.

TOPICS: Economic thinking

Opportunity cost

KEYWORDS: BLOOM'S: Analysis

CUSTOM ID: 009.01 - SAE - MANK08

10. Give an example of a trade-off faced by society.

ANSWER: Efficiency and equality; a clean environment and a high level of income; guns and butter

(national defense and consumer goods)

DIFFICULTY: Easy

LEARNING OBJECTIVES: ECON.MANK.012 - Apply basic, economic principles of individual decision making

that determine how an economy generally works.

TOPICS: Economic thinking

Tradeoffs

KEYWORDS: BLOOM'S: Comprehension CUSTOM ID: 010.01 - SAE - MANK08

Scenario 1-3

It costs a company \$35,000 to produce 700 graphing calculators. The company's cost will be \$35,070 if it produces an additional graphing calculator. The company is currently producing 700 graphing calculators.

11. **Refer to Scenario 1-3.** What is the company's average cost?

ANSWER: \$50

DIFFICULTY: Challenging

LEARNING OBJECTIVES: ECON.MANK.001 - Analyze a firm's costs of production.

TOPICS: Economic thinking

KEYWORDS: BLOOM'S: Analysis

CUSTOM ID: 011.01 - SAE - MANK08

12. **Refer to Scenario 1-3.** What is the company's marginal cost?

ANSWER: \$70

DIFFICULTY: Challenging

LEARNING OBJECTIVES: ECON.MANK.001 - Analyze a firm's costs of production.

TOPICS: Economic thinking

KEYWORDS: BLOOM'S: Analysis

CUSTOM ID: 012.01 - SAE - MANK08

13. **Refer to Scenario 1-3.** A customer is willing to pay \$60 for the 701th calculator. Should the company produce and

sell it? Explain.

ANSWER: No, because the marginal cost (\$70) is less than the marginal benefit (\$60).

DIFFICULTY: Challenging

LEARNING OBJECTIVES: ECON.MANK.051 - Describe what it means to think at the margin.

TOPICS: Economic thinking

KEYWORDS: BLOOM'S: Analysis

CUSTOM ID: 013.01 - SAE - MANK08

14. **Refer to Scenario 1-3.** What is the minimum price the company will charge for the 701th calculator?

ANSWER: \$70

DIFFICULTY: Challenging

LEARNING OBJECTIVES: ECON.MANK.051 - Describe what it means to think at the margin.

TOPICS: Economic thinking
KEYWORDS: BLOOM'S: Analysis
CUSTOM ID: 014.01 - SAE - MANK08

Scenario 1-4 You have the afternoon free. You have a choice between going to the movies with a friend or studying economics for three hours. If you go to the movies, you will spend \$12.00 on a ticket and \$4.75 on popcorn. If you choose to study economics for three hours, you will raise your exam grade by 15 points.

15. **Refer to Scenario 1-4.** What is your opportunity cost of going to the movies?

ANSWER: \$16.75 and 15 points on your exam grade

DIFFICULTY: Moderate

LEARNING OBJECTIVES: ECON.MANK.302 - Identify the opportunity cost of an action.

TOPICS: Economic thinking

Opportunity cost

KEYWORDS: BLOOM'S: Application
CUSTOM ID: 015.01 - SAE - MANK08

16. **Refer to Scenario 1-4.** What is your opportunity cost of studying economics?

ANSWER: The enjoyment you would have received from going to the movies with your friend.

DIFFICULTY: Moderate

LEARNING OBJECTIVES: ECON.MANK.302 - Identify the opportunity cost of an action.

TOPICS: Economic thinking

Opportunity cost

KEYWORDS: BLOOM'S: Application CUSTOM ID: 016.01 - SAE - MANK08

17. What is another word for "marginal"?

ANSWER: incremental; additional

DIFFICULTY: Easy

LEARNING OBJECTIVES: ECON.MANK.051 - Describe what it means to think at the margin.

KEYWORDS: BLOOM'S: Knowledge CUSTOM ID: 017.01 - SAE - MANK08

18. The term refers to a small incremental adjustment to an existing plan of action.

ANSWER: Marginal change

DIFFICULTY: Easy

LEARNING OBJECTIVES: ECON.MANK.051 - Describe what it means to think at the margin.

KEYWORDS: BLOOM'S: Knowledge CUSTOM ID: 018.01 - SAE - MANK08

Scenario 1-5

Suppose that you have a choice between going to the movies with a friend for three hours or working at your job. If you go to the movies, you will spend \$12 on a ticket and \$6 on popcorn. If you choose to work, you will earn \$10 an hour.

19. **Refer to Scenario 1-5.** What is your opportunity cost of going to the movies?

ANSWER: \$48

DIFFICULTY: Moderate

LEARNING OBJECTIVES: ECON.MANK.302 - Identify the opportunity cost of an action.

TOPICS: Economic thinking

Opportunity cost

KEYWORDS: BLOOM'S: Application CUSTOM ID: 019.01 - SAE - MANK08

20. **Refer to Scenario 1-5.** What is your opportunity cost of working?

ANSWER: The enjoyment you would have received from going to the movies with your friend.

DIFFICULTY: Moderate

LEARNING OBJECTIVES: ECON.MANK.302 - Identify the opportunity cost of an action.

TOPICS: Economic thinking

Opportunity cost

KEYWORDS: BLOOM'S: Application CUSTOM ID: 020.01 - SAE - MANK08

Scenario 1-6

It costs a company \$30,000 to produce 600 heart rate monitors. The company's cost will be \$30,070 if it produces an additional heart rate monitor. The company is currently producing 600 heart rate monitors.

21. **Refer to Scenario 1-6.** What is the company's average cost?

ANSWER: \$50

DIFFICULTY: Challenging

LEARNING OBJECTIVES: ECON.MANK.001 - Analyze a firm's costs of production.

TOPICS: Economic thinking

KEYWORDS: BLOOM'S: Analysis

CUSTOM ID: 021.01 - SAE - MANK08

22. **Refer to Scenario 1-6.** What is the company's marginal cost?

ANSWER: \$70

DIFFICULTY: Challenging

LEARNING OBJECTIVES: ECON.MANK.001 - Analyze a firm's costs of production.

TOPICS: Economic thinking

KEYWORDS: BLOOM'S: Analysis

CUSTOM ID: 022.01 - SAE - MANK08

23. **Refer to Scenario 1-6.** A customer is willing to pay \$60 for the 601st heart rate monitor. Should the company produce and sell it? Explain.

ANSWER: No, because the marginal cost (\$70) exceeds the marginal benefit (\$60).

DIFFICULTY: Challenging

LEARNING OBJECTIVES: ECON.MANK.051 - Describe what it means to think at the margin.

TOPICS: Economic thinking

KEYWORDS: BLOOM'S: Analysis

CUSTOM ID: 023.01 - SAE - MANK08

24. **Refer to Scenario 1-6.** What is the minimum price that would induce this company to produce the 601st heart rate monitor?

ANSWER: \$70

DIFFICULTY: Challenging

LEARNING OBJECTIVES: ECON.MANK.051 - Describe what it means to think at the margin.

TOPICS: Economic thinking
KEYWORDS: BLOOM'S: Analysis
CUSTOM ID: 024.01 - SAE - MANK08

25. Tracy quits her job, which pays \$25,000 a year, to finish her college degree. Her annual college expenses are \$12,000 for tuition and fees and \$1,000 for books. What is her opportunity cost of attending college for the year?

ANSWER: \$38,000 DIFFICULTY: Moderate

LEARNING OBJECTIVES: ECON.MANK.302 - Identify the opportunity cost of an action.

TOPICS: Economic thinking

Opportunity cost

KEYWORDS: BLOOM'S: Application
CUSTOM ID: 025.01 - SAE - MANK08

26. Melinda quits her job at a bank, which pays \$30,000 a year, to enroll in a two-year graduate program. Her annual school expenses are \$22,000 for tuition and fees and \$2,000 for books. What is her opportunity cost of attending the two-year graduate program?

ANSWER: \$108,000 DIFFICULTY: Challenging

LEARNING OBJECTIVES: ECON.MANK.302 - Identify the opportunity cost of an action.

TOPICS: Economic thinking

Opportunity cost

KEYWORDS: BLOOM'S: Analysis
CUSTOM ID: 026.01 - SAE - MANK08

27. What does the term "marginal change" mean?

ANSWER: A small incremental adjustment to a plan of action

DIFFICULTY: Easy

LEARNING OBJECTIVES: ECON.MANK.051 - Describe what it means to think at the margin.

KEYWORDS: BLOOM'S: Knowledge CUSTOM ID: 027.01 - SAE - MANK08

28. Rational people make decisions "at the margin" by comparing _____.

ANSWER: marginal costs and marginal benefits

DIFFICULTY: Easy

LEARNING OBJECTIVES: ECON.MANK.051 - Describe what it means to think at the margin.

KEYWORDS: BLOOM'S: Knowledge CUSTOM ID: 028.01 - SAE - MANK08

29. In a centrally-planned economy, economic activity is guided by _____.

ANSWER: the government DIFFICULTY: Challenging

LEARNING OBJECTIVES: ECON.MANK.218 - Given a scenario, identify the distribution system being used.

TOPICS: Economic thinking

KEYWORDS: BLOOM'S: Analysis

CUSTOM ID: 029.01 - SAE - MANK08

30. Explain how trade with other countries is beneficial.

ANSWER: Trade allows countries to specialize in what they do best, which increases total output.

DIFFICULTY: Moderate

LEARNING OBJECTIVES: ECON.MANK.011 - Apply basic principles about the international flow of goods

and capital.

TOPICS: International trade KEYWORDS: **BLOOM'S: Application CUSTOM ID:** 030.01 - SAE - MANK08

31. What are the two basic types of economies?

ANSWER: Centrally planned economies and market economies

DIFFICULTY: Easy

LEARNING OBJECTIVES: ECON.MANK.012 - Apply basic, economic principles of individual decision making

that determine how an economy generally works.

KEYWORDS: **BLOOM'S: Application** 031.01 - SAE - MANK08 **CUSTOM ID:**

32. What is the main difference between a centrally planned economy and a market economy?

In a market economy, decisions are guided by prices and individual self-interest. In a ANSWER:

centrally planned economy, economic activity is guided by the government.

DIFFICULTY: Moderate

LEARNING OBJECTIVES: ECON.MANK.012 - Apply basic, economic principles of individual decision making

that determine how an economy generally works.

KEYWORDS: **BLOOM'S: Application CUSTOM ID:** 032.01 - SAE - MANK08

33. Invisible hand is a term used by the economist to describe how the decisions of households and firms lead to

desirable market outcomes.

ANSWER: Adam Smith

DIFFICULTY: Easy

LEARNING OBJECTIVES: ECON.MANK.012 - Apply basic, economic principles of individual decision making

that determine how an economy generally works.

KEYWORDS: **BLOOM'S: Application CUSTOM ID:** 033.01 - SAE - MANK08

34. Economists use the term to refer to a situation in which the market on its own fails to produce an efficient

allocation of resources.

market failure ANSWER:

DIFFICULTY: Easy

LEARNING OBJECTIVES: ECON.MANK.014 - Assess a market's efficiency.

KEYWORDS: BLOOM'S: Knowledge **CUSTOM ID:** 034.01 - SAE - MANK08

35. What are the two possible causes of market failure?

ANSWER: Externality and market power

DIFFICULTY: Moderate

LEARNING OBJECTIVES: ECON.MANK.014 - Assess a market's efficiency.

KEYWORDS: **BLOOM'S: Application CUSTOM ID:** 035.01 - SAE - MANK08

36. Explain the concept of externality and give an example.

ANSWER: The impact of one person's actions on the well-being of a bystander; pollution DIFFICULTY: Moderate

LEARNING OBJECTIVES: ECON.MANK.097 - Examine the effects of an externality on a market.

KEYWORDS: BLOOM'S: Application CUSTOM ID: 036.01 - SAE - MANK08

37. What are the two reasons for the government to intervene in a market?

ANSWER: To promote efficiency and equality

DIFFICULTY: Moderate

LEARNING OBJECTIVES: ECON.MANK.012 - Apply basic, economic principles of individual decision making

that determine how an economy generally works.

KEYWORDS: BLOOM'S: Application CUSTOM ID: 037.01 - SAE - MANK08

38. What does the "invisible hand" refers to?

ANSWER: How the decisions of self-interested households and firms lead to desirable market

outcomes.

DIFFICULTY: Easy

LEARNING OBJECTIVES: ECON.MANK.012 - Apply basic, economic principles of individual decision making

that determine how an economy generally works.

TOPICS: Economic thinking

Invisible hand principle

KEYWORDS: BLOOM'S: Knowledge CUSTOM ID: 038.01 - SAE - MANK08

39. Invisible hand is a term used by the economist _____ in his 1776 book An Inquiry into the Nature and Causes of the

Wealth of Nations.

ANSWER: Adam Smith

DIFFICULTY: Easy

LEARNING OBJECTIVES: ECON.MANK.012 - Apply basic, economic principles of individual decision making

that determine how an economy generally works.

TOPICS: Economic thinking

Invisible hand principle

KEYWORDS: BLOOM'S: Knowledge CUSTOM ID: 039.01 - SAE - MANK08

40. What do prices reflect in a market economy?

ANSWER: The value of a good to society and the cost to society of making the good

DIFFICULTY: Easy

LEARNING OBJECTIVES: ECON.MANK.012 - Apply basic, economic principles of individual decision making

that determine how an economy generally works.

TOPICS: Economic thinking
KEYWORDS: BLOOM'S: Knowledge
CUSTOM ID: 040.01 - SAE - MANK08

41. Explain the concept of market failure.

ANSWER: Market failure is a situation in which the market on its own fails to produce an efficient

allocation of resources.

DIFFICULTY: Easy

LEARNING OBJECTIVES:	ECON.MANK.014 - Assess a market's efficiency.
KEYWORDS:	BLOOM'S: Knowledge
CUSTOM ID:	041.01 - SAE - MANK08
42. Economists use the term _ influence on market prices.	to refer to the ability of a single person (or a small group) to have a substantial
ANSWER:	market power
DIFFICULTY:	Easy
LEARNING OBJECTIVES:	ECON.MANK.012 - Apply basic, economic principles of individual decision making that determine how an economy generally works.
KEYWORDS:	BLOOM'S: Knowledge
CUSTOM ID:	042.01 - SAE - MANK08
43. Give an example of government intervention that is intended to reduce an externality.	
ANSWER:	Laws that restrict the smoking of cigarettes in public places
DIFFICULTY:	Moderate
LEARNING OBJECTIVES:	ECON.MANK.097 - Examine the effects of an externality on a market.
KEYWORDS:	BLOOM'S: Application
CUSTOM ID:	043.01 - SAE - MANK08
	nment intervention that is intended to improve equality.
ANSWER:	The income tax; the welfare system
DIFFICULTY:	Moderate
LEARNING OBJECTIVES:	ECON.MANK.012 - Apply basic, economic principles of individual decision making that determine how an economy generally works.
KEYWORDS:	BLOOM'S: Application
CUSTOM ID:	044.01 - SAE - MANK08
45. Economists use the term _	
ANSWER:	Inflation
DIFFICULTY:	Easy
LEARNING OBJECTIVES:	ECON.MANK.010 - Analyze the relationship between money growth and inflation.
TOPICS:	Price levels Inflation
KEYWORDS:	BLOOM'S: Knowledge
CUSTOM ID:	045.01 - SAE - MANK08
46. In the short run, an increase in the money supply is likely to lead to inflation and unemployment. ANSWER: higher; lower	
DIFFICULTY:	Moderate
	ECON.MANK.010 - Analyze the relationship between money growth and inflation.
TOPICS:	Price levels Inflation
KEYWORDS:	BLOOM'S: Application
CUSTOM ID:	046.01 - SAE - MANK08
47. Economists use the term _	to refer to fluctuations in economic activity, such as employment and production.

ANSWER: business cycle

DIFFICULTY: Easy

LEARNING OBJECTIVES: ECON.MANK.007 - Analyze the factors that affect a country's growth.

TOPICS: Business cycles

KEYWORDS: BLOOM'S: Knowledge CUSTOM ID: 047.01 - SAE - MANK08

48. Consider two countries, Muria and Zenya. In Muria total annual output is worth \$800 million and people work 40 million hours. In Zenya total annual output is worth \$900 million and people work 50 million hours. In which country is productivity higher?

ANSWER: In Muria

DIFFICULTY: Moderate

LEARNING OBJECTIVES: ECON.MANK.007 - Analyze the factors that affect a country's growth.

TOPICS: Economic growth

Productivity

KEYWORDS: BLOOM'S: Analysis
CUSTOM ID: 048.01 - SAE - MANK08

49. Suppose that in Germany total annual output is worth \$600 million and people work 40 million hours. In France total annual output is worth \$700 million and people work 50 million hours. In which country do people enjoy a higher standard of living?

ANSWER: In Germany. Almost all variation in the standard of living across countries is due to

differences in productivity.

DIFFICULTY: Moderate

LEARNING OBJECTIVES: ECON.MANK.007 - Analyze the factors that affect a country's growth.

TOPICS: Economic growth

Productivity

KEYWORDS: BLOOM'S: Analysis

CUSTOM ID: 049.01 - SAE - MANK08

50. What are the two short-run effects of increasing the quantity of nation's money?

ANSWER: Higher inflation and lower unemployment

DIFFICULTY: Moderate

LEARNING OBJECTIVES: ECON.MANK.010 - Analyze the relationship between money growth and inflation.

TOPICS: Price levels

Inflation

KEYWORDS: BLOOM'S: Application
CUSTOM ID: 050.01 - SAE - MANK08

51. How does the study of economics depend upon the phenomenon of scarcity?

ANSWER: Because economics is the study of how society allocates its scarce resources, if there were

no scarcity, there would be no need for economics. Everyone could have all the goods and services they wanted. No one would have to make decisions based on tradeoffs, because there would be no opportunity cost associated with the decision. (It is difficult to conceive

of a situation where time is not scarce, however).

DIFFICULTY: Moderate

LEARNING OBJECTIVES: ECON.MANK.012 - Apply basic, economic principles of individual decision making

that determine how an economy generally works.

TOPICS: Economic thinking

Scarcity

KEYWORDS: BLOOM'S: Application CUSTOM ID: 051.01 - SAE - MANK08

52. One tradeoff society faces is between efficiency and equality. Define each term. If the U.S. government redistributes income from the rich to the poor, explain how this action affects equality as well as efficiency in the economy.

ANSWER: Efficiency is the property of society getting the most it can from its scarce resources.

Equality is defined as the property of distributing economic prosperity evenly among the members of society. Often, these two goals conflict. When the government redistributes income from the rich to the poor, it reduces the reward for working hard. Fewer goods and services are produced and the economic pie gets smaller. When the government tries to cut the economic pie into more equal slices, the pie gets smaller. Policies aimed at achieving a more equal distribution of economic well-being, such as the welfare system, try to help those members of society who are most in need. The individual income tax asks the financially successful to contribute more than others to support the government.

DIFFICULTY: Moderate

LEARNING OBJECTIVES: ECON.MANK.012 - Apply basic, economic principles of individual decision making

that determine how an economy generally works.

TOPICS: Economic thinking

Efficiency

KEYWORDS: BLOOM'S: Comprehension CUSTOM ID: 052.01 - SAE - MANK08

53. Define opportunity cost. What is the opportunity cost to you of attending college? What was your opportunity cost of coming to class today?

ANSWER: Whatever must be given up to obtain some item it its opportunity cost. Basically, this

would be a person's second choice. The opportunity cost of a person attending college is the value of the best alternative use of that person's time, as well as the additional costs the person incurs by making the choice to attend college. For most students this would be the income the student gives up by not working plus the cost of tuition and books, and any other costs they incur by attending college that they would not incur if they chose not to attend college. A student's opportunity cost of coming to class was the value of the best opportunity the student gave up. (For most students, that seems to be sleep.)

DIFFICULTY: Moderate

LEARNING OBJECTIVES: ECON.MANK.302 - Identify the opportunity cost of an action.

TOPICS: Economic thinking

Opportunity cost

KEYWORDS: BLOOM'S: Comprehension CUSTOM ID: 053.01 - SAE - MANK08

54. With the understanding that people respond to incentives, outline the possible outcome for teachers if the K-12 school year is extended to 11 months per year instead of the existing 9 months per year.

ANSWER: The concept of working longer per year would be perceived by many teachers as a definite

increase in the cost of teaching. Even with additional compensation, many teachers look at summers off as a major benefit of the education profession. If this benefit were eliminated or diminished, some teachers may perceive that the marginal cost of teaching would now

be greater than the marginal benefit and would choose to leave teaching.

DIFFICULTY: Challenging

LEARNING OBJECTIVES: ECON.MANK.012 - Apply basic, economic principles of individual decision making

that determine how an economy generally works.

TOPICS: Economic thinking

Incentives

KEYWORDS: BLOOM'S: Analysis
CUSTOM ID: 054.01 - SAE - MANK08

55. Under what conditions might government intervention in a market economy improve the economy's performance?

ANSWER: If there is a market failure, such as an externality or monopoly, government regulation

might improve the well-being of society by promoting efficiency. If the distribution of income or wealth is considered to be unfair by society, government intervention might

achieve a more equal distribution of economic well-being.

DIFFICULTY: Moderate

LEARNING OBJECTIVES: ECON.MANK.014 - Assess a market's efficiency.

TOPICS: Economic thinking
KEYWORDS: BLOOM'S: Application
CUSTOM ID: 055.01 - SAE - MANK08

56. Explain how an attempt by the government to lower inflation could cause unemployment to increase in the short-run.

ANSWER: To lower inflation, the government may choose to reduce the money supply in the

economy. When the money supply is reduced, prices don't adjust immediately. Lower spending, combined with prices that are too high, reduces sales and causes workers to be

laid off. Hence, the lower price level is associated with higher unemployment.

DIFFICULTY: Moderate

LEARNING OBJECTIVES: ECON.MANK.102 - Examine the trade-off between inflation and unemployment.

TOPICS: Price levels

Inflation

KEYWORDS: BLOOM'S: Application CUSTOM ID: 056.01 - SAE - MANK08

- 1. Which of the following is *not* correct?
 - a. Economists use some familiar words in specialized ways.
 - b. Economics has its own language and its own way of thinking, but few other fields of study do.
 - c. Supply, demand, elasticity, comparative advantage, consumer surplus, and deadweight loss are all terms that are part of the economist's language.
 - d. The value of the economist's language lies in its ability to provide you with a new and useful way of thinking about the world in which you live.

ANSWER: b

DIFFICULTY: Moderate

LEARNING OBJECTIVES: ECON.MANK.012 - Apply basic, economic principles of individual decision making

that determine how an economy generally works.

TOPICS: Economic thinking

KEYWORDS: BLOOM'S: Comprehension CUSTOM ID: 001.02.0 - MC - MANK08

- 2. Economists use some familiar terms in specialized ways
 - a. to make the subject sound more complex than it is.
 - b. because every respectable field of study has its own language.
 - c. to provide a new and useful way of thinking about the world.
 - d. because it was too difficult to come up with new terms.

ANSWER: c
DIFFICULTY: Easy

LEARNING OBJECTIVES: ECON.MANK.024 - Classify the different functions an economist may serve.

TOPICS: Economic thinking

KEYWORDS: BLOOM'S: Comprehension CUSTOM ID: 002.02.0 - MC - MANK08

- 3. The language of economics is
 - a. needlessly arcane.
 - b. valuable because it provides a new and useful way of learning about the world.
 - c. easy to learn within a day.
 - d. unnecessary to learn for a thorough understanding of economics.

ANSWER: b
DIFFICULTY: Easy

LEARNING OBJECTIVES: ECON.MANK.012 - Apply basic, economic principles of individual decision making

that determine how an economy generally works.

TOPICS: Economic thinking

KEYWORDS: BLOOM'S: Comprehension CUSTOM ID: 003.02.0 - MC - MANK08

- 4. Studying which of the following is helpful in learning to think like an economist?
 - a. theory.
 - b. case studies.
 - c. examples of economics in the news.
 - d. all of the above.

ANSWER: d

DIFFICULTY: Easy

LEARNING OBJECTIVES: ECON.MANK.024 - Classify the different functions an economist may serve.

TOPICS: Economic thinking
KEYWORDS: BLOOM'S: Knowledge
CUSTOM ID: 004.02.0 - MC - MANK08

- 1. Economists, like mathematicians, physicists, and biologists,
 - a. make use of the scientific method.
 - b. try to address their subject with a scientist's objectivity.
 - c. devise theories, collect data, and then analyze these data in an attempt to verify or refute their theories.
 - d. All of the above are correct.

ANSWER: d

DIFFICULTY: Moderate

LEARNING OBJECTIVES: ECON.MANK.024 - Classify the different functions an economist may serve.

TOPICS: Economic thinking

KEYWORDS: BLOOM'S: Comprehension CUSTOM ID: 001.02.1 - MC - MANK08

- 2. The essence of science is
 - a. the laboratory experiment.
 - b. the scientific method.
 - c. the study of nature, but not the study of society.
 - d. All of the above are correct.

ANSWER: b
DIFFICULTY: Easy

LEARNING OBJECTIVES: ECON.MANK.024 - Classify the different functions an economist may serve.

KEYWORDS: BLOOM'S: Knowledge CUSTOM ID: 002.02.1 - MC - MANK08

- 3. The scientific method is
 - a. the use of modern technology to understand the way the world works.
 - b. the use of controlled laboratory experiments to understand the way the world works.
 - c. the dispassionate development and testing of theories about how the world works.
 - d. the search for evidence to support preconceived theories about how the world works.

ANSWER: c
DIFFICULTY: Easy

LEARNING OBJECTIVES: ECON.MANK.024 - Classify the different functions an economist may serve.

KEYWORDS: BLOOM'S: Knowledge CUSTOM ID: 003.02.1 - MC - MANK08

- 4. The scientific method is applicable to studying
 - a. natural sciences, but not social sciences.
 - b. social sciences, but not natural sciences.
 - c. both natural sciences and social sciences.
 - d. None of the above is correct.

ANSWER: c

DIFFICULTY: Moderate

LEARNING OBJECTIVES: ECON.MANK.024 - Classify the different functions an economist may serve.

KEYWORDS: BLOOM'S: Comprehension CUSTOM ID: 004.02.1 - MC - MANK08

5. Who said, "The whole of science is nothing more than the refinement of everyday thinking"?

- a. Isaac Newton
- b. Albert Einstein
- c. Adam Smith
- d. Benjamin Franklin

ANSWER: b
DIFFICULTY: Easy

LEARNING OBJECTIVES: ECON.MANK.024 - Classify the different functions an economist may serve.

KEYWORDS: BLOOM'S: Knowledge CUSTOM ID: 005.02.1 - MC - MANK08

- 6. Albert Einstein once made the following observation about science:
 - a. "The whole of science is nothing more than the refinement of everyday thinking."
 - b. "The whole of science is nothing more than an interesting intellectual exercise."
 - c. "In order to understand science, one must rely solely on abstraction."
 - d. "In order to understand science, one must transcend everyday thinking."

ANSWER: a

DIFFICULTY: Easy

LEARNING OBJECTIVES: ECON.MANK.024 - Classify the different functions an economist may serve.

KEYWORDS: BLOOM'S: Knowledge CUSTOM ID: 006.02.1 - MC - MANK08

- 7. Sir Isaac Newton's development of the theory of gravity after observing an apple fall from a tree is an example of
 - a. a controlled experiment that lead to the formulation of a scientific theory.
 - b. being in the right place at the right time.
 - c. an idea whose time had come.
 - d. the interplay between observation and theory in science.

ANSWER: d

DIFFICULTY: Moderate

LEARNING OBJECTIVES: ECON.MANK.024 - Classify the different functions an economist may serve.

KEYWORDS: BLOOM'S: Comprehension CUSTOM ID: 007.02.1 - MC - MANK08

- 8. Which of the following steps does an economist take when studying the economy?
 - a. devise theories
 - b. collect data
 - c. analyze data
 - d. All of the above are correct.

ANSWER: d
DIFFICULTY: Easy

LEARNING OBJECTIVES: ECON.MANK.024 - Classify the different functions an economist may serve.

TOPICS: Economic thinking

KEYWORDS: BLOOM'S: Comprehension CUSTOM ID: 008.02.1 - MC - MANK08

- 9. Which of the following is an example of using the scientific method with a natural experiment?
 - a. measuring how long it takes a marble to fall from a ten story building

b. comparing plant growth with and without a soil additive

- c. tracking the price of oil when a war in the Middle East interrupts the flow of crude oil
- d. observing the reaction when two chemicals are mixed together

ANSWER: c
DIFFICULTY: Easy

LEARNING OBJECTIVES: ECON.MANK.024 - Classify the different functions an economist may serve.

KEYWORDS: BLOOM'S: Application CUSTOM ID: 009.02.1 - MC - MANK08

- 10. The goal of an economist who formulates new theories is to
 - a. provide an interesting framework of analysis, whether or not the framework turns out to be of much use in understanding how the world works.
 - b. provoke stimulating debate in scientific journals.
 - c. contribute to an understanding of how the world works.
 - d. demonstrate that economists, like other scientists, can formulate testable theories.

ANSWER: c

DIFFICULTY: Moderate

LEARNING OBJECTIVES: ECON.MANK.024 - Classify the different functions an economist may serve.

TOPICS: Economic thinking

KEYWORDS: BLOOM'S: Comprehension CUSTOM ID: 010.02.1 - MC - MANK08

- 11. Suppose an economist develops a theory that higher food prices arise from higher gas prices. According to the scientific method, which of the following is the economist's next step?
 - a. Collect and analyze data.
 - b. Go to a laboratory and generate data to test the theory.
 - c. Publish the theory without testing it.
 - d. Consult with other economists to see they agree with the theory.

ANSWER: a

DIFFICULTY: Easy

LEARNING OBJECTIVES: ECON.MANK.024 - Classify the different functions an economist may serve.

KEYWORDS: BLOOM'S: Application
CUSTOM ID: 011.02.1 - MC - MANK08

- 12. Which of the following statements applies to economics, as well as to other sciences such as physics?
 - a. Experiments are considered valid only when they are conducted in a laboratory.
 - b. Good theories do not need to be tested.
 - c. Real-world observations often lead to theories.
 - d. Economics, as well as other sciences, is concerned primarily with abstract concepts.

ANSWER: c

DIFFICULTY: Moderate

LEARNING OBJECTIVES: ECON.MANK.012 - Apply basic, economic principles of individual decision making

that determine how an economy generally works.

KEYWORDS: BLOOM'S: Comprehension CUSTOM ID: 012.02.1 - MC - MANK08

- 13. With respect to how economists study the economy, which of the following statements is most accurate?
 - a. Economists study the past, but they do not try to predict the future.
 - b. Economists use "rules of thumb" to predict the future.
 - c. Economists devise theories, collect data, and analyze the data to test the theories.
 - d. Economists use controlled experiments in much the same way that biologists and physicists do.

ANSWER: c

DIFFICULTY: Moderate

LEARNING OBJECTIVES: ECON.MANK.024 - Classify the different functions an economist may serve.

TOPICS: Economic thinking

KEYWORDS: BLOOM'S: Comprehension CUSTOM ID: 013.02.1 - MC - MANK08

- 14. Economists face an obstacle that many other scientists do not face. What is that obstacle?
 - a. It is often difficult to formulate theories in economics.
 - b. It is often impractical to perform experiments in economics.
 - c. Economics cannot be addressed objectively; it must be addressed subjectively.
 - d. The scientific method cannot be applied to the study of economics.

ANSWER: b

DIFFICULTY: Moderate

LEARNING OBJECTIVES: ECON.MANK.024 - Classify the different functions an economist may serve.

KEYWORDS: BLOOM'S: Comprehension CUSTOM ID: 014.02.1 - MC - MANK08

- 15. In conducting their research, economists face an obstacle that not all scientists face; specifically, in economics, it is often impractical to
 - a. make use of theory and observation.
 - b. rely upon the scientific method.
 - c. conduct laboratory experiments.
 - d. find articles or books that were written before 1900.

ANSWER: c

DIFFICULTY: Moderate

LEARNING OBJECTIVES: ECON.MANK.024 - Classify the different functions an economist may serve.

KEYWORDS: BLOOM'S: Comprehension CUSTOM ID: 015.02.1 - MC - MANK08

- 16. The use of theory and observation is more difficult in economics than in sciences such as physics due to the difficulty in
 - a. performing an experiment in an economic system.
 - b. applying mathematical methods to economic analysis.
 - c. analyzing available data.
 - d. formulating theories about economic events.

ANSWER: a

DIFFICULTY: Moderate

LEARNING OBJECTIVES: ECON.MANK.024 - Classify the different functions an economist may serve.

KEYWORDS: BLOOM'S: Comprehension CUSTOM ID: 016.02.1 - MC - MANK08

- 17. Which of the following statements is (are) correct?
 - a. Relative to some other scientists, economists find it more difficult to conduct experiments.
 - b. Theory and observation are important in economics as well as in other sciences.
 - c. To obtain data, economists often rely upon the natural experiments offered by history.
 - d. All of the above are correct.

ANSWER: d

DIFFICULTY: Moderate

LEARNING OBJECTIVES: ECON.MANK.024 - Classify the different functions an economist may serve.

KEYWORDS: BLOOM'S: Comprehension CUSTOM ID: 017.02.1 - MC - MANK08

- 18. Because it is difficult for economists to use experiments to generate data, they generally must
 - a. do without data.
 - b. substitute assumptions for data when data are unavailable.
 - c. rely upon hypothetical data that were previously concocted by other economists.
 - d. use whatever data the world gives them.

ANSWER: d

DIFFICULTY: Moderate

LEARNING OBJECTIVES: ECON.MANK.024 - Classify the different functions an economist may serve.

TOPICS: Economic thinking

KEYWORDS: BLOOM'S: Comprehension CUSTOM ID: 018.02.1 - MC - MANK08

- 19. Which of the following statements is correct?
 - a. Economists almost always find it easy to conduct experiments in order to test their theories.
 - b. Economics is not a true science because economists are not usually allowed to conduct experiments to test their theories.
 - c. Economics is a social science rather than a true science because it cannot employ the scientific method.
 - d. Economists are usually not able to conduct experiments, so they must rely on natural experiments offered by history.

ANSWER: d

DIFFICULTY: Moderate

LEARNING OBJECTIVES: ECON.MANK.024 - Classify the different functions an economist may serve.

TOPICS: Economic thinking

KEYWORDS: BLOOM'S: Comprehension CUSTOM ID: 019.02.1 - MC - MANK08

- 20. Instead of conducting laboratory experiments to generate data to test their theories, economists often
 - a. ask winners of the Nobel Prize in Economics to evaluate their theories.
 - b. argue that data is impossible to collect in economics.
 - c. gather data from historical episodes of economic change.
 - d. assume that data would support their theories.

ANSWER: c

DIFFICULTY: Moderate

LEARNING OBJECTIVES: ECON.MANK.024 - Classify the different functions an economist may serve.

TOPICS: Economic thinking

KEYWORDS: BLOOM'S: Comprehension CUSTOM ID: 020.02.1 - MC - MANK08

- 21. The most common data for testing economic theories come from
 - a. carefully controlled and conducted laboratory experiments.
 - b. computer models of economies.
 - c. historical episodes of economic change.
 - d. centrally planned economies.

ANSWER: c

DIFFICULTY: Moderate

LEARNING OBJECTIVES: ECON.MANK.024 - Classify the different functions an economist may serve.

TOPICS: Economic thinking

KEYWORDS: BLOOM'S: Comprehension CUSTOM ID: 021.02.1 - MC - MANK08

- 22. In conducting their research, economists often substitute historical events and historical episodes for
 - a. theories and observations.
 - b. laboratory experiments.
 - c. models.
 - d. assumptions.

ANSWER: b

DIFFICULTY: Moderate

LEARNING OBJECTIVES: ECON.MANK.024 - Classify the different functions an economist may serve.

TOPICS: Economic thinking

KEYWORDS: BLOOM'S: Comprehension CUSTOM ID: 022.02.1 - MC - MANK08

- 23. For economists, substitutes for laboratory experiments often come in the form of
 - a. natural experiments offered by history.
 - b. untested theories.
 - c. "rules of thumb" and other such conveniences.
 - d. reliance upon the wisdom of elders in the economics profession.

ANSWER: a

DIFFICULTY: Moderate

LEARNING OBJECTIVES: ECON.MANK.024 - Classify the different functions an economist may serve.

TOPICS: Economic thinking

KEYWORDS: BLOOM'S: Comprehension CUSTOM ID: 023.02.1 - MC - MANK08

- 24. Economists regard events from the past as
 - a. irrelevant, since history is unlikely to repeat itself.
 - b. of limited interest, since those events seldom provide any useful economic data.
 - c. interesting but not particularly valuable, since those events cannot be used to evaluate present-day economic theories.
 - d. interesting and valuable, since those events are capable of helping us to understand the past, the present, and

the future.

ANSWER: d

DIFFICULTY: Moderate

LEARNING OBJECTIVES: ECON.MANK.024 - Classify the different functions an economist may serve.

TOPICS: Economic thinking

KEYWORDS: BLOOM'S: Comprehension CUSTOM ID: 024.02.1 - MC - MANK08

- 25. For economists, historical episodes
 - a. are not worthy of study because they offer few insights into current economic events and problems.
 - b. are not worthy of study because laboratory experiments provide more reliable data.
 - c. are worthy of study because economists rely entirely on observation, rather than on theory.
 - d. are worthy of study because they serve as valuable substitutes for laboratory experiments.

ANSWER: d

DIFFICULTY: Moderate

LEARNING OBJECTIVES: ECON.MANK.024 - Classify the different functions an economist may serve.

TOPICS: Economic thinking

KEYWORDS: BLOOM'S: Comprehension CUSTOM ID: 025.02.1 - MC - MANK08

- 26. Historical episodes are
 - a. valuable to economists because they allow economists to see how the science of economics has evolved.
 - b. valuable to economists because they allow economists to evaluate economic theories.
 - c. not of concern to economists because economics is about predicting the future, not dwelling on the past.
 - d. not of concern to economists because the exact circumstances of historical episodes are unlikely to be observed again.

ANSWER: b

DIFFICULTY: Moderate

LEARNING OBJECTIVES: ECON.MANK.024 - Classify the different functions an economist may serve.

TOPICS: Economic thinking

KEYWORDS: BLOOM'S: Comprehension CUSTOM ID: 026.02.1 - MC - MANK08

- 27. One thing economists do to help them understand how the real world works is
 - a. make assumptions.
 - b. ignore the past.
 - c. try to capture every aspect of the real world in the models they construct.
 - d. All of the above are correct.

ANSWER: a

DIFFICULTY: Moderate

LEARNING OBJECTIVES: ECON.MANK.024 - Classify the different functions an economist may serve.

TOPICS: Economic thinking

KEYWORDS: BLOOM'S: Comprehension CUSTOM ID: 027.02.1 - MC - MANK08

28. Which of the following is *not* an example of a natural experiment an economist might use to evaluate a theory?

- a. Transit ridership increased in Atlanta following an increase in gas prices.
- b. Federal tax revenue increased following a decrease in the tax rate.
- c. Students in a principles of microeconomics course are asked to play a game with classmates to determine what decisions they make under certain circumstances.
- d. Following the imposition of austerity measures, the growth rate of the economy in Greece slowed.

ANSWER:

DIFFICULTY: Moderate

LEARNING OBJECTIVES: ECON.MANK.024 - Classify the different functions an economist may serve.

TOPICS: Economic thinking

KEYWORDS: BLOOM'S: Application

CUSTOM ID: 028.02.1 - MC - MANK08

- 29. Economists make assumptions to
 - a. mimic the methodologies employed by other scientists.
 - b. minimize the number of experiments that yield no useful data.
 - c. minimize the likelihood that some aspect of the problem at hand is being overlooked.
 - d. focus their thinking on the essence of the problem at hand.

ANSWER: d

DIFFICULTY: Moderate

LEARNING OBJECTIVES: ECON.MANK.024 - Classify the different functions an economist may serve.

TOPICS: Economic thinking

KEYWORDS: BLOOM'S: Comprehension CUSTOM ID: 029.02.1 - MC - MANK08

- 30. Economists make use of assumptions, some of which are unrealistic, for the purpose of
 - a. teaching economics to people who have never before studied economics.
 - b. advancing their political agendas.
 - c. developing models when the scientific method cannot be used.
 - d. focusing their thinking.

ANSWER: d

DIFFICULTY: Moderate

LEARNING OBJECTIVES: ECON.MANK.024 - Classify the different functions an economist may serve.

TOPICS: Economic thinking

KEYWORDS: BLOOM'S: Comprehension CUSTOM ID: 030.02.1 - MC - MANK08

- 31. For an economist, the idea of making assumptions is regarded generally as a
 - a. bad idea, since doing so leads to the omission of important ideas and variables from economic models.
 - b. bad idea, since doing so invariably leads to data-collection problems.
 - c. good idea, since doing so helps to simplify the complex world and make it easier to understand.
 - d. good idea, since economic analysis without assumptions leads to complicated results that the general public finds hard to understand.

ANSWER: c

DIFFICULTY: Moderate

LEARNING OBJECTIVES: ECON.MANK.024 - Classify the different functions an economist may serve.

TOPICS: Economic thinking

KEYWORDS: BLOOM'S: Comprehension CUSTOM ID: 031.02.1 - MC - MANK08

- 32. Economists make assumptions to
 - a. provide issues for political discussion.
 - b. make a complex world easier to understand.
 - c. make it easier to teach economic concepts and analysis.
 - d. create policy alternatives that are incomplete or subject to criticism.

ANSWER: b

DIFFICULTY: Moderate

LEARNING OBJECTIVES: ECON.MANK.024 - Classify the different functions an economist may serve.

TOPICS: Economic thinking

KEYWORDS: BLOOM'S: Knowledge

CUSTOM ID: 032.02.1 - MC - MANK08

- 33. A circular-flow model and production possibilities frontier are similar in that
 - a. neither allows economic analysis to occur.
 - b. neither can be represented visually on a graph.
 - c. both make use of assumptions.
 - d. both make use of complex equations to arrive at solutions.

ANSWER:

DIFFICULTY: Challenging

LEARNING OBJECTIVES: ECON.MANK.012 - Apply basic, economic principles of individual decision making

that determine how an economy generally works.

TOPICS: Economic thinking

KEYWORDS: BLOOM'S: Comprehension 033.02.1 - MC - MANK08

- 34. An economic theory about international trade that is based on the assumption that there are only two countries trading two goods
 - a. is useless, since the real world has many countries trading many goods.
 - b. can be useful only in situations involving two countries and two goods.
 - c. can be useful in the classroom, but is useless in the real world.
 - d. can be useful in helping economists understand the complex world of international trade involving many countries and many goods.

ANSWER: d

DIFFICULTY: Moderate

LEARNING OBJECTIVES: ECON.MANK.012 - Apply basic, economic principles of individual decision making

that determine how an economy generally works.

TOPICS: Economic thinking

KEYWORDS: BLOOM'S: Comprehension CUSTOM ID: 034.02.1 - MC - MANK08

- 35. The art in scientific thinking -- whether in chemistry, economics, or biology -- is
 - a. the design and implementation of laboratory experiments.
 - b. knowing when to stop collecting data and when to start analyzing the data.
 - c. deciding which assumptions to make.

d. being able to mathematically model natural phenomena.

ANSWER: c
DIFFICULTY: Easy

LEARNING OBJECTIVES: ECON.MANK.024 - Classify the different functions an economist may serve.

KEYWORDS: BLOOM'S: Knowledge CUSTOM ID: 035.02.1 - MC - MANK08

- 36. The art in scientific thinking is
 - a. finding the right problem to study.
 - b. deciding which assumptions to make.
 - c. the ability to make an abstract subject easy to understand.
 - d. not something in which economists have to be skilled.

ANSWER: b
DIFFICULTY: Easy

LEARNING OBJECTIVES: ECON.MANK.024 - Classify the different functions an economist may serve.

KEYWORDS: BLOOM'S: Knowledge CUSTOM ID: 036.02.1 - MC - MANK08

- 37. The decision of which assumptions to make is
 - a. an easy decision for an economist, but a difficult decision for a physicist or a chemist.
 - b. not a particularly important decision for an economist.
 - c. usually regarded as an art in scientific thinking.
 - d. usually regarded as the easiest part of the scientific method.

ANSWER:

DIFFICULTY: Moderate

LEARNING OBJECTIVES: ECON.MANK.024 - Classify the different functions an economist may serve.

KEYWORDS: BLOOM'S: Comprehension CUSTOM ID: 037.02.1 - MC - MANK08

- 38. An example of a price that changes only infrequently is the price of
 - a. stocks on the New York Stock Exchange.
 - b. crude oil.
 - c. residential real estate.
 - d. magazines sold at newsstands.

ANSWER: d
DIFFICULTY: Easy

LEARNING OBJECTIVES: ECON.MANK.012 - Apply basic, economic principles of individual decision making

that determine how an economy generally works.

KEYWORDS: BLOOM'S: Knowledge CUSTOM ID: 038.02.1 - MC - MANK08

- 39. When studying the effects of public policy changes, economists
 - a. always refrain from making assumptions.
 - b. sometimes make different assumptions about the short run and the long run.
 - c. consider only the direct effects of those policy changes and not the indirect effects.
 - d. consider only the short-run effects of those policy changes and not the long-run effects.

ANSWER: b

DIFFICULTY: Moderate

LEARNING OBJECTIVES: ECON.MANK.024 - Classify the different functions an economist may serve.

TOPICS: Economic thinking

KEYWORDS: BLOOM'S: Comprehension CUSTOM ID: 039.02.1 - MC - MANK08

- 40. When studying the effects of changes in public policy, economists believe that
 - a. it is important to distinguish between the short run and the long run.
 - b. the assumptions used in studying those effects should be the same for the short run as for the long run.
 - c. the short-run effects of those changes are always more beneficial to society than are the long-run effects.
 - d. the long-run effects of those changes are always more beneficial to society than are the short-run effects.

ANSWER: a

DIFFICULTY: Moderate

LEARNING OBJECTIVES: ECON.MANK.024 - Classify the different functions an economist may serve.

TOPICS: Economic thinking

KEYWORDS: BLOOM'S: Comprehension CUSTOM ID: 040.02.1 - MC - MANK08

- 41. A model can be accurately described as a
 - a. theoretical abstraction with very little value.
 - b. device that is useful only to the people who created it.
 - c. realistic and carefully constructed theory.
 - d. simplification of reality.

ANSWER:

DIFFICULTY: Moderate

LEARNING OBJECTIVES: ECON.MANK.012 - Apply basic, economic principles of individual decision making

that determine how an economy generally works.

KEYWORDS: BLOOM'S: Comprehension CUSTOM ID: 041.02.1 - MC - MANK08

- 42. Which of the following statements about models is correct?
 - a. The more details a model includes, the better the model.
 - b. Models assume away irrelevant details.
 - c. Models cannot be used to explain how the economy functions.
 - d. Models cannot be used to make predictions.

ANSWER: b

DIFFICULTY: Moderate

LEARNING OBJECTIVES: ECON.MANK.012 - Apply basic, economic principles of individual decision making

that determine how an economy generally works.

KEYWORDS: BLOOM'S: Comprehension CUSTOM ID: 042.02.1 - MC - MANK08

- 43. In building economic models, economists often omit
 - a. assumptions.
 - b. theories.

c. details.

d. equations.

ANSWER: c

DIFFICULTY: Moderate

LEARNING OBJECTIVES: ECON.MANK.012 - Apply basic, economic principles of individual decision making

that determine how an economy generally works.

KEYWORDS: BLOOM'S: Comprehension CUSTOM ID: 043.02.1 - MC - MANK08

- 44. Which of the following statements about economic models is correct?
 - a. Economic models are built to mirror reality exactly.
 - b. Economic models are useful, but they should not be used for the purpose of improving public policies.
 - c. Because economic models omit many details, they allow us to see what is truly important.
 - d. Economic models seldom incorporate equations or diagrams.

ANSWER: c

DIFFICULTY: Moderate

LEARNING OBJECTIVES: ECON.MANK.012 - Apply basic, economic principles of individual decision making

that determine how an economy generally works.

KEYWORDS: BLOOM'S: Comprehension CUSTOM ID: 044.02.1 - MC - MANK08

- 45. Economic models
 - a. cannot be useful if they are based on false assumptions.
 - b. were once thought to be useful, but that is no longer true.
 - c. must incorporate all aspects of the economy if they are to be useful.
 - d. can be useful, even if they are not particularly realistic.

ANSWER: d

DIFFICULTY: Moderate

LEARNING OBJECTIVES: ECON.MANK.012 - Apply basic, economic principles of individual decision making

that determine how an economy generally works.

KEYWORDS: BLOOM'S: Comprehension CUSTOM ID: 045.02.1 - MC - MANK08

- 46. Which of the following is *not* correct about most economic models?
 - a. They are composed of equations and diagrams.
 - b. They contribute very little to economists' understanding of the real world.
 - c. They omit many features of the real-world economy.
 - d. In constructing models, economists make assumptions.

ANSWER: b

DIFFICULTY: Moderate

LEARNING OBJECTIVES: ECON.MANK.012 - Apply basic, economic principles of individual decision making

that determine how an economy generally works.

KEYWORDS: BLOOM'S: Comprehension CUSTOM ID: 046.02.1 - MC - MANK08

47. Economic models

a. are constructed to mirror reality as closely as possible, and in this respect economic models are no different

from other scientific models.

- b. are constructed to mirror reality as closely as possible, and in this respect economic models are very different from other scientific models.
- c. are simplifications of reality, and in this respect economic models are no different from other scientific models.
- d. are simplifications of reality, and in this respect economic models are very different from other scientific models.

ANSWER: c

DIFFICULTY: Moderate

LEARNING OBJECTIVES: ECON.MANK.012 - Apply basic, economic principles of individual decision making

that determine how an economy generally works.

KEYWORDS: BLOOM'S: Comprehension CUSTOM ID: 047.02.1 - MC - MANK08

- 48. Economic models
 - a. are not useful because they omit many real-world details.
 - b. are usually composed of diagrams and equations.
 - c. are useful because they do not omit any real-world details.
 - d. are usually plastic representations of the economy.

ANSWER: b
DIFFICULTY: Easy

LEARNING OBJECTIVES: ECON.MANK.012 - Apply basic, economic principles of individual decision making

that determine how an economy generally works.

KEYWORDS: BLOOM'S: Knowledge CUSTOM ID: 048.02.1 - MC - MANK08

- 49. Just like models constructed in other areas of science, economic models
 - a. incorporate assumptions that contradict reality.
 - b. incorporate all details of the real world.
 - c. complicate reality.
 - d. avoid the use of diagrams and equations.

ANSWER: a

DIFFICULTY: Moderate

LEARNING OBJECTIVES: ECON.MANK.012 - Apply basic, economic principles of individual decision making

that determine how an economy generally works.

KEYWORDS: BLOOM'S: Comprehension CUSTOM ID: 049.02.1 - MC - MANK08

- 50. Which types of models are built with assumptions?
 - a. economic models, but not models in other disciplines such as physics and biology
 - b. economic models as well as models in other disciplines such as physics and biology
 - c. models that are built for teaching purposes but not for research purposes
 - d. bad models

ANSWER: b

DIFFICULTY: Moderate

LEARNING OBJECTIVES: ECON.MANK.012 - Apply basic, economic principles of individual decision making

that determine how an economy generally works.

KEYWORDS: BLOOM'S: Comprehension CUSTOM ID: 050.02.1 - MC - MANK08

- 51. An assumption an economist might make while studying international trade is
 - a. there are only two countries.
 - b. countries only produce two goods.
 - c. technology does not change.
 - d. All of the above are possible assumptions.

ANSWER: d

DIFFICULTY: Easy

LEARNING OBJECTIVES: ECON.MANK.024 - Classify the different functions an economist may serve.

TOPICS: Economic thinking

KEYWORDS: BLOOM'S: Application

CUSTOM ID: 051.02.1 - MC - MANK08

- 52. Economists build economic models by
 - a. generating data.
 - b. conducting controlled experiments in a lab.
 - c. making assumptions.
 - d. reviewing statistical forecasts.

ANSWER: c

DIFFICULTY: Moderate

LEARNING OBJECTIVES: ECON.MANK.024 - Classify the different functions an economist may serve.

KEYWORDS: BLOOM'S: Comprehension CUSTOM ID: 052.02.1 - MC - MANK08

- 53. Economic models are built with
 - a. recommendations concerning public policies.
 - b. facts about the legal system.
 - c. assumptions.
 - d. statistical forecasts.

ANSWER: c

DIFFICULTY: Moderate

LEARNING OBJECTIVES: ECON.MANK.024 - Classify the different functions an economist may serve.

KEYWORDS: BLOOM'S: Comprehension CUSTOM ID: 053.02.1 - MC - MANK08

- 54. In constructing models, economists
 - a. leave out equations, since equations and models tend to contradict one another.
 - b. ignore the long run, since models are useful only for short-run analysis.
 - c. sometimes make assumptions that are contrary to features of the real world.
 - d. try to include every feature of the economy.

ANSWER:

DIFFICULTY: Moderate

LEARNING OBJECTIVES: ECON.MANK.024 - Classify the different functions an economist may serve.

KEYWORDS: BLOOM'S: Comprehension

CUSTOM ID: 054.02.1 - MC - MANK08

- 55. Economic models
 - a. are people who act out the behavior of firms and households so that economists can study this behavior.
 - b. are usually detailed replications of reality.
 - c. incorporate simplifying assumptions that often contradict reality, but also help economists better understand reality.
 - d. are useful to researchers but not to teachers because economic models omit many details of the real-world economy.

ANSWER: c

DIFFICULTY: Moderate

LEARNING OBJECTIVES: ECON.MANK.012 - Apply basic, economic principles of individual decision making

that determine how an economy generally works.

KEYWORDS: BLOOM'S: Comprehension CUSTOM ID: 055.02.1 - MC - MANK08

- 56. Which of the following statements is correct?
 - a. Few economic models incorporate assumptions.
 - b. Different economic models employ different sets of assumptions.
 - c. Good economic models attempt to mimic reality as closely as possible.
 - d. Economic models, to be accepted, must be tested by conducting experiments.

ANSWER: b

DIFFICULTY: Moderate

LEARNING OBJECTIVES: ECON.MANK.012 - Apply basic, economic principles of individual decision making

that determine how an economy generally works.

KEYWORDS: BLOOM'S: Comprehension CUSTOM ID: 056.02.1 - MC - MANK08

- 57. Which of these statements about economic models is correct?
 - a. For economists, economic models provide insights about the world.
 - b. Economic models are built with assumptions.
 - c. Economic models are often composed of equations and diagrams.
 - d. All of the above are correct.

ANSWER: d

DIFFICULTY: Moderate

LEARNING OBJECTIVES: ECON.MANK.012 - Apply basic, economic principles of individual decision making

that determine how an economy generally works.

KEYWORDS: BLOOM'S: Comprehension CUSTOM ID: 057.02.1 - MC - MANK08

- 58. The circular-flow diagram is an example of
 - a. a laboratory experiment.
 - b. an economic model.
 - c. a mathematical model.
 - d. All of the above are correct.

ANSWER: b

DIFFICULTY: Moderate

LEARNING OBJECTIVES: ECON.MANK.012 - Apply basic, economic principles of individual decision making

that determine how an economy generally works.

TOPICS: Circular flow model

Economic thinking

KEYWORDS: BLOOM'S: Comprehension CUSTOM ID: 058.02.1 - MC - MANK08

- 59. The circular-flow diagram is a
 - a. visual model of the economy.
 - b. visual model of the relationships among money, prices, and businesses.
 - c. model that shows the effects of government on the economy.
 - d. mathematical model of how the economy works.

ANSWER: a

DIFFICULTY: Easy

LEARNING OBJECTIVES: ECON.MANK.012 - Apply basic, economic principles of individual decision making

that determine how an economy generally works.

TOPICS: Circular flow model

Economic thinking

KEYWORDS: BLOOM'S: Knowledge CUSTOM ID: 059.02.1 - MC - MANK08

- 60. A circular-flow diagram is a model that
 - a. helps to explain how participants in the economy interact with one another.
 - b. helps to explain how the economy is organized.
 - c. incorporates all aspects of the real economy.
 - d. Both (a) and (b) are correct.

ANSWER: d

DIFFICULTY: Moderate

LEARNING OBJECTIVES: ECON.MANK.012 - Apply basic, economic principles of individual decision making

that determine how an economy generally works.

TOPICS: Circular flow model

Economic thinking

KEYWORDS: BLOOM'S: Comprehension CUSTOM ID: 060.02.1 - MC - MANK08

- 61. The circular-flow diagram
 - a. is an economic model.
 - b. incorporates two types of decision makers: households and firms.
 - c. represents the flows of inputs, outputs, and dollars.
 - d. All of the above are correct.

ANSWER: d

DIFFICULTY: Moderate

LEARNING OBJECTIVES: ECON.MANK.012 - Apply basic, economic principles of individual decision making

that determine how an economy generally works.

TOPICS: Circular flow model

Economic thinking

KEYWORDS: BLOOM'S: Comprehension

CUSTOM ID: 061.02.1 - MC - MANK08

- 62. Which of the following statements about the circular-flow diagram is correct?
 - a. One must imagine that the economy operates without money in order to make sense of the diagram.
 - b. The diagram leaves out details that are not essential for understanding the economic transactions that occur between households and firms.
 - c. The government cannot be excluded as a decision maker in a circular-flow diagram.
 - d. All of the above are correct.

ANSWER: b

DIFFICULTY: Moderate

LEARNING OBJECTIVES: ECON.MANK.012 - Apply basic, economic principles of individual decision making

that determine how an economy generally works.

TOPICS: Circular flow model

Economic thinking

KEYWORDS: BLOOM'S: Comprehension CUSTOM ID: 062.02.1 - MC - MANK08

- 63. In the simple circular-flow diagram, the participants in the economy are
 - a. firms and government.
 - b. households and firms.
 - c. households and government.
 - d. households, firms, and government.

ANSWER: b
DIFFICULTY: Easy

LEARNING OBJECTIVES: ECON.MANK.149 - Given a circular flow diagram, describe the agents, markets,

and flows.

TOPICS: Circular flow model

Economic thinking

KEYWORDS: BLOOM'S: Knowledge CUSTOM ID: 063.02.1 - MC - MANK08

- 64. Which two groups of decision makers are included in the simple circular-flow diagram?
 - a. markets and government
 - b. households and government
 - c. firms and government
 - d. households and firms

ANSWER: d

DIFFICULTY: Easy

LEARNING OBJECTIVES: ECON.MANK.149 - Given a circular flow diagram, describe the agents, markets,

and flows.

TOPICS: Circular flow model

Economic thinking

KEYWORDS: BLOOM'S: Knowledge CUSTOM ID: 064.02.1 - MC - MANK08

- 65. In the circular-flow diagram, firms produce
 - a. goods and services using factors of production.

b. output using inputs.

c. factors of production using goods and services.

d. Both (a) and (b) are correct.

ANSWER: d

DIFFICULTY: Moderate

LEARNING OBJECTIVES: ECON.MANK.149 - Given a circular flow diagram, describe the agents, markets,

and flows.

TOPICS: Circular flow model

Economic thinking

KEYWORDS: BLOOM'S: Comprehension CUSTOM ID: 065.02.1 - MC - MANK08

- 66. Factors of production are
 - a. the mathematical calculations firms make in determining their optimal production levels.
 - b. social and political conditions that affect production.
 - c. the physical relationships between economic inputs and outputs.
 - d. inputs into the production process.

ANSWER: d
DIFFICULTY: Easy

LEARNING OBJECTIVES: ECON.MANK.012 - Apply basic, economic principles of individual decision making

that determine how an economy generally works.

TOPICS: Factors of production

KEYWORDS: BLOOM'S: Knowledge

CUSTOM ID: 066.02.1 - MC - MANK08

- 67. Factors of production are
 - a. used to produce goods and services.
 - b. also called output.
 - c. abundant in most economies.
 - d. assumed to be owned by firms in the circular-flow diagram.

ANSWER: a

DIFFICULTY: Moderate

LEARNING OBJECTIVES: ECON.MANK.149 - Given a circular flow diagram, describe the agents, markets,

and flows.

TOPICS: Factors of production

KEYWORDS: BLOOM'S: Comprehension CUSTOM ID: 067.02.1 - MC - MANK08

- 68. In the circular-flow diagram, which of the following is *not* a factor of production?
 - a. labor
 - b. land
 - c. capital
 - d. money

ANSWER: d

DIFFICULTY: Moderate

LEARNING OBJECTIVES: ECON.MANK.149 - Given a circular flow diagram, describe the agents, markets,

and flows.

TOPICS: Circular flow model

Economic thinking

KEYWORDS: BLOOM'S: Comprehension CUSTOM ID: 068.02.1 - MC - MANK08

- 69. In the circular-flow diagram,
 - a. firms own the factors of production.
 - b. the factors of production are labor, land, and capital.
 - c. the factors of production are also called "output."
 - d. All of the above are correct.

ANSWER: b

DIFFICULTY: Moderate

LEARNING OBJECTIVES: ECON.MANK.149 - Given a circular flow diagram, describe the agents, markets,

and flows.

TOPICS: Circular flow model

Economic thinking

KEYWORDS: BLOOM'S: Comprehension CUSTOM ID: 069.02.1 - MC - MANK08

- 70. Which of these terms are used interchangeably?
 - a. "goods and services" and "inputs"
 - b. "goods and services" and "factors of production"
 - c. "inputs" and "factors of production"
 - d. "land, labor, and capital" and "goods and services"

ANSWER: c

DIFFICULTY: Easy

LEARNING OBJECTIVES: ECON.MANK.012 - Apply basic, economic principles of individual decision making

that determine how an economy generally works.

TOPICS: Factors of production

KEYWORDS: BLOOM'S: Knowledge

CUSTOM ID: 070.02.1 - MC - MANK08

- 71. Another term for factors of production is
 - a. inputs.
 - b. output.
 - c. goods.
 - d. services.

ANSWER: a

DIFFICULTY: Easy

LEARNING OBJECTIVES: ECON.MANK.012 - Apply basic, economic principles of individual decision making

that determine how an economy generally works.

TOPICS: Factors of production

KEYWORDS: BLOOM'S: Knowledge

CUSTOM ID: 071.02.1 - MC - MANK08

72. In economics, capital refers to

- a. the finances necessary for firms to produce their products.
- b. buildings and machines used in the production process.
- c. the money households use to purchase firms' output.
- d. stocks and bonds.

ANSWER: b
DIFFICULTY: Easy

LEARNING OBJECTIVES: ECON.MANK.012 - Apply basic, economic principles of individual decision making

that determine how an economy generally works.

TOPICS: Capital

Factors of production

KEYWORDS: BLOOM'S: Knowledge CUSTOM ID: 072.02.1 - MC - MANK08

- 73. Which of the following is an example of a capital input?
 - a. a computer
 - b. a share of stock
 - c. an hour of a worker's time
 - d. \$50,000

ANSWER: a

DIFFICULTY: Moderate

LEARNING OBJECTIVES: ECON.MANK.012 - Apply basic, economic principles of individual decision making

that determine how an economy generally works.

TOPICS: Capital

Factors of production

KEYWORDS: BLOOM'S: Application CUSTOM ID: 073.02.1 - MC - MANK08

- 74. A model that shows how dollars flow through markets among households and firms is called the
 - a. production possibilities frontier.
 - b. circular-flow diagram.
 - c. demand and supply diagram.
 - d. comparative advantage model.

ANSWER: b

DIFFICULTY: Moderate

LEARNING OBJECTIVES: ECON.MANK.012 - Apply basic, economic principles of individual decision making

that determine how an economy generally works.

TOPICS: Circular flow model

Economic thinking

KEYWORDS: BLOOM'S: Knowledge CUSTOM ID: 074.02.1 - MC - MANK08

- 75. In the simple circular-flow diagram, households
 - a. are the only decision makers.
 - b. own the factors of production.
 - c. are buyers of inputs.
 - d. consume only some of the goods and services that firms produce.

ANSWER: b

DIFFICULTY: Moderate

LEARNING OBJECTIVES: ECON.MANK.012 - Apply basic, economic principles of individual decision making

that determine how an economy generally works.

TOPICS: Circular flow model

Economic thinking

KEYWORDS: BLOOM'S: Comprehension CUSTOM ID: 075.02.1 - MC - MANK08

76. In the simple circular-flow diagram,

a. households own the factors of production.

b. households buy all the goods and services that firms produce.

c. land, labor, and capital flow from households to firms.

d. All of the above are correct.

ANSWER: d

DIFFICULTY: Moderate

LEARNING OBJECTIVES: ECON.MANK.012 - Apply basic, economic principles of individual decision making

that determine how an economy generally works.

TOPICS: Circular flow model

Economic thinking

KEYWORDS: BLOOM'S: Comprehension CUSTOM ID: 076.02.1 - MC - MANK08

77. In the simple circular-flow diagram, who buys the factors of production?

- a. households only
- b. firms only
- c. both households and firms
- d. neither households nor firms

ANSWER: b

DIFFICULTY: Moderate

LEARNING OBJECTIVES: ECON.MANK.012 - Apply basic, economic principles of individual decision making

that determine how an economy generally works.

TOPICS: Circular flow model

Economic thinking

KEYWORDS: BLOOM'S: Comprehension CUSTOM ID: 077.02.1 - MC - MANK08

78. The simple circular-flow diagram is a model that includes only some key players in the real economy. Which of the following key players are omitted from the simple circular-flow model?

- a. households
- b. firms
- c. government
- d. markets for factors of production

ANSWER:

DIFFICULTY: Moderate

LEARNING OBJECTIVES: ECON.MANK.012 - Apply basic, economic principles of individual decision making

that determine how an economy generally works.

TOPICS: Circular flow model

Economic thinking

KEYWORDS: BLOOM'S: Knowledge CUSTOM ID: 078.02.1 - MC - MANK08

79. In the circular-flow diagram, another name for goods and services produced by firms is

a. factors of production.

b. output.c. inputs.

d. resources.

ANSWER: b
DIFFICULTY: Easy

LEARNING OBJECTIVES: ECON.MANK.012 - Apply basic, economic principles of individual decision making

that determine how an economy generally works.

TOPICS: Circular flow model

Economic thinking

KEYWORDS: BLOOM'S: Knowledge CUSTOM ID: 079.02.1 - MC - MANK08

80. Which markets are represented in the simple circular-flow diagram?

a. markets for goods and services and markets for financial assets

b. markets for factors of production and markets for financial assets

c. markets for goods and services and markets for factors of production

d. markets for goods and services and markets for imports and exports

ANSWER: c
DIFFICULTY: Easy

LEARNING OBJECTIVES: ECON.MANK.012 - Apply basic, economic principles of individual decision making

that determine how an economy generally works.

TOPICS: Circular flow model

Economic thinking

KEYWORDS: BLOOM'S: Knowledge CUSTOM ID: 080.02.1 - MC - MANK08

81. In the markets for goods and services in the circular-flow diagram,

a. households and firms are both buyers.

b. households and firms are both sellers.

c. households are buyers and firms are sellers.

d. households are sellers and firms are buyers.

ANSWER: c

DIFFICULTY: Moderate

LEARNING OBJECTIVES: ECON.MANK.149 - Given a circular flow diagram, describe the agents, markets,

and flows.

TOPICS: Circular flow model

Economic thinking

KEYWORDS: BLOOM'S: Comprehension CUSTOM ID: 081.02.1 - MC - MANK08

82. In the circular-flow diagram, in the markets for

- a. goods and services, households and firms are both sellers.
- b. goods and services, households are buyers and firms are sellers.
- c. the factors of production, households are buyers and firms are sellers.
- d. the factors of production, households and firms are both buyers.

ANSWER: b
DIFFICULTY: Easy

LEARNING OBJECTIVES: ECON.MANK.149 - Given a circular flow diagram, describe the agents, markets,

and flows.

TOPICS: Circular flow model

Economic thinking

KEYWORDS: BLOOM'S: Knowledge CUSTOM ID: 082.02.1 - MC - MANK08

- 83. In the circular-flow diagram, in the markets for
 - a. goods and services, households and firms are both sellers.
 - b. goods and services, households are sellers and firms are buyers.
 - c. the factors of production, households are sellers and firms are buyers.
 - d. the factors of production, households and firms are both buyers.

ANSWER: c
DIFFICULTY: Easy

LEARNING OBJECTIVES: ECON.MANK.149 - Given a circular flow diagram, describe the agents, markets,

and flows.

TOPICS: Circular flow model

Economic thinking

KEYWORDS: BLOOM'S: Knowledge CUSTOM ID: 083.02.1 - MC - MANK08

- 84. In the markets for goods and services in the circular-flow diagram,
 - a. households provide firms with savings for investment.
 - b. households provide firms with labor, land, and capital.
 - c. firms provide households with output.
 - d. firms provide households with profit.

ANSWER: c

DIFFICULTY: Moderate

LEARNING OBJECTIVES: ECON.MANK.149 - Given a circular flow diagram, describe the agents, markets,

and flows.

TOPICS: Circular flow model

Economic thinking

KEYWORDS: BLOOM'S: Comprehension CUSTOM ID: 084.02.1 - MC - MANK08

- 85. In the markets for the factors of production in the circular-flow diagram,
 - a. households are sellers and firms are buyers.
 - b. households are buyers and firms are sellers.
 - c. households and firms are both buyers.
 - d. households and firms are both sellers.

ANSWER: a

DIFFICULTY: Moderate

LEARNING OBJECTIVES: ECON.MANK.149 - Given a circular flow diagram, describe the agents, markets,

and flows.

TOPICS: Circular flow model

Economic thinking

KEYWORDS: BLOOM'S: Comprehension CUSTOM ID: 085.02.1 - MC - MANK08

86. In the markets for factors of production in the circular-flow diagram,

- a. households provide firms with labor, land, and capital.
- b. households provide firms with savings for investment.
- c. firms provide households with goods and services.
- d. firms provide households with revenue.

ANSWER: a

DIFFICULTY: Moderate

LEARNING OBJECTIVES: ECON.MANK.149 - Given a circular flow diagram, describe the agents, markets,

and flows.

TOPICS: Circular flow model

Economic thinking

KEYWORDS: BLOOM'S: Comprehension CUSTOM ID: 086.02.1 - MC - MANK08

- 87. Which of the following transactions does *not* take place in the markets for factors of production in the circular-flow diagram?
 - a. a landowner leases land to a farmer
 - b. a farmer hires a teenager to help with harvest
 - c. a construction company rents trucks for its business
 - d. a woman buys corn for dinner

ANSWER:

DIFFICULTY: Moderate

LEARNING OBJECTIVES: ECON.MANK.149 - Given a circular flow diagram, describe the agents, markets,

and flows.

TOPICS: Circular flow model

Economic thinking

KEYWORDS: BLOOM'S: Application CUSTOM ID: 087.02.1 - MC - MANK08

- 88. Which of the following transactions takes place in the markets for the factors of production in the circular-flow diagram?
 - a. Dylan receives a salary for his work as a financial analyst for an investment firm.
 - b. Kristin buys two business suits to wear to her job as a Chief Information Officer.
 - c. Jim receives clean water in his home in exchange for paying his water bill.
 - d. Caroline owns a nail salon and receives payments from her clients for her services.

ANSWER: a

DIFFICULTY: Challenging

LEARNING OBJECTIVES: ECON.MANK.149 - Given a circular flow diagram, describe the agents, markets,

and flows.

TOPICS: Circular flow model

Economic thinking

KEYWORDS: BLOOM'S: Application CUSTOM ID: 088.02.1 - MC - MANK08

- 89. In the circular-flow diagram,
 - a. firms are buyers in the markets for goods and services.
 - b. households are sellers in the markets for the factors of production.
 - c. firms are sellers in the markets for factors of production and in the markets for goods and services.
 - d. dollars that are spent on goods and services flow directly from firms to households.

ANSWER: b

DIFFICULTY: Moderate

LEARNING OBJECTIVES: ECON.MANK.149 - Given a circular flow diagram, describe the agents, markets,

and flows.

TOPICS: Circular flow model

Economic thinking

KEYWORDS: BLOOM'S: Comprehension CUSTOM ID: 089.02.1 - MC - MANK08

- 90. The two loops in the circular-flow diagram represent
 - a. the flow of goods and the flow of services.
 - b. the flow of dollars and the flow of financial assets.
 - c. the flow of inputs into production processes and the flow of outputs from production processes.
 - d. the flows of inputs and outputs and the flow of dollars.

ANSWER: d

DIFFICULTY: Moderate

LEARNING OBJECTIVES: ECON.MANK.149 - Given a circular flow diagram, describe the agents, markets,

and flows.

TOPICS: Circular flow model

Economic thinking

KEYWORDS: BLOOM'S: Comprehension CUSTOM ID: 090.02.1 - MC - MANK08

- 91. The outer loop of the circular-flow diagram represents the flows of dollars in the economy. Which of the following does not appear on the outer loop?
 - a. wages
 - b. income
 - c. capital
 - d. rent

ANSWER: c

DIFFICULTY: Moderate

LEARNING OBJECTIVES: ECON.MANK.012 - Apply basic, economic principles of individual decision making

that determine how an economy generally works.

TOPICS: Circular flow model

Economic thinking

KEYWORDS: BLOOM'S: Comprehension CUSTOM ID: 091.02.1 - MC - MANK08

- 92. The inner loop of the circular-flow diagram represents the flows of inputs and outputs. Which of the following does not appear on the inner loop?
 - a. wages
 - b. land
 - c. capital
 - d. goods and services sold

ANSWER:

DIFFICULTY: Moderate

LEARNING OBJECTIVES: ECON.MANK.012 - Apply basic, economic principles of individual decision making

that determine how an economy generally works.

TOPICS: Circular flow model

Economic thinking

KEYWORDS: BLOOM'S: Comprehension CUSTOM ID: 092.02.1 - MC - MANK08

- 93. In the circular-flow diagram,
 - a. profit flows from households to firms.
 - b. labor flows from households to firms.
 - c. services flow from households to firms.
 - d. All of the above are correct.

ANSWER: b

DIFFICULTY: Moderate

LEARNING OBJECTIVES: ECON.MANK.149 - Given a circular flow diagram, describe the agents, markets,

and flows.

TOPICS: Circular flow model

Economic thinking

KEYWORDS: BLOOM'S: Comprehension CUSTOM ID: 093.02.1 - MC - MANK08

- 94. In the circular-flow diagram,
 - a. taxes flow from households to firms, and transfer payments flow from firms to households.
 - b. income payments flow from firms to households, and sales revenue flows from households to firms.
 - c. resources flow from firms to households, and goods and services flow from households to firms.
 - d. inputs and outputs flow in the same direction as the flow of dollars, from firms to households.

ANSWER: b

DIFFICULTY: Moderate

LEARNING OBJECTIVES: ECON.MANK.149 - Given a circular flow diagram, describe the agents, markets,

and flows.

TOPICS: Circular flow model

Economic thinking

KEYWORDS: BLOOM'S: Comprehension CUSTOM ID: 094.02.1 - MC - MANK08

- 95. In the circular-flow diagram,
 - a. factors of production flow from government to firms.
 - b. goods and services flow from households to firms.

c. income paid to the factors of production flows from firms to households.

d. spending on goods and services flows from firms to households.

ANSWER:

DIFFICULTY: Moderate

LEARNING OBJECTIVES: ECON.MANK.149 - Given a circular flow diagram, describe the agents, markets,

and flows.

TOPICS: Circular flow model

Economic thinking

KEYWORDS: BLOOM'S: Comprehension CUSTOM ID: 095.02.1 - MC - MANK08

96. In the circular-flow diagram, which of the following items does *not* flow from households to firms?

- a. revenue
- b. land, labor, and capital
- c. factors of production
- d. profit

ANSWER: d

DIFFICULTY: Moderate

LEARNING OBJECTIVES: ECON.MANK.149 - Given a circular flow diagram, describe the agents, markets,

and flows.

TOPICS: Circular flow model

Economic thinking

KEYWORDS: BLOOM'S: Comprehension CUSTOM ID: 096.02.1 - MC - MANK08

97. In the circular-flow diagram, which of the following items does not flow from firms to households?

- a. goods
- b. services
- c. capital
- d. profit

ANSWER: c

DIFFICULTY: Moderate

LEARNING OBJECTIVES: ECON.MANK.149 - Given a circular flow diagram, describe the agents, markets,

and flows.

TOPICS: Circular flow model

Economic thinking

KEYWORDS: BLOOM'S: Comprehension CUSTOM ID: 097.02.1 - MC - MANK08

98. In the circular-flow diagram, which of the following items flows from households to firms through the markets for goods and services?

- a. goods and services
- b. dollars paid to land, labor, and capital
- c. dollars spent on goods and services
- d. wages, rent, and profit

ANSWER: c

DIFFICULTY: Moderate

LEARNING OBJECTIVES: ECON.MANK.149 - Given a circular flow diagram, describe the agents, markets,

and flows.

TOPICS: Circular flow model

Economic thinking

KEYWORDS: BLOOM'S: Comprehension CUSTOM ID: 098.02.1 - MC - MANK08

99. In the circular-flow diagram, which of the following items flows from firms to households through the markets for goods and services?

- a. goods and services
- b. dollars paid to land, labor, and capital
- c. dollars spent on goods and services
- d. wages, rent, and profit

ANSWER: a

DIFFICULTY: Moderate

LEARNING OBJECTIVES: ECON.MANK.149 - Given a circular flow diagram, describe the agents, markets,

and flows.

TOPICS: Circular flow model

Economic thinking

KEYWORDS: BLOOM'S: Comprehension CUSTOM ID: 099.02.1 - MC - MANK08

100. In the circular-flow diagram, which of the following items flows from firms to households through the markets for the factors of production?

- a. goods and services
- b. land, labor, and capital
- c. dollars spent on goods and services
- d. wages, rent, and profit

ANSWER: d

DIFFICULTY: Moderate

LEARNING OBJECTIVES: ECON.MANK.149 - Given a circular flow diagram, describe the agents, markets,

and flows.

TOPICS: Circular flow model

Economic thinking

KEYWORDS: BLOOM'S: Comprehension CUSTOM ID: 100.02.1 - MC - MANK08

101. In the circular-flow diagram, which of the following items flows from households to firms through the markets for the factors of production?

- a. goods and services
- b. land, labor, and capital
- c. dollars spent on goods and services
- d. wages, rent, and profit

ANSWER: b

DIFFICULTY: Moderate

LEARNING OBJECTIVES: ECON.MANK.149 - Given a circular flow diagram, describe the agents, markets,

and flows.

TOPICS: Circular flow model

Economic thinking

KEYWORDS: BLOOM'S: Comprehension CUSTOM ID: 101.02.1 - MC - MANK08

102. In the circular-flow diagram, which of the following items represents a payment for a factor of production?

a. interest

b. capital

c. spending by households on goods

d. spending by households on services

ANSWER: a

DIFFICULTY: Moderate

LEARNING OBJECTIVES: ECON.MANK.149 - Given a circular flow diagram, describe the agents, markets,

and flows.

TOPICS: Circular flow model

Economic thinking

KEYWORDS: BLOOM'S: Comprehension CUSTOM ID: 102.02.1 - MC - MANK08

103. In the simple circular flow diagram, the flow of money from the firms to the markets for factors of production is called

a. spending.

b. revenue.

c. income.

d. wages, rent, and profit.

ANSWER:

DIFFICULTY: Moderate

LEARNING OBJECTIVES: ECON.MANK.149 - Given a circular flow diagram, describe the agents, markets,

and flows.

TOPICS: Circular flow model

Economic thinking

KEYWORDS: BLOOM'S: Application
CUSTOM ID: 103.02.1 - MC - MANK08

104. In the simple circular flow diagram, the flow of money from the markets for goods and services to the firms is called

a. spending.

b. revenue.

c. income.

d. wages, rent, and profit.

ANSWER: b

DIFFICULTY: Moderate

LEARNING OBJECTIVES: ECON.MANK.149 - Given a circular flow diagram, describe the agents, markets,

and flows.

TOPICS: Circular flow model

Economic thinking

KEYWORDS: BLOOM'S: Application
CUSTOM ID: 104.02.1 - MC - MANK08

105. Among economic models, the circular-flow diagram is unusual in that it

- a. drastically simplifies the real world.
- b. features more than one type of market.
- c. features flows of dollars.
- d. does not involve mathematics.

ANSWER:

DIFFICULTY: Moderate

LEARNING OBJECTIVES: ECON.MANK.012 - Apply basic, economic principles of individual decision making

that determine how an economy generally works.

TOPICS: Circular flow model

Economic thinking

KEYWORDS: BLOOM'S: Comprehension CUSTOM ID: 105.02.1 - MC - MANK08

106. According to the circular-flow diagram, if Suzy is a worker who delivers flowers for Happy Day Flower Company, she participates

a. in the markets for factors of production exchanging labor for income.

b. in the markets for factors of production exchanging flowers for revenue.

c. in the markets for goods and services exchanging flowers for wages, rent, and profit.

d. in the markets for goods and services exchanging labor for income.

ANSWER: a

DIFFICULTY: Challenging

LEARNING OBJECTIVES: ECON.MANK.149 - Given a circular flow diagram, describe the agents, markets,

and flows.

TOPICS: Circular flow model

Economic thinking

KEYWORDS: BLOOM'S: Application
CUSTOM ID: 106.02.1 - MC - MANK08

107. According to the circular-flow diagram, if Denny is the owner of a landscaping business and he just received \$50 for mowing Mrs. Pendleton's lawn,

a. the \$50 represents a cost of production for Denny's firm.

b. the \$50 represents wages, rent, and profit to Denny's firm.

c. Denny acts as a firm who interacted in the markets for factors of production with Mrs. Pendleton.

d. Denny acts as a firm who interacted in the markets for goods and services with Mrs. Pendleton.

ANSWER: d

DIFFICULTY: Moderate

LEARNING OBJECTIVES: ECON.MANK.149 - Given a circular flow diagram, describe the agents, markets,

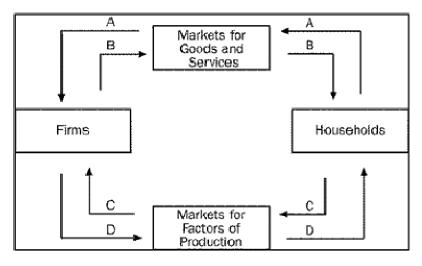
and flows.

TOPICS: Circular flow model

Economic thinking

KEYWORDS: BLOOM'S: Application
CUSTOM ID: 107.02.1 - MC - MANK08

Figure 2-1



108. **Refer to Figure 2-1**. Which arrow represents the flow of goods and services?

- a. A
- b. B
- c. C
- d. D

ANSWER: b

DIFFICULTY: Moderate

LEARNING OBJECTIVES: ECON.MANK.149 - Given a circular flow diagram, describe the agents, markets,

and flows.

TOPICS: Circular flow model

Economic thinking

KEYWORDS: BLOOM'S: Comprehension CUSTOM ID: 108.02.1 - MC - MANK08

109. Refer to Figure 2-1. Which arrow represents the flow of spending by households?

- аΔ
- b. B
- c. C
- d. D

ANSWER: a

DIFFICULTY: Moderate

LEARNING OBJECTIVES: ECON.MANK.149 - Given a circular flow diagram, describe the agents, markets,

and flows.

TOPICS: Circular flow model

Economic thinking

KEYWORDS: BLOOM'S: Comprehension CUSTOM ID: 109.02.1 - MC - MANK08

110. Refer to Figure 2-1. Which arrow represents the flow of land, labor, and capital?

- a. A
- b. B
- c. C
- d. D

ANSWER: c

DIFFICULTY: Moderate

LEARNING OBJECTIVES: ECON.MANK.149 - Given a circular flow diagram, describe the agents, markets,

and flows.

TOPICS: Circular flow model

Economic thinking

KEYWORDS: BLOOM'S: Comprehension CUSTOM ID: 110.02.1 - MC - MANK08

111. **Refer to Figure 2-1**. Which arrow represents the flow of income payments?

a. A

b. B

c. C

d. D

ANSWER: d

DIFFICULTY: Moderate

LEARNING OBJECTIVES: ECON.MANK.149 - Given a circular flow diagram, describe the agents, markets,

and flows.

TOPICS: Circular flow model

Economic thinking

KEYWORDS: BLOOM'S: Comprehension CUSTOM ID: 111.02.1 - MC - MANK08

112. **Refer to Figure 2-1.** Raymond buys a refrigerator for his new home. To which of the arrows does this transaction directly contribute?

a. A only

b. A and B

c. C only

d. C and D

ANSWER: b

DIFFICULTY: Moderate

LEARNING OBJECTIVES: ECON.MANK.149 - Given a circular flow diagram, describe the agents, markets,

and flows.

TOPICS: Circular flow model

Economic thinking

KEYWORDS: BLOOM'S: Application
CUSTOM ID: 112.02.1 - MC - MANK08

113. **Refer to Figure 2-1.** Harvey receives his first paycheck for working as an ice cream vendor. To which of the arrows does this transaction directly contribute?

a. B only

b. A and B

c. C only

d. C and D

ANSWER: d

DIFFICULTY: Moderate

LEARNING OBJECTIVES: ECON.MANK.149 - Given a circular flow diagram, describe the agents, markets,

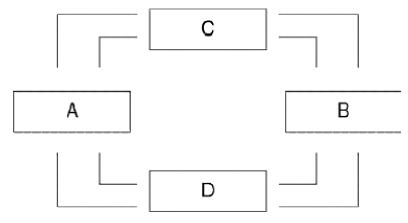
and flows.

TOPICS: Circular flow model

Economic thinking

KEYWORDS: BLOOM'S: Application
CUSTOM ID: 113.02.1 - MC - MANK08

Figure 2-2



- 114. Refer to Figure 2-2. Boxes A and B of this circular-flow diagram represent
 - a. firms and households.
 - b. households and government.
 - c. the markets for goods and services and the markets for financial assets.
 - d. the markets for goods and the markets for services.

ANSWER: a

DIFFICULTY: Moderate

LEARNING OBJECTIVES: ECON.MANK.149 - Given a circular flow diagram, describe the agents, markets,

and flows.

TOPICS: Circular flow model

Economic thinking

KEYWORDS: BLOOM'S: Comprehension CUSTOM ID: 114.02.1 - MC - MANK08

- 115. Refer to Figure 2-2. Boxes C and D of this circular-flow diagram represent
 - a. households and government.
 - b. firms and government.
 - c. the markets for goods and services and the markets for financial assets.
 - d. the markets for goods and services and the markets for factors of production.

ANSWER: d

DIFFICULTY: Moderate

LEARNING OBJECTIVES: ECON.MANK.149 - Given a circular flow diagram, describe the agents, markets,

and flows.

TOPICS: Circular flow model

Economic thinking

KEYWORDS: BLOOM'S: Comprehension CUSTOM ID: 115.02.1 - MC - MANK08

116. Refer to Figure 2-2. If Box A of this circular-flow diagram represents firms, then which box represents households?

a. Box B

b. Box C

c. Box D

d. Any one of the other boxes (B, C, or D) could represent households.

ANSWER: a

DIFFICULTY: Moderate

LEARNING OBJECTIVES: ECON.MANK.149 - Given a circular flow diagram, describe the agents, markets,

and flows.

TOPICS: Circular flow model

Economic thinking

KEYWORDS: BLOOM'S: Comprehension CUSTOM ID: 116.02.1 - MC - MANK08

- 117. **Refer to Figure 2-2**. If households are sellers in the markets represented by Box D of this circular-flow diagram, then
 - a. Box D must represent the markets for factors of production.
 - b. Box C must represent the markets for goods and services.
 - c. firms are buyers in the markets represented by Box D.
 - d. All of the above are correct.

ANSWER: d

DIFFICULTY: Moderate

LEARNING OBJECTIVES: ECON.MANK.149 - Given a circular flow diagram, describe the agents, markets,

and flows.

TOPICS: Circular flow model

Economic thinking

KEYWORDS: BLOOM'S: Comprehension CUSTOM ID: 117.02.1 - MC - MANK08

- 118. **Refer to Figure 2-2**. If households are buyers in the markets represented by Box C of this circular-flow diagram, then
 - a. Box C must represent the markets for the factors of production.
 - b. Box D must represent the markets for goods and services.
 - c. firms are sellers in the markets represented by Box C.
 - d. All of the above are correct.

ANSWER: c

DIFFICULTY: Moderate

LEARNING OBJECTIVES: ECON.MANK.149 - Given a circular flow diagram, describe the agents, markets,

and flows.

TOPICS: Circular flow model

Economic thinking

KEYWORDS: BLOOM'S: Comprehension CUSTOM ID: 118.02.1 - MC - MANK08

- 119. **Refer to Figure 2-2**. If the owners of land, labor, and capital are represented by Box B of this circular-flow diagram, then
 - a. households are represented by Box A.
 - b. firms are represented by Box C.
 - c. firms are represented by Box A.

d. firms are sellers in Box B.

ANSWER: c

DIFFICULTY: Moderate

LEARNING OBJECTIVES: ECON.MANK.149 - Given a circular flow diagram, describe the agents, markets,

and flows.

TOPICS: Circular flow model

Economic thinking

KEYWORDS: BLOOM'S: Comprehension CUSTOM ID: 119.02.1 - MC - MANK08

- 120. **Refer to Figure 2-2**. If the outer loop of this circular-flow diagram represents flows of dollars, then the inner loop includes
 - a. flows of goods and services from households to firms.
 - b. flows of inputs from households to firms.
 - c. flows of rent payments paid to owners of land.
 - d. flows of wages and salaries paid to workers.

ANSWER: b

DIFFICULTY: Moderate

LEARNING OBJECTIVES: ECON.MANK.149 - Given a circular flow diagram, describe the agents, markets,

and flows.

TOPICS: Circular flow model

Economic thinking

KEYWORDS: BLOOM'S: Comprehension CUSTOM ID: 120.02.1 - MC - MANK08

- 121. **Refer to Figure 2-2**. If the flow of goods and services is part of what is represented by the inner loop of this circular-flow diagram, then
 - a. the flow of factors of production is also part of what is represented by the inner loop.
 - b. the flow of income paid to households is also part of what is represented by the inner loop.
 - c. the flow of revenue to firms is also part of what is represented by the inner loop.
 - d. households must be sellers of output.

ANSWER: a

DIFFICULTY: Moderate

LEARNING OBJECTIVES: ECON.MANK.149 - Given a circular flow diagram, describe the agents, markets,

and flows.

TOPICS: Circular flow model

Economic thinking

KEYWORDS: BLOOM'S: Comprehension CUSTOM ID: 121.02.1 - MC - MANK08

- 122. **Refer to Figure 2-2**. Devin works as an attorney for a corporation and is paid a salary in exchange for the legal services he performs. Juan owns office buildings and rents his buildings to companies in exchange for rent payments. If Devin's income is represented by a flow of dollars from Box D to Box B of this circular-flow diagram, then Juan's income is represented by a flow of dollars
 - a. from Box A to Box C.
 - b. from Box C to Box A.
 - c. from Box B to Box D.
 - d. from Box D to Box B.

ANSWER: d

DIFFICULTY: Challenging

LEARNING OBJECTIVES: ECON.MANK.149 - Given a circular flow diagram, describe the agents, markets,

and flows.

TOPICS: Circular flow model

Economic thinking

KEYWORDS: BLOOM'S: Analysis

CUSTOM ID: 122.02.1 - MC - MANK08

123. **Refer to Figure 2-2**. Carla regularly buys fruits and vegetables at a grocery store. Roberto regularly pays a lawn-care company to mow his lawn. If the flow of fruits and vegetables from the grocery store to Carla is represented by an arrow from Box C to Box B of this circular-flow diagram, then the money paid by Roberto to the lawn-care company is represented by an arrow

a. from Box A to Box D.

b. from Box B to Box C.

c. from Box C to Box B.

d. from Box D to Box A.

ANSWER: b

DIFFICULTY: Challenging

LEARNING OBJECTIVES: ECON.MANK.149 - Given a circular flow diagram, describe the agents, markets,

and flows.

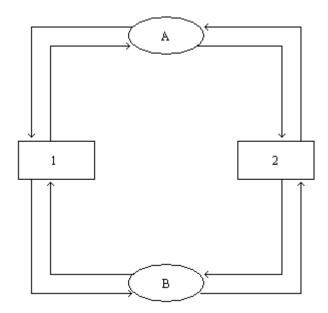
TOPICS: Circular flow model

Economic thinking

KEYWORDS: BLOOM'S: Analysis

CUSTOM ID: 123.02.1 - MC - MANK08

Figure 2-3



124. **Refer to Figure 2-3.** Which shape refers to the markets for goods and services?

- a. oval A
- b. oval B
- c. rectangle 1

d. rectangle 2

ANSWER: a

DIFFICULTY: Easy

LEARNING OBJECTIVES: ECON.MANK.149 - Given a circular flow diagram, describe the agents, markets,

and flows.

TOPICS: Circular flow model

Economic thinking

KEYWORDS: BLOOM'S: Application
CUSTOM ID: 124.02.1 - MC - MANK08

- 125. **Refer to Figure 2-3.** What is flowing from rectangle 1 to oval A?
 - a. revenue
 - b. goods and services sold
 - c. factors of production
 - d. labor, land, and capital

ANSWER: b

DIFFICULTY: Moderate

LEARNING OBJECTIVES: ECON.MANK.149 - Given a circular flow diagram, describe the agents, markets,

and flows.

TOPICS: Circular flow model

Economic thinking

KEYWORDS: BLOOM'S: Application
CUSTOM ID: 125.02.1 - MC - MANK08

- 126. **Refer to Figure 2-3.** Which of the following is an activity undertaken by the actors in rectangle 2?
 - a. produce and sell goods and services
 - b. hire and use factors of production
 - c. own and sell factors of production
 - d. exchange goods and services between firms and households

ANSWER:

DIFFICULTY: Moderate

LEARNING OBJECTIVES: ECON.MANK.149 - Given a circular flow diagram, describe the agents, markets,

and flows.

TOPICS: Circular flow model

Economic thinking

KEYWORDS: BLOOM'S: Application CUSTOM ID: 126.02.1 - MC - MANK08

- 127. The production possibilities frontier is a graph that shows the various combinations of output that an economy can possibly produce given the available factors of production and
 - a. society's preferences.
 - b. the available production technology.
 - c. a fair distribution of the output.
 - d. the available demand for the output.

ANSWER: b
DIFFICULTY: Easy

LEARNING OBJECTIVES: ECON.MANK.037 - Construct a production possibilities frontier.

TOPICS: Production possibilities model

KEYWORDS: BLOOM'S: Knowledge CUSTOM ID: 127.02.1 - MC - MANK08

128. The production possibilities frontier is a graph that shows the various combinations of output that an economy

- a. should produce.
- b. wants to produce.
- c. can produce.
- d. demands.

ANSWER: c
DIFFICULTY: Easy

LEARNING OBJECTIVES: ECON.MANK.037 - Construct a production possibilities frontier.

TOPICS: Production possibilities model

KEYWORDS: BLOOM'S: Knowledge CUSTOM ID: 128.02.1 - MC - MANK08

129. When constructing a production possibilities frontier, which of the following assumptions is *not* made?

- a. The economy produces only two goods or two types of goods.
- b. Firms produce goods using factors of production.
- c. The technology available to firms is given.
- d. The quantities of the factors of production that are available are increasing over the relevant time period.

ANSWER: d

DIFFICULTY: Moderate

LEARNING OBJECTIVES: ECON.MANK.037 - Construct a production possibilities frontier.

TOPICS: Production possibilities model KEYWORDS: BLOOM'S: Comprehension CUSTOM ID: 129.02.1 - MC - MANK08

130. Any point on a country's production possibilities frontier represents a combination of two goods that an economy

- a. will never be able to produce.
- b. can produce using all available resources and technology.
- c. can produce using some portion, but not all, of its resources and technology.
- d. may be able to produce in the future with more resources and/or superior technology.

ANSWER: b

DIFFICULTY: Moderate

LEARNING OBJECTIVES: ECON.MANK.037 - Construct a production possibilities frontier.

TOPICS: Production possibilities model KEYWORDS: BLOOM'S: Comprehension CUSTOM ID: 130.02.1 - MC - MANK08

131. Which of the following is *not* an assumption of the productions possibilities frontier?

- a. A country produces only two goods or types of goods.
- b. Technology does not change.
- c. The amount of available resources does not change.
- d. There is a fixed quantity of money.

ANSWER:

DIFFICULTY: Moderate

LEARNING OBJECTIVES: ECON.MANK.037 - Construct a production possibilities frontier.

TOPICS: Production possibilities model KEYWORDS: BLOOM'S: Comprehension CUSTOM ID: 131.02.1 - MC - MANK08

- 132. Which of the following is a correct statement about production possibilities frontiers?
 - a. An economy can produce only on the production possibilities frontier.
 - b. An economy can produce at any point inside or outside a production possibilities frontier.
 - c. An economy can produce at any point on or inside the production possibilities frontier, but not outside the frontier.
 - d. An economy can produce at any point inside the production possibilities frontier, but not on or outside the frontier

ANSWER: c

DIFFICULTY: Moderate

LEARNING OBJECTIVES: ECON.MANK.037 - Construct a production possibilities frontier.

TOPICS: Production possibilities model KEYWORDS: BLOOM'S: Comprehension CUSTOM ID: 132.02.1 - MC - MANK08

- 133. Where can an economy *not* produce?
 - a. inside its production possibilities frontier
 - b. on its production possibilities frontier
 - c. outside its production possibilities frontier
 - d. at the endpoints of its production possibilities frontier

ANSWER: c

DIFFICULTY: Moderate

LEARNING OBJECTIVES: ECON.MANK.037 - Construct a production possibilities frontier.

TOPICS: Production possibilities model KEYWORDS: BLOOM'S: Comprehension CUSTOM ID: 133.02.1 - MC - MANK08

- 134. An economic outcome is said to be efficient if the economy is
 - a. using all of the scarce resources it has available.
 - b. conserving on resources, rather than using all available resources.
 - c. getting all it can get from the scarce resources it has available.
 - d. able to produce more than what is currently being produced without additional resources.

ANSWER: c

DIFFICULTY: Easy

LEARNING OBJECTIVES: ECON.MANK.037 - Construct a production possibilities frontier.

TOPICS: Production possibilities model

Efficiency

KEYWORDS: BLOOM'S: Knowledge CUSTOM ID: 134.02.1 - MC - MANK08

135. Production is efficient if the economy is producing at a point

- a. on the production possibilities frontier.
- b. outside the production possibilities frontier.
- c. on or inside the production possibilities frontier.
- d. inside the production possibilities frontier.

ANSWER: a

DIFFICULTY: Moderate

LEARNING OBJECTIVES: ECON.MANK.037 - Construct a production possibilities frontier.

TOPICS: Production possibilities model

Efficiency

KEYWORDS: BLOOM'S: Comprehension CUSTOM ID: 135.02.1 - MC - MANK08

- 136. If an economy is producing efficiently, then
 - a. there is no way to produce more of one good without producing less of another good.
 - b. it is possible to produce more of both goods without increasing the quantities of inputs that are being used.
 - c. it is possible to produce more of one good without producing less of another good.
 - d. it is not possible to produce more of any good at any cost.

ANSWER: a

DIFFICULTY: Moderate

LEARNING OBJECTIVES: ECON.MANK.037 - Construct a production possibilities frontier.

TOPICS: Production possibilities model

Efficiency

KEYWORDS: BLOOM'S: Comprehension CUSTOM ID: 136.02.1 - MC - MANK08

- 137. An economy's production of two goods is efficient if
 - a. all members of society consume equal portions of the goods.
 - b. the goods are produced using only some of society's available resources.
 - c. it is impossible to produce more of one good without producing less of the other.
 - d. the opportunity cost of producing more of one good is zero.

ANSWER: c

DIFFICULTY: Moderate

LEARNING OBJECTIVES: ECON.MANK.037 - Construct a production possibilities frontier.

TOPICS: Production possibilities model

Efficiency

KEYWORDS: BLOOM'S: Comprehension CUSTOM ID: 137.02.1 - MC - MANK08

- 138. When an economy is operating at a point on its production possibilities frontier, then
 - a. consumers are content with the mix of goods and services that is being produced.
 - b. there is no way to produce more of one good without producing less of the other.
 - c. equal amounts of the two goods are being produced.
 - d. All of the above are correct.

ANSWER: b

DIFFICULTY: Moderate

LEARNING OBJECTIVES: ECON.MANK.037 - Construct a production possibilities frontier.

TOPICS: Production possibilities model

Efficiency

KEYWORDS: BLOOM'S: Comprehension CUSTOM ID: 138.02.1 - MC - MANK08

139. Efficiency is illustrated by

a. both the production possibilities frontier and the circular-flow diagram.

b. neither the production possibilities frontier nor the circular-flow diagram.

c. the production possibilities frontier only.

d. the circular-flow diagram only.

ANSWER: c

DIFFICULTY: Moderate

LEARNING OBJECTIVES: ECON.MANK.037 - Construct a production possibilities frontier.

TOPICS: Production possibilities model

Efficiency

KEYWORDS: BLOOM'S: Comprehension CUSTOM ID: 139.02.1 - MC - MANK08

140. Suppose a nation is currently producing at a point inside its production possibilities frontier. We know that

a. the nation is producing beyond its capacity, so inflation will occur.

b. the nation is not using all available resources or is using inferior technology or both.

c. the nation is producing an efficient combination of goods.

d. there will be a large opportunity cost if the nation tries to increase production of any good.

ANSWER: b

DIFFICULTY: Moderate

LEARNING OBJECTIVES: ECON.MANK.037 - Construct a production possibilities frontier.

TOPICS: Production possibilities model

Efficiency

KEYWORDS: BLOOM'S: Comprehension CUSTOM ID: 140.02.1 - MC - MANK08

141. When an economy is operating inside its production possibilities frontier, we know that

a. there are unused resources or inefficiencies in the economy.

b. all of the economy's resources are fully employed.

c. economic growth would have to occur in order for the economy to move to a point on the frontier.

d. in order to produce more of one good, the economy would have to give up some of the other good.

ANSWER: a

DIFFICULTY: Moderate

LEARNING OBJECTIVES: ECON.MANK.037 - Construct a production possibilities frontier.

TOPICS: Production possibilities model

Efficiency

KEYWORDS: BLOOM'S: Comprehension CUSTOM ID: 141.02.1 - MC - MANK08

142. It is possible for an economy to increase its production of both goods if the economy

a. moves downward and to the right along its production possibilities frontier and the frontier is bowed outward.

b. moves upward and to the left along its production possibilities frontier and the frontier is bowed outward.

c. moves in either direction along its production possibilities frontier and the frontier is a straight line.

d. moves from a situation of inefficient production to a situation of efficient production.

ANSWER: d

DIFFICULTY: Moderate

LEARNING OBJECTIVES: ECON.MANK.037 - Construct a production possibilities frontier.

TOPICS: Production possibilities model

Efficiency

KEYWORDS: BLOOM'S: Comprehension CUSTOM ID: 142.02.1 - MC - MANK08

- 143. Unemployment would cause an economy to
 - a. produce inside its production possibilities frontier.
 - b. produce on its production possibilities frontier.
 - c. produce outside its production possibilities frontier.
 - d. experience an inward shift of its production possibilities frontier.

ANSWER: a

DIFFICULTY: Moderate

LEARNING OBJECTIVES: ECON.MANK.037 - Construct a production possibilities frontier.

TOPICS: Production possibilities model KEYWORDS: BLOOM'S: Comprehension CUSTOM ID: 143.02.1 - MC - MANK08

- 144. The production possibilities frontier provides an illustration of the principle that
 - a. trade can make everyone better off.
 - b. governments can sometimes improve market outcomes.
 - c. people face trade-offs.
 - d. people respond to incentives.

ANSWER: c
DIFFICULTY: Easy

LEARNING OBJECTIVES: ECON.MANK.037 - Construct a production possibilities frontier.

TOPICS: Production possibilities model

Tradeoffs

KEYWORDS: BLOOM'S: Knowledge CUSTOM ID: 144.02.1 - MC - MANK08

- 145. The production possibilities frontier illustrates
 - a. the trade-off between efficiency and equality.
 - b. the combination of output that an economy should produce.
 - c. the combination of output that each member of society should consume.
 - d. None of the above is correct.

ANSWER: d

DIFFICULTY: Moderate

LEARNING OBJECTIVES: ECON.MANK.037 - Construct a production possibilities frontier.

TOPICS: Production possibilities model KEYWORDS: BLOOM'S: Comprehension CUSTOM ID: 145.02.1 - MC - MANK08

- 146. Which of the following trade-offs does the production possibilities frontier illustrate?
 - a. If an economy wants to increase efficiency in production, then it must sacrifice equality in consumption.
 - b. Once an economy has reached the efficient points on its production possibilities frontier, the only way of getting more of one good is to get less of the other.
 - c. For an economy to consume more of one good, it must stop consuming the other good entirely.
 - d. For an economy to produce and consume goods, it must sacrifice environmental quality.

ANSWER: b

DIFFICULTY: Moderate

LEARNING OBJECTIVES: ECON.MANK.053 - Describe why society faces a trade-off between the production

of two goods.

TOPICS: Production possibilities model

Tradeoffs

KEYWORDS: BLOOM'S: Comprehension CUSTOM ID: 146.02.1 - MC - MANK08

147. Which of the following concepts *cannot* be illustrated by the production possibilities frontier?

a. efficiency

b. opportunity cost

c. equalityd. trade-offs

ANSWER: c

DIFFICULTY: Moderate

LEARNING OBJECTIVES: ECON.MANK.037 - Construct a production possibilities frontier.

TOPICS: Production possibilities model KEYWORDS: BLOOM'S: Comprehension CUSTOM ID: 147.02.1 - MC - MANK08

148. The opportunity cost of obtaining more of one good is shown on the production possibilities frontier as the

a. amount of the other good that must be given up.

b. market price of the additional amount produced.

c. amount of resources that must be devoted to its production.

d. number of dollars that must be spent to produce it.

ANSWER: a

DIFFICULTY: Moderate

LEARNING OBJECTIVES: ECON.MANK.037 - Construct a production possibilities frontier.

TOPICS: Production possibilities model

Opportunity cost

KEYWORDS: BLOOM'S: Comprehension CUSTOM ID: 148.02.1 - MC - MANK08

- 149. The bowed shape of the production possibilities frontier can be explained by the fact that
 - a. all resources are scarce.
 - b. economic growth is always occurring.
 - c. the opportunity cost of one good in terms of the other depends on how much of each good the economy is producing.
 - d. the only way to get more of one good is to get less of the other.

ANSWER: c

DIFFICULTY: Moderate

LEARNING OBJECTIVES: ECON.MANK.162 - Given a graph of a production possibilities frontier, determine

the opportunity cost for producing each commodity.

TOPICS: Production possibilities model

Opportunity cost

KEYWORDS: BLOOM'S: Comprehension CUSTOM ID: 149.02.1 - MC - MANK08

- 150. Economists believe that production possibilities frontiers are often bowed because
 - a. trade-offs inevitably create unemployment.
 - b. resources are not completely adaptable.
 - c. opportunity costs are constant.
 - d. of improvements in technology.

ANSWER: b

DIFFICULTY: Moderate

LEARNING OBJECTIVES: ECON.MANK.037 - Construct a production possibilities frontier.

TOPICS: Production possibilities model KEYWORDS: BLOOM'S: Comprehension CUSTOM ID: 150.02.1 - MC - MANK08

- 151. On a bowed production possibilities frontier, as you move down along the curve
 - a. more of one good must be given up to receive one unit of the other good.
 - b. the available production technology does not change.
 - c. the opportunity cost increases.
 - d. All of the above are correct.

ANSWER: d

DIFFICULTY: Moderate

LEARNING OBJECTIVES: ECON.MANK.037 - Construct a production possibilities frontier.

TOPICS: Production possibilities model KEYWORDS: BLOOM'S: Comprehension CUSTOM ID: 151.02.1 - MC - MANK08

- 152. When a production possibilities frontier is bowed outward, the opportunity cost of producing an additional unit of a good
 - a. increases as more of the good is produced.
 - b. decreases as more of the good is produced.
 - c. does not change as more of the good is produced.
 - d. may increase, decrease, or not change as more of the good is produced.

ANSWER: a

DIFFICULTY: Moderate

LEARNING OBJECTIVES: ECON.MANK.037 - Construct a production possibilities frontier.

TOPICS: Production possibilities model

Opportunity cost

KEYWORDS: BLOOM'S: Comprehension CUSTOM ID: 152.02.1 - MC - MANK08

153. Production possibilities frontiers are usually bowed outward. This is because

- a. the more resources a society uses to produce one good, the fewer resources it has available to produce another good.
- b. the opportunity cost of producing a good decreases as more and more of that good is produced.
- c. of the effects of technological change.
- d. resources are specialized; that is, some are better at producing particular goods rather than other goods.

ANSWER: d

DIFFICULTY: Challenging

LEARNING OBJECTIVES: ECON.MANK.037 - Construct a production possibilities frontier.

TOPICS: Production possibilities model

Tradeoffs

KEYWORDS: BLOOM'S: Comprehension CUSTOM ID: 153.02.1 - MC - MANK08

- 154. Economists believe that production possibilities frontiers
 - a. never have a bowed shape.
 - b. rarely have a bowed shape.
 - c. often have a bowed shape.
 - d. always have a bowed shape.

ANSWER: c

DIFFICULTY: Moderate

LEARNING OBJECTIVES: ECON.MANK.037 - Construct a production possibilities frontier.

TOPICS: Production possibilities model KEYWORDS: BLOOM'S: Comprehension CUSTOM ID: 154.02.1 - MC - MANK08

Table 2-1

The following table contains some production possibilities for an economy for a given month.

Hammers	Nails
3	900
6	?
9	300

155. Refer to Table 2-1. If the production possibilities frontier is bowed outward, then "?" could be

a. 400.

b. 450.

c. 600.

d. 750.

ANSWER: d

DIFFICULTY: Moderate

LEARNING OBJECTIVES: ECON.MANK.037 - Construct a production possibilities frontier.

TOPICS: Production possibilities model

Opportunity cost

KEYWORDS: BLOOM'S: Application
CUSTOM ID: 155.02.1 - MC - MANK08

Table 2-2

The following table contains some production possibilities for an economy for a given year:

Tennis Rackets	Tennis Balls
100	8000
200	6500
300	?

156. Refer to Table 2-2. If the production possibilities frontier is bowed outward, then "?" could be

- a. 6000.
- b. 5500.
- c. 5000.
- d. 4500.

ANSWER: d

DIFFICULTY: Moderate

LEARNING OBJECTIVES: ECON.MANK.037 - Construct a production possibilities frontier.

TOPICS: Production possibilities model

Opportunity cost

KEYWORDS: BLOOM'S: Application
CUSTOM ID: 156.02.1 - MC - MANK08

- 157. A production possibilities frontier can shift outward if
 - a. government increases the amount of money in the economy.
 - b. there is a technological improvement.
 - c. resources are shifted from the production of one good to the production of the other good.
 - d. the economy abandons inefficient production methods in favor of efficient production methods.

ANSWER: b

DIFFICULTY: Moderate

LEARNING OBJECTIVES: ECON.MANK.037 - Construct a production possibilities frontier.

TOPICS: Production possibilities model KEYWORDS: BLOOM'S: Comprehension CUSTOM ID: 157.02.1 - MC - MANK08

- 158. A production possibilities frontier shifts outward when
 - a. the economy experiences economic growth.
 - b. the desires of the economy's citizens change.
 - c. at least one of the basic principles of economics is violated.
 - d. opportunity costs are lessened.

ANSWER: a

DIFFICULTY: Moderate

LEARNING OBJECTIVES: ECON.MANK.037 - Construct a production possibilities frontier.

TOPICS: Production possibilities model

Economic growth

KEYWORDS: BLOOM'S: Comprehension CUSTOM ID: 158.02.1 - MC - MANK08

159. In a certain economy, jam and bread are produced, and the economy currently operates on its production possibilities

frontier. Which of the following events would allow the economy to produce more jam and more bread, relative to the quantities of those goods that are being produced now?

- a. Unemployed labor is put to work producing jam and bread.
- b. The economy puts its idle capital to work producing jam and bread.
- c. The economy experiences economic growth.
- d. All of the above are correct.

ANSWER: c

DIFFICULTY: Moderate

LEARNING OBJECTIVES: ECON.MANK.037 - Construct a production possibilities frontier.

TOPICS: Production possibilities model

Economic growth

KEYWORDS: BLOOM'S: Application
CUSTOM ID: 159.02.1 - MC - MANK08

- 160. In a certain economy, toys and greeting cards are produced, and the economy currently operates on its production possibilities frontier. Which of the following events would allow the economy to produce more toys and more greeting cards, relative to the quantities of those goods that are being produced now?
 - a. The economy experiences economic growth.
 - b. There is a technological advance in the toy industry, but the greeting card industry experiences no such advance.
 - c. There is a technological advance in the greeting card industry, but the toy industry experiences no such advance.
 - d. All of the above are correct.

ANSWER: d

DIFFICULTY: Moderate

LEARNING OBJECTIVES: ECON.MANK.037 - Construct a production possibilities frontier.

TOPICS: Production possibilities model

Economic growth

KEYWORDS: BLOOM'S: Application
CUSTOM ID: 160.02.1 - MC - MANK08

- 161. The country of Gerance produces two goods, cars and wine. Last year, it produced 1,000 cars and 15,000 cases of wine. This year, it produced 1,300 cars and 20,000 cases of wine. Given no other information, which of the following events could *not* explain this change?
 - a. Gerance experienced a reduction in unemployment.
 - b. Gerance experienced an improvement in car-making technology.
 - c. Gerance acquired more resources.
 - d. Any of these events could explain the change.

ANSWER: d

DIFFICULTY: Moderate

LEARNING OBJECTIVES: ECON.MANK.037 - Construct a production possibilities frontier.

TOPICS: Production possibilities model

Economic growth

KEYWORDS: BLOOM'S: Application
CUSTOM ID: 161.02.1 - MC - MANK08

162. Suppose an economy produces two goods, food and machines. This economy always operates on its production possibilities frontier. Last year, it produced 1000 units of food and 47 machines. This year, it is producing 1050 units of

food and 52 machines. Which of the following events could not explain the increase in output?

- a. a reduction in unemployment
- b. an increase in available labor
- c. an improvement in technology
- d. Any of these events could explain the increase in output.

ANSWER: a

DIFFICULTY: Moderate

LEARNING OBJECTIVES: ECON.MANK.037 - Construct a production possibilities frontier.

TOPICS: Production possibilities model

Economic growth

KEYWORDS: BLOOM'S: Application
CUSTOM ID: 162.02.1 - MC - MANK08

- 163. Suppose an economy produces two goods, food and machines. This economy always operates on its production possibilities frontier. Last year, it produced 1000 units of food and 47 machines. This year it experienced a technological advance in its machine-making industry. As a result, this year the society wants to produce 1050 units of food and 47 machines. Which of the following statements is correct?
 - a. Because the technological advance occurred in the machine-making industry, it will not be possible to increase food production without reducing machine production below 47.
 - b. Because the technological advance occurred in the machine-making industry, increases in output can only occur in the machine industry.
 - c. In order to increase food production in these circumstances without reducing machine production, the economy must reduce inefficiencies.
 - d. The technological advance reduced the amount of resources needed to produce 47 machines, so these resources could be used to produce more food.

ANSWER: d

DIFFICULTY: Challenging

LEARNING OBJECTIVES: ECON.MANK.037 - Construct a production possibilities frontier.

TOPICS: Production possibilities model

Economic growth

KEYWORDS: BLOOM'S: Analysis

CUSTOM ID: 163.02.1 - MC - MANK08

- 164. Suppose an economy only produces two goods, robots and ice cream. Last month, the economy produced 10 robots and 200 gallons of ice cream. This month, the same economy produced 15 robots and 240 gallons of ice cream. Which of the following statements could explain this change?
 - a. This month, the economy reduced the unemployment of its resources.
 - b. This month, the economy experienced an improvement in technology.
 - c. This month, the economy experienced an increase in resources
 - d. All of the above are correct.

ANSWER: d

DIFFICULTY: Moderate

LEARNING OBJECTIVES: ECON.MANK.037 - Construct a production possibilities frontier.

TOPICS: Production possibilities model

Economic growth

KEYWORDS: BLOOM'S: Application CUSTOM ID: 164.02.1 - MC - MANK08

165. A certain production possibilities frontier shows production possibilities for two goods, jewelry and clothing. Which of the following concepts *cannot* be illustrated by this model?

a. the flow of dollars between sellers of jewelry and clothing and buyers of jewelry and clothing

b. the tradeoff between production of jewelry and production of clothing

c. the opportunity cost of clothing in terms of jewelry

d. the effect of economic growth on production possibilities involving jewelry and clothing

ANSWER: a

DIFFICULTY: Moderate

LEARNING OBJECTIVES: ECON.MANK.037 - Construct a production possibilities frontier.

TOPICS: Production possibilities model

KEYWORDS: BLOOM'S: Application
CUSTOM ID: 165.02.1 - MC - MANK08

166. The production possibilities frontier is used to illustrate some basic economic ideas, including

a. scarcity.

b. opportunity cost.

c. economic growth.

d. All of the above are correct.

ANSWER: d
DIFFICULTY: Easy

LEARNING OBJECTIVES: ECON.MANK.037 - Construct a production possibilities frontier.

TOPICS: Production possibilities model

KEYWORDS: BLOOM'S: Knowledge CUSTOM ID: 166.02.1 - MC - MANK08

Table 2-3

Production Possibilities for Footville

Shoes	Socks
800	0
600	400
400	700
200	900
0	1000

167. **Refer to Table 2-3**. What is the opportunity cost to Footville of increasing the production of shoes from 400 to 600?

a. 400 socks

b. 300 socks

c. 200 socks

d. 100 socks

ANSWER: b

DIFFICULTY: Moderate

LEARNING OBJECTIVES: ECON.MANK.162 - Given a graph of a production possibilities frontier, determine

the opportunity cost for producing each commodity.

TOPICS: Production possibilities model

Opportunity cost

KEYWORDS: BLOOM'S: Comprehension

CUSTOM ID: 167.02.1 - MC - MANK08

168. **Refer to Table 2-3**. Which of the following statements is correct?

- a. The opportunity cost of an additional 200 shoes is constant at 200 socks.
- b. The opportunity cost of an additional 200 shoes is constant at 300 socks.
- c. Footville's production possibilities frontier is a straight, downward-sloping line.
- d. The opportunity cost of an additional 200 shoes increases as more socks are produced.

ANSWER: d

DIFFICULTY: Moderate

LEARNING OBJECTIVES: ECON.MANK.162 - Given a graph of a production possibilities frontier, determine

the opportunity cost for producing each commodity.

TOPICS: Production possibilities model

Opportunity cost

KEYWORDS: BLOOM'S: Application
CUSTOM ID: 168.02.1 - MC - MANK08

Table 2-4

Production Possibilities for Picnicland

Hotdogs	Burgers
1800	0
1350	450
900	750
450	975
0	1125

169. **Refer to Table 2-4**. What is the opportunity cost to Picnicland of increasing the production of hotdogs from 450 to 900?

- a. 150 burgers
- b. 225 burgers
- c. 300 burgers
- d. 450 burgers

ANSWER: b

DIFFICULTY: Moderate

LEARNING OBJECTIVES: ECON.MANK.162 - Given a graph of a production possibilities frontier, determine

the opportunity cost for producing each commodity.

TOPICS: Production possibilities model

Opportunity cost

KEYWORDS: BLOOM'S: Comprehension CUSTOM ID: 169.02.1 - MC - MANK08

170. **Refer to Table 2-4**. What is the opportunity cost to Picnicland of increasing the production of burgers from 450 to 750?

- a. 150 hotdogs
- b. 225 hotdogs
- c. 300 hotdogs
- d. 450 hotdogs

ANSWER: d

DIFFICULTY: Moderate

LEARNING OBJECTIVES: ECON.MANK.162 - Given a graph of a production possibilities frontier, determine

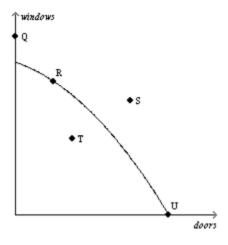
the opportunity cost for producing each commodity.

TOPICS: Production possibilities model

Opportunity cost

KEYWORDS: BLOOM'S: Comprehension CUSTOM ID: 170.02.1 - MC - MANK08

Figure 2-4



171. Refer to Figure 2-4. At which point is this economy producing its maximum possible quantity of doors?

a. R

b. S

c. T

d. U

ANSWER: d

DIFFICULTY: Moderate

LEARNING OBJECTIVES: ECON.MANK.037 - Construct a production possibilities frontier.

TOPICS: Production possibilities model

Efficiency

KEYWORDS: BLOOM'S: Application
CUSTOM ID: 171.02.1 - MC - MANK08

172. **Refer to Figure 2-4**. This economy has the ability to produce at which point(s)?

a. Q, R, T, U

b. R, T, U

c. R, U

d. T

ANSWER: b

DIFFICULTY: Moderate

LEARNING OBJECTIVES: ECON.MANK.037 - Construct a production possibilities frontier.

TOPICS: Production possibilities model

KEYWORDS: BLOOM'S: Application
CUSTOM ID: 172.02.1 - MC - MANK08

173. **Refer to Figure 2-4**. This economy *cannot* produce at which point(s)? a. Q b. Q, S c. Q, S, T d. S ANSWER: b DIFFICULTY: Moderate LEARNING OBJECTIVES: ECON.MANK.037 - Construct a production possibilities frontier. TOPICS: Production possibilities model KEYWORDS: **BLOOM'S: Application CUSTOM ID:** 173.02.1 - MC - MANK08 174. **Refer to Figure 2-4**. Efficient production is represented by which point(s)? a. Q, R, U b. R, T, U c. R, U d. S, T ANSWER: DIFFICULTY: Moderate LEARNING OBJECTIVES: ECON.MANK.163 - Given a graph of a production possibilities frontier, identify a bundle as inefficient, efficient, feasible, or infeasible. TOPICS: Production possibilities model Production costs KEYWORDS: **BLOOM'S: Application CUSTOM ID:** 174.02.1 - MC - MANK08 175. **Refer to Figure 2-4**. Inefficient production is represented by which point(s)? a. O, S b. O, S, T c. R, U d. T ANSWER: d **DIFFICULTY**: Moderate LEARNING OBJECTIVES: ECON.MANK.163 - Given a graph of a production possibilities frontier, identify a bundle as inefficient, efficient, feasible, or infeasible. TOPICS: Production possibilities model Efficiency KEYWORDS: **BLOOM'S: Application** 175.02.1 - MC - MANK08 **CUSTOM ID:** 176. **Refer to Figure 2-4**. Unemployment could cause this economy to produce at which point(s)? a. O, S b. Q, S, T c. R, U d. T ANSWER: d

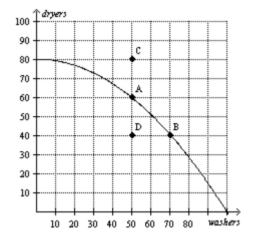
DIFFICULTY: Moderate

LEARNING OBJECTIVES: ECON.MANK.037 - Construct a production possibilities frontier.

TOPICS: Production possibilities model

KEYWORDS: BLOOM'S: Application
CUSTOM ID: 176.02.1 - MC - MANK08

Figure 2-5



- 177. **Refer to Figure 2-5**. If this economy devotes all of its resources to the production of dryers, then it will produce
 - a. 0 dryers and 100 washers.
 - b. 60 dryers and 50 washers.
 - c. 80 dryers and 0 washers.
 - d. 80 dryers and 50 washers.

ANSWER: c

DIFFICULTY: Moderate

LEARNING OBJECTIVES: ECON.MANK.037 - Construct a production possibilities frontier.

TOPICS: Production possibilities model

Specialization

KEYWORDS: BLOOM'S: Application
CUSTOM ID: 177.02.1 - MC - MANK08

178. **Refer to Figure 2-5**. It is possible for this economy to produce

a. 60 dryers and 50 washers.

b. 60 dryers and 60 washers.

c. 80 dryers and 50 washers.

d. All of the above.

ANSWER: a

DIFFICULTY: Moderate

LEARNING OBJECTIVES: ECON.MANK.037 - Construct a production possibilities frontier.

TOPICS: Production possibilities model

KEYWORDS: BLOOM'S: Application
CUSTOM ID: 178.02.1 - MC - MANK08

179. **Refer to Figure 2-5**. It is *not* possible for this economy to produce at point

a. A.

b. B.

c. C.

d. D.

ANSWER: c

DIFFICULTY: Moderate

LEARNING OBJECTIVES: ECON.MANK.037 - Construct a production possibilities frontier.

TOPICS: Production possibilities model

KEYWORDS: BLOOM'S: Application
CUSTOM ID: 179.02.1 - MC - MANK08

- 180. **Refer to Figure 2-5**. This economy cannot currently produce 70 washers and 70 dryers because
 - a. it is not using all of its resources.
 - b. it is not using the most efficient production process.
 - c. it does not have the resources and technology to produce that level of output.
 - d. All of the above are correct.

ANSWER: c

DIFFICULTY: Moderate

LEARNING OBJECTIVES: ECON.MANK.037 - Construct a production possibilities frontier.

TOPICS: Production possibilities model

KEYWORDS: BLOOM'S: Application
CUSTOM ID: 180.02.1 - MC - MANK08

- 181. **Refer to Figure 2-5.** Suppose this economy is producing at point D. Which of the following statements would best explain this situation?
 - a. The economy has insufficient resources to produce at a more desirable point.
 - b. The economy's available technology prevents it from producing at a more desirable point.
 - c. There is widespread unemployment in the economy.
 - d. Any of the above statements would be a legitimate explanation for this situation.

ANSWER: c

DIFFICULTY: Moderate

LEARNING OBJECTIVES: ECON.MANK.037 - Construct a production possibilities frontier.

TOPICS: Production possibilities model

KEYWORDS: BLOOM'S: Application
CUSTOM ID: 181.02.1 - MC - MANK08

- 182. **Refer to Figure 2-5**. Efficient production is represented by which point(s)?
 - a. A, B
 - b. A, B, D
 - c. A, B, C

d. C

ANSWER: a

DIFFICULTY: Moderate

LEARNING OBJECTIVES: ECON.MANK.163 - Given a graph of a production possibilities frontier, identify a

bundle as inefficient, efficient, feasible, or infeasible.

TOPICS: Production possibilities model

Efficiency

KEYWORDS: BLOOM'S: Application
CUSTOM ID: 182.02.1 - MC - MANK08

183. **Refer to Figure 2-5**. Inefficient production is represented by which point(s)?

a. A, B

b. C

c. C, D

d. D

ANSWER: d

DIFFICULTY: Moderate

LEARNING OBJECTIVES: ECON.MANK.163 - Given a graph of a production possibilities frontier, identify a

bundle as inefficient, efficient, feasible, or infeasible.

TOPICS: Production possibilities model

Efficiency

KEYWORDS: BLOOM'S: Application
CUSTOM ID: 183.02.1 - MC - MANK08

184. Refer to Figure 2-5. The opportunity cost of this economy moving from point A to point B is

a. 20 dryers.

b. 20 washers.

c. 20 dryers and 20 washers.

d. 60 dryers.

ANSWER: a

DIFFICULTY: Moderate

LEARNING OBJECTIVES: ECON.MANK.162 - Given a graph of a production possibilities frontier, determine

the opportunity cost for producing each commodity.

TOPICS: Production possibilities model

Opportunity cost

KEYWORDS: BLOOM'S: Application
CUSTOM ID: 184.02.1 - MC - MANK08

185. Refer to Figure 2-5. The opportunity cost of obtaining 40 additional dryers by moving from point D to point C is

a. 0 washers.

b. 20 washers.

c. 40 washers.

d. None of the above; the economy cannot move from point D to point C.

ANSWER: d

DIFFICULTY: Moderate

LEARNING OBJECTIVES: ECON.MANK.162 - Given a graph of a production possibilities frontier, determine

the opportunity cost for producing each commodity.

TOPICS: Production possibilities model

Opportunity cost

KEYWORDS: BLOOM'S: Application
CUSTOM ID: 185.02.1 - MC - MANK08

186. **Refer to Figure 2-5**. The opportunity cost of obtaining 20 additional dryers by moving from point D to point A is

a. 0 washers.

b. 20 washers.

c. 40 washers.

d. None of the above; the economy cannot move from point D to point A.

ANSWER: a

DIFFICULTY: Moderate

LEARNING OBJECTIVES: ECON.MANK.162 - Given a graph of a production possibilities frontier, determine

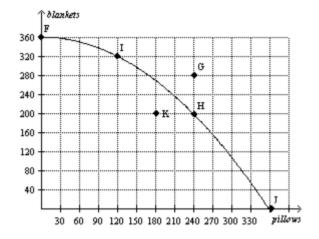
the opportunity cost for producing each commodity.

TOPICS: Production possibilities model

Opportunity cost

KEYWORDS: BLOOM'S: Application CUSTOM ID: 186.02.1 - MC - MANK08

Figure 2-6



- 187. Refer to Figure 2-6. If this economy devotes all of its resources to the production of blankets, then it will produce
 - a. 0 blankets and 360 pillows.
 - b. 200 blankets and 240 pillows.
 - c. 320 blankets and 120 pillows.
 - d. 360 blankets and 0 pillows.

ANSWER: d

DIFFICULTY: Moderate

LEARNING OBJECTIVES: ECON.MANK.037 - Construct a production possibilities frontier.

TOPICS: Production possibilities model

Specialization

KEYWORDS: BLOOM'S: Application CUSTOM ID: 187.02.1 - MC - MANK08

- 188. **Refer to Figure 2-6**. If this economy devotes one-half of its available resources to the production of blankets and the other half to the production of pillows, it could produce
 - a. 120 pillows and 320 blankets.
 - b. 180 pillows and 180 blankets.
 - c. 240 pillows and 200 blankets.
 - d. We would have to know the details of this economy's technology in order to determine this.

ANSWER: d

DIFFICULTY: Challenging

LEARNING OBJECTIVES: ECON.MANK.037 - Construct a production possibilities frontier.

TOPICS: Production possibilities model

KEYWORDS: BLOOM'S: Analysis

CUSTOM ID: 188.02.1 - MC - MANK08

- 189. **Refer to Figure 2-6**. A movement from point H to point K could be caused by
 - a. unemployment.
 - b. a decrease in society's preference for pillows.
 - c. fewer resources available for production of pillows.
 - d. All of the above are correct.

ANSWER: a

DIFFICULTY: Moderate

LEARNING OBJECTIVES: ECON.MANK.037 - Construct a production possibilities frontier.

TOPICS: Production possibilities model

KEYWORDS: BLOOM'S: Application
CUSTOM ID: 189.02.1 - MC - MANK08

- 190. **Refer to Figure 2-6.** If this economy moves from point F to point G, then which of the following statements is correct?
 - a. This economy has moved from a point of inefficient production to a point of efficient production.
 - b. This economy has experienced economic growth.
 - c. This economy has experienced an increase in employment.
 - d. None of the above is correct.

ANSWER: b

DIFFICULTY: Moderate

LEARNING OBJECTIVES: ECON.MANK.037 - Construct a production possibilities frontier.

TOPICS: Production possibilities model

Economic growth

KEYWORDS: BLOOM'S: Application
CUSTOM ID: 190.02.1 - MC - MANK08

- 191. **Refer to Figure 2-6**. The opportunity cost of this economy moving from point I to point H is
 - a. 120 pillows.
 - b. 120 blankets.
 - c. 120 blankets and 120 pillows.
 - d. 200 blankets.

ANSWER: b

DIFFICULTY: Moderate

LEARNING OBJECTIVES: ECON.MANK.162 - Given a graph of a production possibilities frontier, determine

the opportunity cost for producing each commodity.

TOPICS: Production possibilities model

Opportunity cost

KEYWORDS: BLOOM'S: Application
CUSTOM ID: 191.02.1 - MC - MANK08

192. Refer to Figure 2-6. The opportunity cost of this economy moving from point I to point F is

- a. zero.
- b. 40 blankets.
- c. 120 pillows.
- d. 360 blankets.

ANSWER: c

DIFFICULTY: Moderate

LEARNING OBJECTIVES: ECON.MANK.162 - Given a graph of a production possibilities frontier, determine

the opportunity cost for producing each commodity.

TOPICS: Production possibilities model

Opportunity cost

KEYWORDS: BLOOM'S: Application
CUSTOM ID: 192.02.1 - MC - MANK08

193. **Refer to Figure 2-6**. The opportunity cost of this economy moving from point K to point H is

- a. zero.
- b. 50 blankets.
- c. 60 pillows.
- d. 50 blankets and 60 pillows.

ANSWER: a

DIFFICULTY: Moderate

LEARNING OBJECTIVES: ECON.MANK.162 - Given a graph of a production possibilities frontier, determine

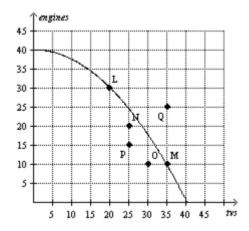
the opportunity cost for producing each commodity.

TOPICS: Production possibilities model

Opportunity cost

KEYWORDS: BLOOM'S: Application
CUSTOM ID: 193.02.1 - MC - MANK08

Figure 2-7



- 194. Refer to Figure 2-7. If this economy devotes all of its resources to the production of engines, then it will produce
 - a. 0 engines and 40 tvs.
 - b. 10 engines and 35 tvs.
 - c. 40 engines and 0 tvs.
 - d. 40 engines and 40 tvs.

ANSWER: c

DIFFICULTY: Moderate

LEARNING OBJECTIVES: ECON.MANK.037 - Construct a production possibilities frontier.

TOPICS: Production possibilities model

Specialization

KEYWORDS: BLOOM'S: Application
CUSTOM ID: 194.02.1 - MC - MANK08

195. **Refer to Figure 2-7**. This economy has the ability to produce at which point(s)?

a. N, O, P

b. L, M

c. L, M, N, O, P

d. L, M, Q

ANSWER: c

DIFFICULTY: Moderate

LEARNING OBJECTIVES: ECON.MANK.037 - Construct a production possibilities frontier.

TOPICS: Production possibilities model

KEYWORDS: BLOOM'S: Application
CUSTOM ID: 195.02.1 - MC - MANK08

196. **Refer to Figure 2-7**. This economy *cannot* produce at which point(s)?

a. L, M

b. N, O, P, Q

c. N, O, P

d. Q

ANSWER: d

DIFFICULTY: Moderate

LEARNING OBJECTIVES: ECON.MANK.037 - Construct a production possibilities frontier.

TOPICS: Production possibilities model

KEYWORDS: BLOOM'S: Application
CUSTOM ID: 196.02.1 - MC - MANK08

197. **Refer to Figure 2-7**. Efficient production is represented by which point(s)?

a. L, M

b. L, M, N, P, Q

c. N, O, P

d. Q

ANSWER: a

DIFFICULTY: Moderate

LEARNING OBJECTIVES: ECON.MANK.163 - Given a graph of a production possibilities frontier, identify a

bundle as inefficient, efficient, feasible, or infeasible.

TOPICS: Production possibilities model

Efficiency

KEYWORDS: BLOOM'S: Application
CUSTOM ID: 197.02.1 - MC - MANK08

198. **Refer to Figure 2-7**. Inefficient production is represented by which point(s)? a. L, M b. N, O, P, Q c. N, O, P d. O ANSWER: С DIFFICULTY: Moderate LEARNING OBJECTIVES: ECON.MANK.163 - Given a graph of a production possibilities frontier, identify a bundle as inefficient, efficient, feasible, or infeasible. TOPICS: Production possibilities model Efficiency KEYWORDS: **BLOOM'S: Application** 198.02.1 - MC - MANK08 **CUSTOM ID:** 199. **Refer to Figure 2-7**. Unemployment could cause this economy to produce at which point(s)? a. L, M b. N, O, P, Q c. N, O, P d. Q ANSWER: С DIFFICULTY: Moderate LEARNING OBJECTIVES: ECON.MANK.037 - Construct a production possibilities frontier. TOPICS: Production possibilities model **KEYWORDS: BLOOM'S: Application CUSTOM ID:** 199.02.1 - MC - MANK08 200. Refer to Figure 2-7. If this economy moved from point P to point N, then a. it still would not be producing efficiently. b. there would be no gain in either engines or tvs. c. it would be producing more engines and more tvs than at point P. d. It is not possible for this economy to move from point P to point N without additional resources. ANSWER: а DIFFICULTY: Moderate LEARNING OBJECTIVES: ECON.MANK.163 - Given a graph of a production possibilities frontier, identify a bundle as inefficient, efficient, feasible, or infeasible. TOPICS: Production possibilities model **KEYWORDS: BLOOM'S: Application CUSTOM ID:** 200.02.1 - MC - MANK08 201. **Refer to Figure 2-7.** What is the opportunity cost of moving from point L to point M? a. zero

b. 15 tvs

c. 20 engines and 15 tvs

d. 20 engines

ANSWER: d

DIFFICULTY: Moderate

LEARNING OBJECTIVES: ECON.MANK.162 - Given a graph of a production possibilities frontier, determine

the opportunity cost for producing each commodity.

TOPICS: Production possibilities model

Opportunity cost

KEYWORDS: BLOOM'S: Application
CUSTOM ID: 201.02.1 - MC - MANK08

202. **Refer to Figure 2-7.** What is the opportunity cost of moving from point M to point L?

a. zero

b. 15 tvs

c. 20 engines and 15 tvs

d. 20 engines

ANSWER: b

DIFFICULTY: Moderate

LEARNING OBJECTIVES: ECON.MANK.162 - Given a graph of a production possibilities frontier, determine

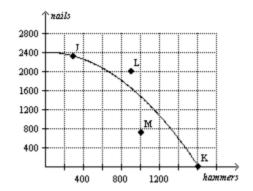
the opportunity cost for producing each commodity.

TOPICS: Production possibilities model

Opportunity cost

KEYWORDS: BLOOM'S: Application
CUSTOM ID: 202.02.1 - MC - MANK08

Figure 2-8



203. **Refer to Figure 2-8.** Point K represents an outcome in which

- a. production is inefficient.
- b. some of the economy's resources are unemployed.
- c. the economy is using all of its resources to produce hammers.
- d. the economy is using all of its nails to produce hammers.

ANSWER:

DIFFICULTY: Moderate

LEARNING OBJECTIVES: ECON.MANK.037 - Construct a production possibilities frontier.

TOPICS: Production possibilities model

Specialization

KEYWORDS: BLOOM'S: Application
CUSTOM ID: 203.02.1 - MC - MANK08

204. **Refer to Figure 2-8.** Which point on the graph best represents the fact that, because resources are scarce, not every

conceivable outcome is feasible?

a. point J

b. point K

c. point L

d. point M

ANSWER: c

DIFFICULTY: Moderate

LEARNING OBJECTIVES: ECON.MANK.163 - Given a graph of a production possibilities frontier, identify a

bundle as inefficient, efficient, feasible, or infeasible.

TOPICS: Production possibilities model

KEYWORDS: BLOOM'S: Application
CUSTOM ID: 204.02.1 - MC - MANK08

205. **Refer to Figure 2-8.** Efficient production is represented by which point(s)?

a. J

b. J, K

c. J, K, L

d. J, K, M

ANSWER: b

DIFFICULTY: Moderate

LEARNING OBJECTIVES: ECON.MANK.163 - Given a graph of a production possibilities frontier, identify a

bundle as inefficient, efficient, feasible, or infeasible.

TOPICS: Production possibilities model

Efficiency

KEYWORDS: BLOOM'S: Application CUSTOM ID: 205.02.1 - MC - MANK08

206. **Refer to Figure 2-8.** Inefficient production is represented by which point(s)?

a. K, M

b. L

c. L, M

d. M

ANSWER: d

DIFFICULTY: Moderate

LEARNING OBJECTIVES: ECON.MANK.163 - Given a graph of a production possibilities frontier, identify a

bundle as inefficient, efficient, feasible, or infeasible.

TOPICS: Production possibilities model

Efficiency

KEYWORDS: BLOOM'S: Application CUSTOM ID: 206.02.1 - MC - MANK08

207. **Refer to Figure 2-8.** To reach point L, the economy would have to

- a. acquire more resources or experience a technological advance.
- b. begin using its available resources more efficiently than it is currently using them.
- c. shift resources away from the production of nails and toward the production of hammers.
- d. None of the above are correct; the economy will never be able to reach point L.

ANSWER: a

DIFFICULTY: Moderate

LEARNING OBJECTIVES: ECON.MANK.037 - Construct a production possibilities frontier.

TOPICS: Production possibilities model

Economic growth

KEYWORDS: BLOOM'S: Application
CUSTOM ID: 207.02.1 - MC - MANK08

208. **Refer to Figure 2-8.** For this economy, as more and more hammers are produced, the opportunity cost of an additional hammer produced, in terms of nails,

- a. remains constant.
- b. increases.
- c. decreases.
- d. This answer cannot be determined from the graph.

ANSWER: b

DIFFICULTY: Moderate

LEARNING OBJECTIVES: ECON.MANK.162 - Given a graph of a production possibilities frontier, determine

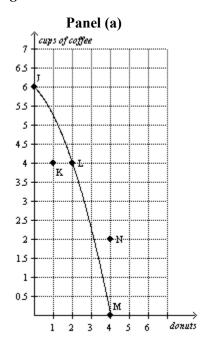
the opportunity cost for producing each commodity.

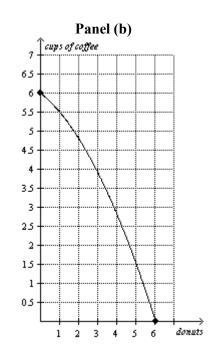
TOPICS: Production possibilities model

Opportunity cost

KEYWORDS: BLOOM'S: Application
CUSTOM ID: 208.02.1 - MC - MANK08

Figure 2-9





209. Refer to Figure 2-9, Panel (a). Production at point K is

- a. possible and efficient.
- b. possible but inefficient.
- c. impossible but efficient.
- d. impossible and inefficient.

ANSWER:

b

DIFFICULTY: Moderate

LEARNING OBJECTIVES: ECON.MANK.163 - Given a graph of a production possibilities frontier, identify a

bundle as inefficient, efficient, feasible, or infeasible.

TOPICS: Production possibilities model

Efficiency

KEYWORDS: BLOOM'S: Application
CUSTOM ID: 209.02.1 - MC - MANK08

210. Refer to Figure 2-9, Panel (a). Production is

a. possible at points J, K, L, and M, but efficient only at points J, L, and M.

b. possible at points J, K, L, and M, but efficient only at point K.

c. possible at points J, L, M, and N, but efficient only at points J, L, and M.

d. possible at points J, L, M, and N, but efficient only at point N.

ANSWER: a

DIFFICULTY: Moderate

LEARNING OBJECTIVES: ECON.MANK.163 - Given a graph of a production possibilities frontier, identify a

bundle as inefficient, efficient, feasible, or infeasible.

TOPICS: Production possibilities model

Efficiency

KEYWORDS: BLOOM'S: Application
CUSTOM ID: 210.02.1 - MC - MANK08

211. Refer to Figure 2-9, Panel (a). The movement from point M to point K could be caused by

a. an advance in production technology.

b. an improvement in efficiency.

c. economic growth.

d. unemployment.

ANSWER: d

DIFFICULTY: Moderate

LEARNING OBJECTIVES: ECON.MANK.037 - Construct a production possibilities frontier.

TOPICS: Production possibilities model

KEYWORDS: BLOOM'S: Application
CUSTOM ID: 211.02.1 - MC - MANK08

212. Refer to Figure 2-9, Panel (a). The opportunity cost of moving from point J to point L is

a. 2 donuts.

b. 2 donuts and 2 cups of coffee.

c. 2 cups of coffee.

d. 6 cups of coffee.

ANSWER: c

DIFFICULTY: Moderate

LEARNING OBJECTIVES: ECON.MANK.162 - Given a graph of a production possibilities frontier, determine

the opportunity cost for producing each commodity.

TOPICS: Production possibilities model

KEYWORDS: BLOOM'S: Application CUSTOM ID: 212.02.1 - MC - MANK08

- 213. Refer to Figure 2-9, Panel (a). The opportunity cost of moving from point M to point L is
 - a. 2 donuts.
 - b. 2 donuts and 4 cups of coffee.
 - c. 4 donuts.
 - d. 4 cups of coffee.

ANSWER: a

DIFFICULTY: Moderate

LEARNING OBJECTIVES: ECON.MANK.162 - Given a graph of a production possibilities frontier, determine

the opportunity cost for producing each commodity.

TOPICS: Production possibilities model

KEYWORDS: BLOOM'S: Application
CUSTOM ID: 213.02.1 - MC - MANK08

- 214. Refer to Figure 2-9, Panel (a). The opportunity cost of moving from point K to point L is
 - a. 0 cups of coffee.
 - b. 1 donut.
 - c. 2 donuts.
 - d. 4 cups of coffee.

ANSWER: a

DIFFICULTY: Moderate

LEARNING OBJECTIVES: ECON.MANK.162 - Given a graph of a production possibilities frontier, determine

the opportunity cost for producing each commodity.

TOPICS: Production possibilities model

KEYWORDS: BLOOM'S: Application
CUSTOM ID: 214.02.1 - MC - MANK08

- 215. Refer to Figure 2-9, Panel (a). The opportunity cost of one cup of coffee is highest when the economy produces
 - a. 0 cups of coffee.
 - b. 2 cups of coffee.
 - c. 4 cups of coffee.
 - d. 6 cups of coffee.

ANSWER: d

DIFFICULTY: Challenging

LEARNING OBJECTIVES: ECON.MANK.162 - Given a graph of a production possibilities frontier, determine

the opportunity cost for producing each commodity.

TOPICS: Production possibilities model

KEYWORDS: BLOOM'S: Analysis

CUSTOM ID: 215.02.1 - MC - MANK08

- 216. Refer to Figure 2-9, Panel (a). To gain 2 donuts by moving from point L to point M, society must sacrifice
 - a. efficiency.
 - b. employment.
 - c. 4 cups of coffee.
 - d. More than one of the above is correct.

ANSWER:

DIFFICULTY: Challenging

LEARNING OBJECTIVES: ECON.MANK.162 - Given a graph of a production possibilities frontier, determine

the opportunity cost for producing each commodity.

TOPICS: Production possibilities model

Opportunity cost

KEYWORDS: BLOOM'S: Analysis

CUSTOM ID: 216.02.1 - MC - MANK08

217. **Refer to Figure 2-9, Panel (a) and Panel (b).** A shift of the economy's production possibilities frontier from Panel (a) to Panel (b) could be caused by

- a. unemployment.
- b. an improvement in donut production technology.
- c. an improvement in coffee production technology.
- d. an improvement in both donut and coffee production technology.

ANSWER: b

DIFFICULTY: Moderate

LEARNING OBJECTIVES: ECON.MANK.163 - Given a graph of a production possibilities frontier, identify a

bundle as inefficient, efficient, feasible, or infeasible.

TOPICS: Production possibilities model

KEYWORDS: BLOOM'S: Application
CUSTOM ID: 217.02.1 - MC - MANK08

218. **Refer to Figure 2-9, Panel (a) and Panel (b).** Which of the following is *not* a result of the shift of the economy's production possibilities frontier from Panel (a) to Panel (b)?

- a. the tradeoff between the production of donuts and coffee changes
- b. the opportunity cost of a cup of coffee is higher at all levels of coffee production
- c. production of 4 donuts and 2 cups of coffee becomes possible
- d. production of 1 donut and 4 cups of coffee becomes efficient

ANSWER: d

DIFFICULTY: Challenging

LEARNING OBJECTIVES: ECON.MANK.163 - Given a graph of a production possibilities frontier, identify a

bundle as inefficient, efficient, feasible, or infeasible.

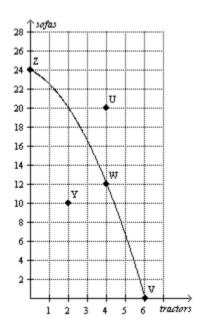
TOPICS: Production possibilities model

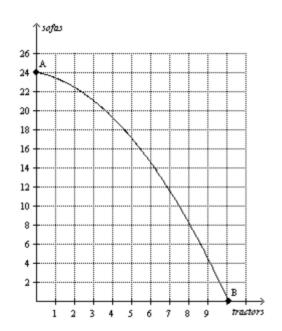
KEYWORDS: BLOOM'S: Analysis

CUSTOM ID: 218.02.1 - MC - MANK08

Figure 2-10

Panel (a) Panel (b)





219. Refer to Figure 2-10, Panel (a). Production at point Y is

- a. impossible and inefficient.
- b. impossible but efficient.
- c. possible but inefficient.
- d. possible and efficient.

ANSWER: c

DIFFICULTY: Moderate

LEARNING OBJECTIVES: ECON.MANK.163 - Given a graph of a production possibilities frontier, identify a

bundle as inefficient, efficient, feasible, or infeasible.

TOPICS: Production possibilities model

Efficiency

KEYWORDS: BLOOM'S: Application CUSTOM ID: 219.02.1 - MC - MANK08

220. Refer to Figure 2-10, Panel (a). Production is

a. possible at points V, W, Y, and Z, but efficient only at points V, W, and Z.

b. possible at points V, W, Y, and Z, but efficient only at point Y.

c. possible at points U, V, W, and Z, but efficient only at points V, W, and Z.

d. possible at points U, V, W, and Z, but efficient only at point U.

ANSWER: a

DIFFICULTY: Moderate

LEARNING OBJECTIVES: ECON.MANK.163 - Given a graph of a production possibilities frontier, identify a

bundle as inefficient, efficient, feasible, or infeasible.

TOPICS: Production possibilities model

Efficiency

KEYWORDS: BLOOM'S: Application
CUSTOM ID: 220.02.1 - MC - MANK08

221. Refer to Figure 2-10, Panel (a). The movement from point W to point Y could be caused by

a. economic growth.

- b. unemployment.
- c. an improvement in efficiency.
- d. an advance in production technology.

ANSWER: b

DIFFICULTY: Moderate

LEARNING OBJECTIVES: ECON.MANK.037 - Construct a production possibilities frontier.

TOPICS: Production possibilities model

KEYWORDS: BLOOM'S: Application
CUSTOM ID: 221.02.1 - MC - MANK08

- 222. Refer to Figure 2-10, Panel (a). The opportunity cost of one sofa is highest when the economy produces
 - a. 0 sofas.
 - b. 12 sofas.
 - c. 20 sofas.
 - d. 24 sofas.

ANSWER: d

DIFFICULTY: Challenging

LEARNING OBJECTIVES: ECON.MANK.162 - Given a graph of a production possibilities frontier, determine

the opportunity cost for producing each commodity.

TOPICS: Production possibilities model

Opportunity cost

KEYWORDS: BLOOM'S: Analysis

CUSTOM ID: 222.02.1 - MC - MANK08

- 223. Refer to Figure 2-10, Panel (a). To gain 2 tractors by moving from point W to point V, society must sacrifice
 - a. 12 sofas.
 - b. employment.
 - c. efficiency.
 - d. More than one of the above is correct.

ANSWER: a

DIFFICULTY: Challenging

LEARNING OBJECTIVES: ECON.MANK.162 - Given a graph of a production possibilities frontier, determine

the opportunity cost for producing each commodity.

TOPICS: Production possibilities model

Opportunity cost

KEYWORDS: BLOOM'S: Analysis

CUSTOM ID: 223.02.1 - MC - MANK08

- 224. **Refer to Figure 2-10, Panel (a) and Panel (b).** A shift of the economy's production possibilities frontier from Panel (a) to Panel (b) could be caused by
 - a. unemployment.
 - b. an improvement in sofa production technology.
 - c. an improvement in tractor production technology.
 - d. an improvement in both sofa and tractor production technology.

ANSWER: c

DIFFICULTY: Moderate

LEARNING OBJECTIVES: ECON.MANK.037 - Construct a production possibilities frontier.

TOPICS: Production possibilities model

KEYWORDS: BLOOM'S: Application CUSTOM ID: 224.02.1 - MC - MANK08

225. **Refer to Figure 2-10, Panel (a) and Panel (b).** Which of the following is *not* a result of the shift of the economy's production possibilities frontier from Panel (a) to Panel (b)?

- a. The tradeoff between the production of tractors and sofas changes.
- b. Production of 2 tractors and 10 sofas becomes efficient.
- c. Production of 6 tractors and 14 sofas becomes possible.
- d. The opportunity cost of a sofa is higher at all levels of sofa production.

ANSWER: b

DIFFICULTY: Challenging

LEARNING OBJECTIVES: ECON.MANK.163 - Given a graph of a production possibilities frontier, identify a

bundle as inefficient, efficient, feasible, or infeasible.

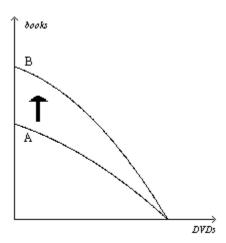
TOPICS: Production possibilities model

Efficiency

KEYWORDS: BLOOM'S: Analysis

CUSTOM ID: 225.02.1 - MC - MANK08

Figure 2-11



- 226. **Refer to Figure 2-11.** Which of the following events would explain the shift of the production possibilities frontier from A to B?
 - a. The economy's citizens developed an enhanced taste for books.
 - b. The economy experienced a technological advance in the production of books.
 - c. More capital became available in the economy.
 - d. More labor became available in the economy.

ANSWER: b

DIFFICULTY: Moderate

LEARNING OBJECTIVES: ECON.MANK.163 - Given a graph of a production possibilities frontier, identify a

bundle as inefficient, efficient, feasible, or infeasible.

TOPICS: Production possibilities model

KEYWORDS: BLOOM'S: Application

227. Refer to Figure 2-11. The shift of the production possibilities frontier from A to B illustrates

a. simultaneous technological advances in the book and DVD industries.

b. a reallocation of resources away from the production of DVDs and toward the production of books.

c. economic growth.

d. All of the above are correct.

ANSWER:

DIFFICULTY: Moderate

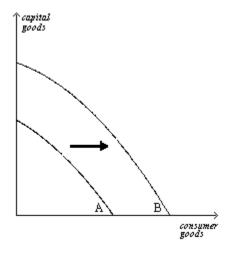
LEARNING OBJECTIVES: ECON.MANK.037 - Construct a production possibilities frontier.

TOPICS: Production possibilities model

Economic growth

KEYWORDS: BLOOM'S: Application
CUSTOM ID: 227.02.1 - MC - MANK08

Figure 2-12



- 228. **Refer to Figure 2-12.** Which of the following would most likely have caused the production possibilities frontier to shift outward from A to B?
 - a. a decrease in unemployment
 - b. a technological advance in the consumer goods industries
 - c. a general technological advance
 - d. an increase in the availability of capital-producing resources

ANSWER: c

DIFFICULTY: Moderate

LEARNING OBJECTIVES: ECON.MANK.037 - Construct a production possibilities frontier.

TOPICS: Production possibilities model

Economic growth

KEYWORDS: BLOOM'S: Application
CUSTOM ID: 228.02.1 - MC - MANK08

- 229. Refer to Figure 2-12. The shift of the production possibilities frontier from A to B can best be described as
 - a. a downturn in the economy.
 - b. economic growth.

c. an enhancement of equality.

d. an improvement in the allocation of resources.

ANSWER: b

DIFFICULTY: Moderate

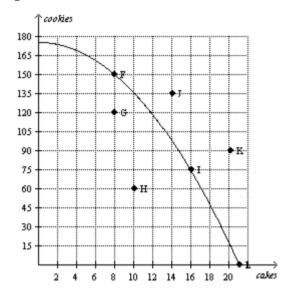
LEARNING OBJECTIVES: ECON.MANK.037 - Construct a production possibilities frontier.

TOPICS: Production possibilities model

Economic growth

KEYWORDS: BLOOM'S: Application CUSTOM ID: 229.02.1 - MC - MANK08

Figure 2-13



230. **Refer to Figure 2-13**. Which of the following combinations of points are both efficient and attainable for this economy?

a. G, H

b. F, I, L

c. F, G, H, I, L

d. J, K

ANSWER: b
DIFFICULTY: Easy

LEARNING OBJECTIVES: ECON.MANK.163 - Given a graph of a production possibilities frontier, identify a

bundle as inefficient, efficient, feasible, or infeasible.

TOPICS: Production possibilities model

Efficiency

KEYWORDS: BLOOM'S: Application
CUSTOM ID: 230.02.1 - MC - MANK08

- 231. **Refer to Figure 2-13**. Which of the following statements is true about point G for this economy?
 - a. Point G is currently unattainable.
 - b. Point G is efficient.
 - c. At point G, more cakes are produced than cookies.
 - d. There is unemployment at point G.

ANSWER: d

DIFFICULTY: Easy

LEARNING OBJECTIVES: ECON.MANK.037 - Construct a production possibilities frontier.

TOPICS: Production possibilities model

KEYWORDS: BLOOM'S: Application
CUSTOM ID: 231.02.1 - MC - MANK08

- 232. **Refer to Figure 2-13**. Which points are not currently attainable but could become achievable for this economy if there is an improvement in technology?
 - a. I, L
 - b. G, H
 - c. J, K
 - d. F. G

ANSWER: c

DIFFICULTY: Easy

LEARNING OBJECTIVES: ECON.MANK.037 - Construct a production possibilities frontier.

TOPICS: Production possibilities model

Economic growth

KEYWORDS: BLOOM'S: Application
CUSTOM ID: 232.02.1 - MC - MANK08

- 233. Refer to Figure 2-13. One difference between points F and G is that
 - a. Point G is unattainable with current resources, but point F is attainable.
 - b. All resources are fully employed at point F but there is unemployment at point G.
 - c. More output can be produced at point F but no additional output can be produced at point G.
 - d. This economy produces more cookies at point G than at point F.

ANSWER: b

DIFFICULTY: Moderate

LEARNING OBJECTIVES: ECON.MANK.037 - Construct a production possibilities frontier.

TOPICS: Production possibilities model

KEYWORDS: BLOOM'S: Application
CUSTOM ID: 233.02.1 - MC - MANK08

Table 2-5

Corn (in bushels)	Wheat (in bushels)
2000	0
1600	700
1200	1300
800	1800
400	2200
0	2500

- 234. **Refer to Table 2-5.** Table 2-5 shows one set of production possibilities. What is the opportunity cost of increasing the production of corn from 400 bushels to 800 bushels?
 - a. 200 bushels of wheat
 - b. 400 bushels of wheat
 - c. 600 bushels of wheat

d. 800 bushels of wheat

ANSWER: b

DIFFICULTY: Moderate

LEARNING OBJECTIVES: ECON.MANK.162 - Given a graph of a production possibilities frontier, determine

the opportunity cost for producing each commodity.

TOPICS: Production possibilities model

Opportunity cost

KEYWORDS: BLOOM'S: Analysis

CUSTOM ID: 234.02.1 - MC - MANK08

235. **Refer to Table 2-5.** Table 2-5 shows one set of production possibilities. What is the opportunity cost of an increase in the production of wheat from 700 bushels to 1300 bushels?

a. 800 bushels of corn

b. 600 bushels of corn

c. 400 bushels of corn

d. 400 bushels of wheat

ANSWER: c

DIFFICULTY: Moderate

LEARNING OBJECTIVES: ECON.MANK.162 - Given a graph of a production possibilities frontier, determine

the opportunity cost for producing each commodity.

TOPICS: Production possibilities model

Opportunity cost

KEYWORDS: BLOOM'S: Analysis

CUSTOM ID: 235.02.1 - MC - MANK08

236. **Refer to Table 2-5.** Table 2-5 shows one set of production possibilities. Which of the following statements is correct?

- a. The opportunity cost of a bushel of corn does not depend on how many bushels of wheat are being produced.
- b. The opportunity cost of a bushel of corn increases as more corn is produced.
- c. The opportunity cost of a bushel of corn decreases as more corn is produced.
- d. The opportunity cost of a bushel of wheat decreases as more wheat is produced.

ANSWER: b

DIFFICULTY: Moderate

LEARNING OBJECTIVES: ECON.MANK.162 - Given a graph of a production possibilities frontier, determine

the opportunity cost for producing each commodity.

TOPICS: Production possibilities model

Opportunity cost

KEYWORDS: BLOOM'S: Analysis

CUSTOM ID: 236.02.1 - MC - MANK08

- 237. **Refer to Table 2-5.** Table 2-5 shows one set of production possibilities. Based on the values in the table, the production possibilities frontier is
 - a. bowed outward indicating increasing opportunity costs.
 - b. bowed outward indicating decreasing opportunity costs.
 - c. a straight line indicating constant opportunity costs.
 - d. bowed inward indicating increasing opportunity costs.

ANSWER: a

DIFFICULTY: Moderate

LEARNING OBJECTIVES: ECON.MANK.162 - Given a graph of a production possibilities frontier, determine

the opportunity cost for producing each commodity.

TOPICS: Production possibilities model

Opportunity cost

KEYWORDS: BLOOM'S: Analysis

CUSTOM ID: 237.02.1 - MC - MANK08

238. **Refer to Table 2-5.** Table 2-5 shows one set of production possibilities. Which of the following combinations of corn and wheat is not currently attainable but would be attainable if there was an improvement in overall production technology?

a. 1600 bushels of corn and 300 bushels of wheat

- b. 1400 bushels of corn and 800 bushels of wheat
- c. 1000 bushels of corn and 2000 bushels of wheat
- d. 600 bushels of corn and 1800 bushels of wheat

ANSWER:

DIFFICULTY: Moderate

LEARNING OBJECTIVES: ECON.MANK.037 - Construct a production possibilities frontier.

TOPICS: Production possibilities model

Economic growth

KEYWORDS: BLOOM'S: Analysis

CUSTOM ID: 238.02.1 - MC - MANK08

239. Home is a country that produces two goods, pears and cellular phones. Last year, Home produced 450 bushels of pears and 1050 cellular phones. This year it produced 450 bushels of pears and 2000 cellular phones. Given no other information, which of the following events could explain this change?

- a. Home experienced increased unemployment.
- b. Home experienced a decline in pear-producing technology.
- c. Home experienced an improvement in cellular phone-making technology.
- d. Home experienced a reduction in resources.

ANSWER: c

DIFFICULTY: Moderate

LEARNING OBJECTIVES: ECON.MANK.163 - Given a graph of a production possibilities frontier, identify a

bundle as inefficient, efficient, feasible, or infeasible.

TOPICS: Production possibilities model

Economic growth

KEYWORDS: BLOOM'S: Application
CUSTOM ID: 239.02.1 - MC - MANK08

240. Indiadesh is a country that produces two goods, textiles and computers. Last year, Indiadesh produced 50,000 textiles and 1300 computers. This year it produced 45,000 textiles and 1100 computers. Given no further information, which of the following events could explain this change?

- a. Indiadesh decreased unemployment.
- b. Indiadesh experienced an improvement in textile-making technology.
- c. Indiadesh experienced an improvement in computer-making technology.
- d. Indiadesh experienced a reduction in resources.

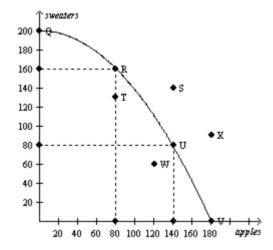
ANSWER: d
DIFFICULTY: Easy

LEARNING OBJECTIVES: ECON.MANK.037 - Construct a production possibilities frontier.

TOPICS: Production possibilities model

KEYWORDS: BLOOM'S: Application CUSTOM ID: 240.02.1 - MC - MANK08

Figure 2-14



Consider the production possibilities curve for a country that can produce sweaters, apples (in bushels), or a combination of the two

241. Refer to Figure 2-14. If this economy devotes all of its available resources to producing apples, then it will produce

- a. 0 bushels of apples and 200 sweaters.
- b. 80 bushels of apples and 160 sweaters
- c. 180 bushels of apples and 200 sweaters.
- d. 180 bushels of apples and 0 sweaters.

ANSWER: d

DIFFICULTY: Easy

LEARNING OBJECTIVES: ECON.MANK.037 - Construct a production possibilities frontier.

TOPICS: Production possibilities model

Specialization

KEYWORDS: BLOOM'S: Application
CUSTOM ID: 241.02.1 - MC - MANK08

242. **Refer to Figure 2-14.** Which combination of points show production possibilities only achievable with improvements in technology or increases in resources?

a. Q, R, U, and V

b. S and X

c. T and W

d. None of the above is correct.

ANSWER: b

DIFFICULTY: Moderate

LEARNING OBJECTIVES: ECON.MANK.037 - Construct a production possibilities frontier.

TOPICS: Production possibilities model

Economic growth

KEYWORDS: BLOOM'S: Application

CUSTOM ID: 242.02.1 - MC - MANK08

243. **Refer to Figure 2-14.** If this society moves from point U to point V,

a. it gives up 40 bushels of apples to get 80 sweaters.

b. it gives up 140 bushels of apples to get 80 sweaters.

c. it gives up 80 sweaters to get 140 bushels of apples.

d. it gives up 80 sweaters to get 40 bushels of apples.

ANSWER: d

DIFFICULTY: Moderate

LEARNING OBJECTIVES: ECON.MANK.037 - Construct a production possibilities frontier.

TOPICS: Production possibilities model

Specialization

KEYWORDS: BLOOM'S: Application CUSTOM ID: 243.02.1 - MC - MANK08

244. **Refer to Figure 2-14.** If this society is producing at point T,

a. there is unemployment.

b. production is efficient.

c. growth can only be achieved through an advancement in technology.

d. the opportunity cost of producing one more sweater is approximately 40 bushels of apples.

ANSWER:

DIFFICULTY: Moderate

LEARNING OBJECTIVES: ECON.MANK.037 - Construct a production possibilities frontier.

TOPICS: Production possibilities model

KEYWORDS: BLOOM'S: Application
CUSTOM ID: 244.02.1 - MC - MANK08

245. Refer to Figure 2-14. The opportunity cost of moving from point U to point R is

a. 60 bushels of apples.

b. 80 bushels of apples.

c. 80 sweaters.

d. 160 sweaters.

ANSWER: a

DIFFICULTY: Moderate

LEARNING OBJECTIVES: ECON.MANK.162 - Given a graph of a production possibilities frontier, determine

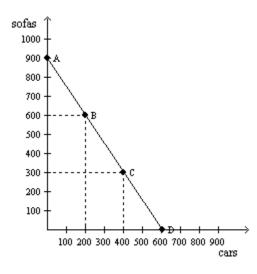
the opportunity cost for producing each commodity.

TOPICS: Production possibilities model

Opportunity cost

KEYWORDS: BLOOM'S: Application CUSTOM ID: 245.02.1 - MC - MANK08

Figure 2-15



- 246. **Refer to Figure 2-15**. Consider the production possibilities frontier for an economy that produces only sofas and cars. The opportunity cost of each car is
 - a. the slope of the production possibilities frontier.
 - b. 3/2 sofas.
 - c. 2/3 of a sofa.
 - d. Both a and b are correct.

ANSWER:

DIFFICULTY: Challenging

LEARNING OBJECTIVES: ECON.MANK.162 - Given a graph of a production possibilities frontier, determine

the opportunity cost for producing each commodity.

TOPICS: Production possibilities model

Opportunity cost

KEYWORDS: BLOOM'S: Application CUSTOM ID: 246.02.1 - MC - MANK08

- 247. **Refer to Figure 2-15**. Consider the production possibilities frontier for an economy that produces only sofas and cars. When society moves from point A to point B,
 - a. the opportunity cost is the same as when society moves from point B to point C.
 - b. it is giving up cars to get sofas.
 - c. the opportunity cost is increasing.
 - d. it moves from an inefficient point to an efficient point.

ANSWER: a

DIFFICULTY: Moderate

LEARNING OBJECTIVES: ECON.MANK.162 - Given a graph of a production possibilities frontier, determine

the opportunity cost for producing each commodity.

TOPICS: Production possibilities model

KEYWORDS: BLOOM'S: Application CUSTOM ID: 247.02.1 - MC - MANK08

- 248. The field of economics is traditionally divided into two broad subfields,
 - a. national economics and international economics.
 - b. consumer economics and producer economics.
 - c. private sector economics and public sector economics.
 - d. microeconomics and macroeconomics.

ANSWER: d
DIFFICULTY: Easy

LEARNING OBJECTIVES: ECON.MANK.204 - Given a scenario, determine if a microeconomist or a

macroeconomist would study it.

KEYWORDS: BLOOM'S: Knowledge CUSTOM ID: 248.02.1 - MC - MANK08

249. Microeconomics is the study of

a. how money affects the economy.

- b. how individual households and firms make decisions.
- c. how government affects the economy.
- d. how the economy as a whole works.

ANSWER: b
DIFFICULTY: Easy

LEARNING OBJECTIVES: ECON.MANK.204 - Given a scenario, determine if a microeconomist or a

macroeconomist would study it.

TOPICS: Microeconomics

KEYWORDS: BLOOM'S: Knowledge CUSTOM ID: 249.02.1 - MC - MANK08

250. Macroeconomics is the study of

a. individual decision makers.

b. international trade.

c. economy-wide phenomena.

d. markets for large products.

ANSWER: c
DIFFICULTY: Easy

LEARNING OBJECTIVES: ECON.MANK.204 - Given a scenario, determine if a microeconomist or a

macroeconomist would study it.

TOPICS: Macroeconomics

KEYWORDS: BLOOM'S: Knowledge CUSTOM ID: 250.02.1 - MC - MANK08

251. A microeconomist — as opposed to a macroeconomist — might study

- a. the effect of a national healthcare program on the nation's unemployment rate.
- b. the effect of new regulations on production in the pulp and paper industry.
- c. the effect of changes in interest rates on gross domestic product.
- d. the growth rate of production in the economy.

ANSWER: b

DIFFICULTY: Moderate

LEARNING OBJECTIVES: ECON.MANK.204 - Given a scenario, determine if a microeconomist or a

macroeconomist would study it.

TOPICS: Microeconomics

KEYWORDS: BLOOM'S: Application
CUSTOM ID: 251.02.1 - MC - MANK08

- a. the impact of minimum-wage laws on employment in the fast food industry
- b. the effect of changes in household saving rates on the growth rate of national income
- c. the impact of faster money growth on the rate of inflation
- d. a comparison of alternative tax policies and their respective impacts on the rate of the nation's economic growth

ANSWER:

DIFFICULTY: Moderate

LEARNING OBJECTIVES: ECON.MANK.204 - Given a scenario, determine if a microeconomist or a

macroeconomist would study it.

TOPICS: Microeconomics

KEYWORDS: BLOOM'S: Application CUSTOM ID: 252.02.1 - MC - MANK08

- 253. Which of the following would likely be studied by a microeconomist rather than a macroeconomist?
 - a. the effect of foreign direct investment on economic growth
 - b. the effect of a sales tax on the cigarette industry
 - c. the effect of an investment tax credit on the economy's capital stock
 - d. the effect of a war on government spending

ANSWER: b

DIFFICULTY: Moderate

LEARNING OBJECTIVES: ECON.MANK.204 - Given a scenario, determine if a microeconomist or a

macroeconomist would study it.

TOPICS: Microeconomics

KEYWORDS: BLOOM'S: Application
CUSTOM ID: 253.02.1 - MC - MANK08

- 254. A macroeconomist as opposed to a microeconomist might study the effect of
 - a. changes in the money supply on the inflation rate.
 - b. an increase in the gas tax on fuel consumption.
 - c. a technological advance on the natural gas industry.
 - d. a hurricane on prices in the orange industry.

ANSWER: a

DIFFICULTY: Moderate

LEARNING OBJECTIVES: ECON.MANK.204 - Given a scenario, determine if a microeconomist or a

macroeconomist would study it.

TOPICS: Macroeconomics

KEYWORDS: BLOOM'S: Application
CUSTOM ID: 254.02.1 - MC - MANK08

- 255. A macroeconomist as opposed to a microeconomist would study
 - a. the effects of rent control on housing in New York City.
 - b. the effects of foreign competition on the US auto industry.
 - c. the effects of borrowing by the federal government.
 - d. the effects of raising the gasoline tax on transit ridership.

ANSWER: c

DIFFICULTY: Moderate

LEARNING OBJECTIVES: ECON.MANK.204 - Given a scenario, determine if a microeconomist or a

macroeconomist would study it.

TOPICS: Macroeconomics

KEYWORDS: BLOOM'S: Application

CUSTOM ID: 255.02.1 - MC - MANK08

256. Which of the following areas of study typifies macroeconomics as opposed to microeconomics?

- a. the effects of rent control on the availability of housing in New York City
- b. the economic impact of tornadoes on cities and towns in Oklahoma
- c. how tariffs on shoes affects the shoe industry
- d. the effect on the economy of changes in the nation's unemployment rate

ANSWER:

DIFFICULTY: Moderate

LEARNING OBJECTIVES: ECON.MANK.204 - Given a scenario, determine if a microeconomist or a

macroeconomist would study it.

TOPICS: Macroeconomics

KEYWORDS: BLOOM'S: Application CUSTOM ID: 256.02.1 - MC - MANK08

257. Which of the following would likely be studied by a macroeconomist rather than a microeconomist?

- a. the effect of an increase in the alcohol tax on the market for beer
- b. the effect of foreign competition on the domestic auto industry
- c. the effect of a price war in the airline industry
- d. the effect of an increase in the minimum wage on an economy's overall rate of unemployment

ANSWER: d

DIFFICULTY: Moderate

LEARNING OBJECTIVES: ECON.MANK.204 - Given a scenario, determine if a microeconomist or a

macroeconomist would study it.

TOPICS: Macroeconomics

KEYWORDS: BLOOM'S: Application
CUSTOM ID: 257.02.1 - MC - MANK08

258. Which of the following statements best captures the relationship between microeconomics and macroeconomics?

- a. For the most part, microeconomists are unconcerned with macroeconomics, and macroeconomists are unconcerned with microeconomics.
- b. Microeconomists study markets for small products, whereas macroeconomists study markets for large products.
- c. Microeconomics and macroeconomics are distinct from one another, yet they are closely related.
- d. Microeconomics is oriented toward policy studies, whereas macroeconomics is oriented toward theoretical studies.

ANSWER: c

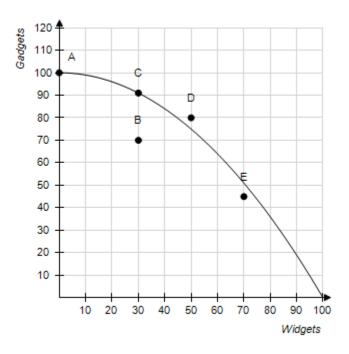
DIFFICULTY: Moderate

LEARNING OBJECTIVES: ECON.MANK.204 - Given a scenario, determine if a microeconomist or a

macroeconomist would study it.

KEYWORDS: BLOOM'S: Comprehension CUSTOM ID: 258.02.1 - MC - MANK08

Figure 2-16



- 259. Refer to Figure 2-16. If this economy devotes all of its resources to the production of gadgets, then it will produce
 - a. 0 gadgets and 100 widgets.
 - b. 50 gadgets and 70 widgets.
 - c. 100 gadgets and 0 widgets.
 - d. 80 gadgets and 90 widgets.

ANSWER:

DIFFICULTY: Moderate

LEARNING OBJECTIVES: ECON.MANK.037 - Construct a production possibilities frontier.

TOPICS: Production possibilities model

Specialization

KEYWORDS: BLOOM'S: Application
CUSTOM ID: 259.02.1 - MC - MANK08

260. Refer to Figure 2-16. It is possible for this economy to produce

a. 30 gadgets and 90 widgets.

b. 50 gadgets and 80 widgets.

c. 80 gadgets and 50 widgets.

d. 90 gadgets and 30 widgets.

ANSWER: d

DIFFICULTY: Moderate

LEARNING OBJECTIVES: ECON.MANK.037 - Construct a production possibilities frontier.

TOPICS: Production possibilities model

KEYWORDS: BLOOM'S: Application
CUSTOM ID: 260.02.1 - MC - MANK08

a. A.

b. B.

c. C.

d. D.

ANSWER: d

DIFFICULTY: Moderate

LEARNING OBJECTIVES: ECON.MANK.037 - Construct a production possibilities frontier.

TOPICS: Production possibilities model

KEYWORDS: BLOOM'S: Application
CUSTOM ID: 261.02.1 - MC - MANK08

- 262. **Refer to Figure 2-16.** Suppose this economy is producing at point B. Which of the following statements would best explain this situation?
 - a. The economy does not have enough resources to produce more of either product.
 - b. The economy's available technology prevents it from producing more of either product.
 - c. There is widespread unemployment in the economy.
 - d. The economy is getting all it can from the scarce resources available.

ANSWER:

DIFFICULTY: Moderate

LEARNING OBJECTIVES: ECON.MANK.037 - Construct a production possibilities frontier.

TOPICS: Production possibilities model

KEYWORDS: BLOOM'S: Application
CUSTOM ID: 262.02.1 - MC - MANK08

- 263. **Refer to Figure 2-16**. Efficient production is represented by which point(s)?
 - a. B, D, E
 - b. D
 - c. C, B
 - d. A, C

ANSWER: d

DIFFICULTY: Moderate

LEARNING OBJECTIVES: ECON.MANK.163 - Given a graph of a production possibilities frontier, identify a

bundle as inefficient, efficient, feasible, or infeasible.

TOPICS: Efficiency

Production possibilities model

KEYWORDS: BLOOM'S: Application
CUSTOM ID: 263.02.1 - MC - MANK08

- 264. **Refer to Figure 2-16**. Inefficient production is represented by which point(s)?
 - a. A, C
 - b. B, C
 - c. B, E
 - d. D

ANSWER: c

DIFFICULTY: Moderate

LEARNING OBJECTIVES: ECON.MANK.163 - Given a graph of a production possibilities frontier, identify a

bundle as inefficient, efficient, feasible, or infeasible.

TOPICS: Efficiency

Production possibilities model

KEYWORDS: BLOOM'S: Application
CUSTOM ID: 264.02.1 - MC - MANK08

265. **Refer to Figure 2-16**. The opportunity cost of obtaining 30 additional widgets by moving from point A to point C is approximately

- a. 10 gadgets.
- b. 30 widgets
- c. 10 gadgets and 30 widgets.
- d. 0 gadgets.

ANSWER: a

DIFFICULTY: Difficult

LEARNING OBJECTIVES: ECON.MANK.162 - Given a graph of a production possibilities frontier, determine

the opportunity cost for producing each commodity.

TOPICS: Opportunity cost

Production possibilities model

KEYWORDS: BLOOM'S: Application
CUSTOM ID: 265.02.1 - MC - MANK08

266. Refer to Figure 2-16. The opportunity cost of obtaining 20 additional widgets by moving from point C to point D is

a. 0 gadgets.

b. 10 gadgets.

c. 20 gadgets.

d. none of the above; the economy cannot move from point C to point D.

ANSWER: d

DIFFICULTY: Difficult

LEARNING OBJECTIVES: ECON.MANK.162 - Given a graph of a production possibilities frontier, determine

the opportunity cost for producing each commodity.

TOPICS: Opportunity cost

Production possibilities model

KEYWORDS: BLOOM'S: Application CUSTOM ID: 266.02.1 - MC - MANK08

267. **Refer to Figure 2-16**. The opportunity cost of obtaining approximately 20 additional gadgets by moving from point B to point C is

a. 0 widgets.

b. 10 widgets.

c. 20 widgets.

d. none of the above; the economy cannot move from point B to point C.

ANSWER: a

DIFFICULTY: Difficult

LEARNING OBJECTIVES: ECON.MANK.162 - Given a graph of a production possibilities frontier, determine

the opportunity cost for producing each commodity.

TOPICS: Opportunity cost

Production possibilities model

KEYWORDS: BLOOM'S: Application CUSTOM ID: 267.02.1 - MC - MANK08

268. **Refer to Figure 2-16**. The opportunity cost of obtaining 30 additional gadgets by moving from point B to point A is

a. 0 widgets.

b. 10 widgets.

c. 20 widgets.d. 30 widgets.

ANSWER: d

DIFFICULTY: Difficult

LEARNING OBJECTIVES: ECON.MANK.162 - Given a graph of a production possibilities frontier, determine

the opportunity cost for producing each commodity.

TOPICS: Opportunity cost

Production possibilities model

KEYWORDS: BLOOM'S: Application
CUSTOM ID: 268.02.1 - MC - MANK08

269. **Refer to Figure 2-16**. The opportunity cost of obtaining approximately 10 additional gadgets by moving from point C to point A is

a. 10 gadgets.b. 30 widgets

c. 10 gadgets and 30 widgets.

d. 0 gadgets.

ANSWER: b

DIFFICULTY: Difficult

LEARNING OBJECTIVES: ECON.MANK.162 - Given a graph of a production possibilities frontier, determine

the opportunity cost for producing each commodity.

TOPICS: Opportunity cost

Production possibilities model

KEYWORDS: BLOOM'S: Application CUSTOM ID: 269.02.1 - MC - MANK08

270. **Refer to Figure 2-16**. Which of the following statements is true about the opportunity cost of obtaining approximately 20 additional gadgets by moving from point B to point C?

a. The opportunity cost is the 70 gadgets that are no longer produced.

b. The opportunity cost is zero because the economy does not give up producing widgets to go from producing at point B to point C.

c. The opportunity cost is greater than zero widgets but less than 70 gadgets.

d. The opportunity cost is greater than 70 gadgets.

ANSWER: b

DIFFICULTY: Difficult

LEARNING OBJECTIVES: ECON.MANK.162 - Given a graph of a production possibilities frontier, determine

the opportunity cost for producing each commodity.

TOPICS: Opportunity cost

Production possibilities model

KEYWORDS: BLOOM'S: Application
CUSTOM ID: 270.02.1 - MC - MANK08

- 1. When economists are trying to explain the world, they are
 - a. scientists.
 - b. policy advisers.
 - c. in the realm of microeconomics rather than macroeconomics.
 - d. in the realm of normative economics rather than positive economics.

ANSWER: a

DIFFICULTY: Easy

LEARNING OBJECTIVES: ECON.MANK.042 - Contrast when an economist acts as a policy adviser and

when an economist acts as a scientist.

TOPICS: Economic thinking

KEYWORDS: BLOOM'S: Knowledge

CUSTOM ID: 001.02.2 - MC - MANK08

- 2. When economists are trying to help improve the world, they are
 - a. in the realm of positive economics rather than normative economics.
 - b. in the realm of macroeconomics rather than microeconomics.
 - c. scientists.
 - d. policy advisers.

ANSWER: d
DIFFICULTY: Easy

LEARNING OBJECTIVES: ECON.MANK.042 - Contrast when an economist acts as a policy adviser and

when an economist acts as a scientist.

TOPICS: Economic thinking

KEYWORDS: BLOOM'S: Knowledge

CUSTOM ID: 002.02.2 - MC - MANK08

- 3. Which of the following statements is correct about the roles of economists?
 - a. Economists are best viewed as policy advisers.
 - b. Economists are best viewed as scientists.
 - c. In trying to explain the world, economists are policy advisers; in trying to improve the world, they are scientists.
 - d. In trying to explain the world, economists are scientists; in trying to improve the world, they are policy advisers.

ANSWER: d

DIFFICULTY: Moderate

LEARNING OBJECTIVES: ECON.MANK.042 - Contrast when an economist acts as a policy adviser and

when an economist acts as a scientist.

TOPICS: Economic thinking

KEYWORDS: BLOOM'S: Comprehension CUSTOM ID: 003.02.2 - MC - MANK08

- 4. When an economist is asked a question like "why is unemployment higher for teenagers than for older workers?" the economist
 - a. is asked to explain the cause of an economic event.
 - b. is asked to recommend a policy to improve economic outcomes.
 - c. is asked as a policy adviser.
 - d. does not have enough information to respond.

ANSWER: a

DIFFICULTY: Easy

LEARNING OBJECTIVES: ECON.MANK.024 - Classify the different functions an economist may serve.

TOPICS: Economic thinking

KEYWORDS: BLOOM'S: Comprehension CUSTOM ID: 004.02.2 - MC - MANK08

- 5. The difference between economists speaking as scientists or policy advisers boil down to the difference between
 - a. assumptions and theories.
 - b. true statements and false statements.
 - c. specific statements and general statements.
 - d. positive statements and normative statements.

ANSWER: d

DIFFICULTY: Moderate

LEARNING OBJECTIVES: ECON.MANK.021 - Classify an economic statement as either positive or

normative.

TOPICS: Economic thinking

KEYWORDS: BLOOM'S: Comprehension CUSTOM ID: 005.02.2 - MC - MANK08

- 6. Normative statements are
 - a. prescriptive, whereas positive statements are descriptive.
 - b. descriptive, whereas positive statements are prescriptive.
 - c. backward-looking, whereas positive statements are forward-looking.
 - d. forward-looking, whereas positive statements are backward-looking.

ANSWER: a

DIFFICULTY: Easy

LEARNING OBJECTIVES: ECON.MANK.021 - Classify an economic statement as either positive or

normative.

TOPICS: Economic thinking

KEYWORDS: BLOOM'S: Knowledge

CUSTOM ID: 006.02.2 - MC - MANK08

- 7. Positive statements are
 - a. prescriptive.
 - b. claims about how the world should be.
 - c. claims about how the world is.
 - d. made by economists speaking as policy advisers.

ANSWER: c
DIFFICULTY: Easy

LEARNING OBJECTIVES: ECON.MANK.021 - Classify an economic statement as either positive or

normative.

TOPICS: Economic thinking

KEYWORDS: BLOOM'S: Knowledge

CUSTOM ID: 007.02.2 - MC - MANK08

- 8. Normative statements are
 - a. not usually made by economists.
 - b. claims about how the world should be.
 - c. claims about how variables in the economy normally behave.
 - d. pessimistic interpretations of the economy.

ANSWER: b
DIFFICULTY: Easy

LEARNING OBJECTIVES: ECON.MANK.021 - Classify an economic statement as either positive or

normative.

TOPICS: Economic thinking

KEYWORDS: BLOOM'S: Knowledge

CUSTOM ID: 008.02.2 - MC - MANK08

- 9. Positive statements are *not*
 - a. descriptive.
 - b. prescriptive.
 - c. claims about how the world is.
 - d. made by economists speaking as scientists.

ANSWER: b

DIFFICULTY: Moderate

LEARNING OBJECTIVES: ECON.MANK.021 - Classify an economic statement as either positive or

normative.

TOPICS: Economic thinking

KEYWORDS: BLOOM'S: Comprehension CUSTOM ID: 009.02.2 - MC - MANK08

- 10. Normative statements are not
 - a. descriptive.
 - b. prescriptive.
 - c. claims about how the world should be.
 - d. made by economists speaking as policy advisers.

ANSWER: a

DIFFICULTY: Moderate

LEARNING OBJECTIVES: ECON.MANK.021 - Classify an economic statement as either positive or

normative.

TOPICS: Economic thinking

KEYWORDS: BLOOM'S: Comprehension CUSTOM ID: 010.02.2 - MC - MANK08

- 11. A statement describing how the world is
 - a. is a normative statement.
 - b. is a positive statement.
 - c. would only be made by an economist speaking as a policy adviser.
 - d. would only be made by an economist employed by the government.

ANSWER: b
DIFFICULTY: Easy

LEARNING OBJECTIVES: ECON.MANK.021 - Classify an economic statement as either positive or

normative.

TOPICS: Economic thinking

KEYWORDS: BLOOM'S: Comprehension CUSTOM ID: 011.02.2 - MC - MANK08

- 12. A statement describing how the world should be
 - a. is a normative statement.
 - b. is a positive statement.
 - c. would only be made by an economist speaking as a scientist.
 - d. would only be made by an economist employed by the government.

ANSWER: a

DIFFICULTY: Easy

LEARNING OBJECTIVES: ECON.MANK.021 - Classify an economic statement as either positive or

normative.

TOPICS: Economic thinking

KEYWORDS: BLOOM'S: Comprehension CUSTOM ID: 012.02.2 - MC - MANK08

- 13. One way to characterize the difference between positive statements and normative statements is as follows:
 - a. Positive statements tend to reflect optimism about the economy and its future, whereas normative statements tend to reflect pessimism about the economy and its future.
 - b. Positive statements offer descriptions of the way things are, whereas normative statements offer opinions on how things ought to be.
 - c. Positive statements involve advice on policy matters, whereas normative statements are supported by scientific theory and observation.
 - d. Economists outside of government tend to make normative statements, whereas government-employed economists tend to make positive statements.

ANSWER: b

DIFFICULTY: Moderate

LEARNING OBJECTIVES: ECON.MANK.021 - Classify an economic statement as either positive or

normative.

TOPICS: Economic thinking

KEYWORDS: BLOOM'S: Comprehension CUSTOM ID: 013.02.2 - MC - MANK08

- 14. Economists view positive statements as
 - a. affirmative, justifying existing economic policy.
 - b. optimistic, putting the best possible interpretation on things.
 - c. descriptive, making a claim about how the world is.
 - d. prescriptive, making a claim about how the world ought to be.

ANSWER: c

DIFFICULTY: Moderate

LEARNING OBJECTIVES: ECON.MANK.021 - Classify an economic statement as either positive or

normative.

TOPICS: Economic thinking

KEYWORDS: BLOOM'S: Comprehension

CUSTOM ID: 014.02.2 - MC - MANK08

15. Economists view normative statements as

a. prescriptive, making a claim about how the world ought to be.

b. descriptive, making a claim about how the world is.

c. statements about the normal condition of the world.

d. pessimistic, putting the worst possible interpretation on things.

ANSWER: a

DIFFICULTY: Moderate

LEARNING OBJECTIVES: ECON.MANK.021 - Classify an economic statement as either positive or

normative.

TOPICS: Economic thinking

KEYWORDS: BLOOM'S: Comprehension CUSTOM ID: 015.02.2 - MC - MANK08

- 16. Economists speaking like scientists make
 - a. normative statements.
 - b. prescriptive statements.
 - c. claims about how the world is.
 - d. claims about how the world should be.

ANSWER:

DIFFICULTY: Moderate

LEARNING OBJECTIVES: ECON.MANK.042 - Contrast when an economist acts as a policy adviser and

when an economist acts as a scientist.

TOPICS: Economic thinking

KEYWORDS: BLOOM'S: Comprehension CUSTOM ID: 016.02.2 - MC - MANK08

- 17. Economists speaking like policy advisers make
 - a. positive statements.
 - b. descriptive statements.
 - c. claims about how the world is.
 - d. claims about how the world should be.

ANSWER:

DIFFICULTY: Moderate

LEARNING OBJECTIVES: ECON.MANK.042 - Contrast when an economist acts as a policy adviser and

when an economist acts as a scientist.

TOPICS: Economic thinking

KEYWORDS: BLOOM'S: Comprehension CUSTOM ID: 017.02.2 - MC - MANK08

- 18. Economists speaking like scientists make
 - a. positive statements.
 - b. prescriptive statements.
 - c. claims about how the world should be.
 - d. More than one of the above is correct.

ANSWER: a

DIFFICULTY: Moderate

LEARNING OBJECTIVES: ECON.MANK.042 - Contrast when an economist acts as a policy adviser and

when an economist acts as a scientist.

TOPICS: Economic thinking

KEYWORDS: BLOOM'S: Comprehension CUSTOM ID: 018.02.2 - MC - MANK08

19. Economists speaking like policy advisers make

a. claims about how the world is.

b. descriptive statements.

c. normative statements.

d. More than one of the above is correct.

ANSWER: c

DIFFICULTY: Moderate

LEARNING OBJECTIVES: ECON.MANK.042 - Contrast when an economist acts as a policy adviser and

when an economist acts as a scientist.

TOPICS: Economic thinking

KEYWORDS: BLOOM'S: Comprehension CUSTOM ID: 019.02.2 - MC - MANK08

20. When economists make positive statements, they are

a. speaking as scientists.

b. speaking as policy advisers.

c. making claims about how the world should be.

d. revealing that they are very conservative in their views of how the world works.

ANSWER: a

DIFFICULTY: Moderate

LEARNING OBJECTIVES: ECON.MANK.021 - Classify an economic statement as either positive or

normative.

TOPICS: Economic thinking

KEYWORDS: BLOOM'S: Comprehension CUSTOM ID: 020.02.2 - MC - MANK08

21. When economists make normative statements, they are

a. speaking as scientists.

b. speaking as policy advisers.

c. making claims about how the world is.

d. revealing that they are very liberal in their views of how the world works.

ANSWER: b

DIFFICULTY: Moderate

LEARNING OBJECTIVES: ECON.MANK.042 - Contrast when an economist acts as a policy adviser and

when an economist acts as a scientist.

TOPICS: Economic thinking

KEYWORDS: BLOOM'S: Comprehension CUSTOM ID: 021.02.2 - MC - MANK08

22. When economists make

- a. positive statements, they are speaking not as policy advisers but as scientists.
- b. positive statements, they are speaking not as scientists but as forecasters.
- c. normative statements, they are speaking not as policy advisers but as scientists.
- d. normative statements, they are speaking not as policy advisers but as model-builders.

ANSWER: a

DIFFICULTY: Moderate

LEARNING OBJECTIVES: ECON.MANK.042 - Contrast when an economist acts as a policy adviser and

when an economist acts as a scientist.

TOPICS: Economic thinking

KEYWORDS: BLOOM'S: Comprehension CUSTOM ID: 022.02.2 - MC - MANK08

- 23. When economists make
 - a. positive statements, they are speaking not as scientists but as policy advisers.
 - b. positive statements, they are speaking not as scientists but as forecasters.
 - c. normative statements, they are speaking not as scientists but as policy advisers.
 - d. normative statements, they are speaking not as policy advisers but as model-builders.

ANSWER: c

DIFFICULTY: Moderate

LEARNING OBJECTIVES: ECON.MANK.042 - Contrast when an economist acts as a policy adviser and

when an economist acts as a scientist.

TOPICS: Economic thinking

KEYWORDS: BLOOM'S: Comprehension CUSTOM ID: 023.02.2 - MC - MANK08

- 24. You know an economist has crossed the line from policy adviser to scientist when he or she
 - a. claims that the problem at hand is widely misunderstood by non-economists.
 - b. makes positive statements.
 - c. talks about values.
 - d. makes a claim about how the world should be.

ANSWER: b

DIFFICULTY: Moderate

LEARNING OBJECTIVES: ECON.MANK.042 - Contrast when an economist acts as a policy adviser and

when an economist acts as a scientist.

TOPICS: Economic thinking

KEYWORDS: BLOOM'S: Comprehension CUSTOM ID: 024.02.2 - MC - MANK08

- 25. You know an economist has crossed the line from scientist to policy adviser when he or she
 - a. claims that the problem at hand is widely misunderstood by non-economists.
 - b. talks about the evidence.
 - c. makes normative statements.
 - d. makes a claim about how the world is.

ANSWER:

DIFFICULTY: Moderate

LEARNING OBJECTIVES: ECON.MANK.042 - Contrast when an economist acts as a policy adviser and

when an economist acts as a scientist.

TOPICS: Economic thinking

KEYWORDS: BLOOM'S: Comprehension CUSTOM ID: 025.02.2 - MC - MANK08

26. A positive economic statement such as "Pollution taxes decrease the quantity of pollution firms generate"

a. would likely be made by an economist acting as a policy adviser.

b. would require values and data to be evaluated.

c. would require data but not values to be evaluated.

d. could not be evaluated by economists acting as scientists.

ANSWER:

DIFFICULTY: Moderate

LEARNING OBJECTIVES: ECON.MANK.021 - Classify an economic statement as either positive or

normative.

TOPICS: Economic thinking

KEYWORDS: BLOOM'S: Comprehension CUSTOM ID: 026.02.2 - MC - MANK08

27. A normative economic statement such as "The minimum wage should be abolished"

a. would likely be made by an economist acting as a scientist.

b. would require values and data to be evaluated.

c. would require data but not values to be evaluated.

d. could not be evaluated by economists acting as policy advisers.

ANSWER: b

DIFFICULTY: Moderate

LEARNING OBJECTIVES: ECON.MANK.042 - Contrast when an economist acts as a policy adviser and

when an economist acts as a scientist.

TOPICS: Economic thinking

KEYWORDS: BLOOM'S: Comprehension CUSTOM ID: 027.02.2 - MC - MANK08

28. In principle, we can

a. ignore positive statements when choosing among various public policy alternatives.

b. ignore normative statements when choosing among various public policy alternatives.

c. confirm or refute positive statements by examining evidence.

d. confirm or refute normative statements by examining evidence.

ANSWER: c

DIFFICULTY: Moderate

LEARNING OBJECTIVES: ECON.MANK.021 - Classify an economic statement as either positive or

normative.

TOPICS: Economic thinking

KEYWORDS: BLOOM'S: Comprehension CUSTOM ID: 028.02.2 - MC - MANK08

29. Which of the following is *not* correct?

a. Evaluating statements about how the world should be involves values as well as facts.

- b. Positive statements can, in principle, be confirmed or refuted by examining evidence.
- c. Normative statements can be judged using data alone.
- d. Deciding what is good or bad policy is not just a matter of science.

ANSWER:

DIFFICULTY: Moderate

LEARNING OBJECTIVES: ECON.MANK.021 - Classify an economic statement as either positive or

normative.

TOPICS: Economic thinking

KEYWORDS: BLOOM'S: Comprehension CUSTOM ID: 029.02.2 - MC - MANK08

- 30. When an economist evaluates a positive statement, he or she is primarily
 - a. examining evidence.
 - b. acting as a scientist.
 - c. concerned with verifying how the world is.
 - d. All of the above are correct.

ANSWER: d

DIFFICULTY: Moderate

LEARNING OBJECTIVES: ECON.MANK.042 - Contrast when an economist acts as a policy adviser and

when an economist acts as a scientist.

TOPICS: Economic thinking

KEYWORDS: BLOOM'S: Comprehension CUSTOM ID: 030.02.2 - MC - MANK08

- 31. Normative conclusions
 - a. come from positive analysis alone.
 - b. are based on ignorance of positive analysis.
 - c. involve value judgments.
 - d. reflect the economist's role as scientist.

ANSWER: c

DIFFICULTY: Moderate

LEARNING OBJECTIVES: ECON.MANK.021 - Classify an economic statement as either positive or

normative.

TOPICS: Economic thinking

KEYWORDS: BLOOM'S: Comprehension CUSTOM ID: 031.02.2 - MC - MANK08

- 32. Which of the following is an example of a positive, as opposed to normative, statement?
 - a. Inflation is more harmful to the economy than unemployment is.
 - b. If welfare payments increase, the world will be a better place.
 - c. Prices rise when the government prints too much money.
 - d. When public policies are evaluated, the benefits to the economy of improved equality should be considered more important than the costs of reduced efficiency.

ANSWER:

DIFFICULTY: Moderate

LEARNING OBJECTIVES: ECON.MANK.021 - Classify an economic statement as either positive or

normative.

TOPICS: Economic thinking

KEYWORDS: BLOOM'S: Application

CUSTOM ID: 032.02.2 - MC - MANK08

- 33. Which of the following is an example of a positive, as opposed to normative, statement?
 - a. When the minimum wage is increased, unemployment is a predictable consequence.
 - b. The income tax rate should be increased to offset the budget deficit.
 - c. Increasing government spending is the best way to help the economy move out of a recession.
 - d. More than one of the above are positive statements.

ANSWER: a

DIFFICULTY: Moderate

LEARNING OBJECTIVES: ECON.MANK.021 - Classify an economic statement as either positive or

normative.

TOPICS: Economic thinking

KEYWORDS: BLOOM'S: Application

CUSTOM ID: 033.02.2 - MC - MANK08

- 34. Which of the following is a positive, as opposed to a normative, statement?
 - a. The US Department of Justice should allow a merger between AT&T and T-Mobile because it would have little effect on consumers.
 - b. Antitrust laws should be used to prevent further concentration in the wireless telephone service market.
 - c. The US Department of Justice sued AT&T to block its merger with T-Mobile.
 - d. The wireless telephone service market is too highly concentrated.

ANSWER: c

DIFFICULTY: Easy

LEARNING OBJECTIVES: ECON.MANK.021 - Classify an economic statement as either positive or

normative.

TOPICS: Economic thinking

KEYWORDS: BLOOM'S: Application

CUSTOM ID: 034.02.2 - MC - MANK08

- 35. Which of the following statements is an example of a positive, as opposed to normative, statement?
 - a. Americans deserve a cleaner environment.
 - b. Reducing emissions reduces days missed from school due to asthma.
 - c. All Americans are entitled to quality health care.
 - d. Economic policies should focus on improving equality.

ANSWER: b

DIFFICULTY: Moderate

LEARNING OBJECTIVES: ECON.MANK.021 - Classify an economic statement as either positive or

normative.

TOPICS: Economic thinking KEYWORDS: BLOOM'S: Analysis

CUSTOM ID: 035.02.2 - MC - MANK08

36. "Ensuring that Social Security is financially sound for future generations is an important use of taxpayer dollars" is an example of a

- a. normative economic statement.
- b. positive economic statement.
- c. statement made by an economist working as a scientist.
- d. judgment based on evaluation of evidence, not values.

ANSWER: a

DIFFICULTY: Moderate

LEARNING OBJECTIVES: ECON.MANK.021 - Classify an economic statement as either positive or

normative.

TOPICS: Economic thinking

KEYWORDS: BLOOM'S: Application

CUSTOM ID: 036.02.2 - MC - MANK08

- 37. "Prices rise when the quantity of money rises rapidly" is an example of a
 - a. negative economic statement.
 - b. positive economic statement.
 - c. normative economic statement.
 - d. statement that contradicts one of the basic principles of economics.

ANSWER: b

DIFFICULTY: Moderate

LEARNING OBJECTIVES: ECON.MANK.021 - Classify an economic statement as either positive or

normative.

TOPICS: Economic thinking

KEYWORDS: BLOOM'S: Application

CUSTOM ID: 037.02.2 - MC - MANK08

- 38. Which of the following is *not* an example of a positive, as opposed to normative, statement?
 - a. Higher gasoline prices will reduce gasoline consumption.
 - b. Equality is more important than efficiency.
 - c. Trade restrictions lower our standard of living.
 - d. If a nation wants to avoid inflation, it will restrict the growth rate of the quantity of money.

ANSWER: b

DIFFICULTY: Moderate

LEARNING OBJECTIVES: ECON.MANK.021 - Classify an economic statement as either positive or

normative.

TOPICS: Economic thinking

KEYWORDS: BLOOM'S: Application

CUSTOM ID: 038.02.2 - MC - MANK08

- 39. Which of the following is an example of a normative, as opposed to positive, statement?
 - a. Universal health care would be good for U.S. citizens.
 - b. An increase in the cigarette tax would cause a decrease in the number of smokers.
 - c. A decrease in the minimum wage would decrease unemployment.
 - d. A law requiring the federal government to balance its budget would increase economic growth.

ANSWER: a

DIFFICULTY: Challenging

LEARNING OBJECTIVES: ECON.MANK.021 - Classify an economic statement as either positive or

normative.

TOPICS: Economic thinking

KEYWORDS: BLOOM'S: Application

CUSTOM ID: 039.02.2 - MC - MANK08

- 40. Which of the following is an example of a normative, as opposed to positive, statement?
 - a. Gasoline prices ought to be lower than they are now.
 - b. The federal government should raise taxes on wealthy people.
 - c. The social security system is a good system and it deserves to be preserved as it is.
 - d. All of the above are normative statements.

ANSWER: d

DIFFICULTY: Moderate

LEARNING OBJECTIVES: ECON.MANK.021 - Classify an economic statement as either positive or

normative.

TOPICS: Economic thinking

KEYWORDS: BLOOM'S: Application

CUSTOM ID: 040.02.2 - MC - MANK08

41. Which of the following is an example of a normative, as opposed to positive, statement?

a. If the price of a product decreases, people's willingness to buy that product will increase.

b. Reducing tax rates on the wealthy would benefit the nation.

c. If the national saving rate were to increase, so would the rate of economic growth.

d. The elimination of trade restrictions would increase an economy's standard of living.

ANSWER: b

DIFFICULTY: Moderate

LEARNING OBJECTIVES: ECON.MANK.021 - Classify an economic statement as either positive or

normative.

TOPICS: Economic thinking

KEYWORDS: BLOOM'S: Application

CUSTOM ID: 041.02.2 - MC - MANK08

- 42. Which of the following is an example of a normative, as opposed to positive, statement?
 - a. Following the most recent recession, the economy is recovering at a slower than usual pace.
 - b. To stimulate the economy during the most recent recession, the federal government increased spending.
 - c. In response to the most recent recession, the federal government extended the duration of unemployment benefits.
 - d. The federal government's responses to the most recent recession were insufficient.

ANSWER: d

DIFFICULTY: Moderate

LEARNING OBJECTIVES: ECON.MANK.021 - Classify an economic statement as either positive or

normative.

TOPICS: Economic thinking

KEYWORDS: BLOOM'S: Application

CUSTOM ID: 042.02.2 - MC - MANK08

- 43. Which of the following is an example of a normative as opposed to a positive statement?
 - a. The discount rate is the interest rate the Federal Reserve charges banks to borrow funds.

- b. The US income tax rate increases with the amount of income earned.
- c. The government should increase the tax on gasoline.
- d. The US unemployment rate increased to 10 percent in 2009.

ANSWER: c
DIFFICULTY: Easy

LEARNING OBJECTIVES: ECON.MANK.021 - Classify an economic statement as either positive or

normative.

TOPICS: Economic thinking

KEYWORDS: BLOOM'S: Application

CUSTOM ID: 043.02.2 - MC - MANK08

- 44. President Truman once said he wanted to find a one-armed economist because when he asked his economists for advice, they always answered, "On the one hand, ... On the other hand, ..." Truman's observation that economists' advice is not always straightforward
 - a. is rooted in the principle that people face tradeoffs.
 - b. indicates that economists recognize that there are opportunity costs associated with policy decisions.
 - c. confirms that economists are not suited to be presidential advisers.
 - d. More than one of the above is correct.

ANSWER:

DIFFICULTY: Moderate

LEARNING OBJECTIVES: ECON.MANK.024 - Classify the different functions an economist may serve.

TOPICS: Economic thinking

KEYWORDS: BLOOM'S: Comprehension CUSTOM ID: 044.02.2 - MC - MANK08

- 45. Which of the following is the best explanation for why President Harry Truman once said that he wanted to find a one-armed economist?
 - a. President Truman received input from so many economists that he only wanted one view from each.
 - b. President Truman thought economists should analyze policies but not make or enforce them.
 - c. Economists understand that most policy decisions involve trade-offs so they are likely to present multiple views of policies.
 - d. A one-armed economist would conduct only positive analysis and no normative analysis.

ANSWER:

DIFFICULTY: Moderate

LEARNING OBJECTIVES: ECON.MANK.024 - Classify the different functions an economist may serve.

TOPICS: Economic thinking

KEYWORDS: BLOOM'S: Comprehension CUSTOM ID: 045.02.2 - MC - MANK08

- 46. The Council of Economic Advisers
 - a. was created in 1776 and consists of three members and a staff of several dozen economists.
 - b. was created in 1776 and consists of thirty members and a staff of a dozen economists.
 - c. was created in 1946 and consists of three members and a staff of several dozen economists.
 - d. was created in 1946 and consists of thirty members and a staff of a dozen economists.

ANSWER: c

DIFFICULTY: Moderate

LEARNING OBJECTIVES: ECON.MANK.024 - Classify the different functions an economist may serve.

TOPICS: Economic thinking

U.S. economy

KEYWORDS: BLOOM'S: Comprehension CUSTOM ID: 046.02.2 - MC - MANK08

- 47. The Council of Economic Advisers
 - a. was created in 1946.
 - b. advises the president of the United States on economic policy matters.
 - c. writes the annual Economic Report of the President.
 - d. All of the above are correct.

ANSWER: d

DIFFICULTY: Moderate

LEARNING OBJECTIVES: ECON.MANK.024 - Classify the different functions an economist may serve.

TOPICS: Economic thinking

U.S. economy

KEYWORDS: BLOOM'S: Comprehension CUSTOM ID: 047.02.2 - MC - MANK08

- 48. Duties of the Council of Economic Advisers include
 - a. advising the president and writing the annual Economic Report of the President.
 - b. implementing the president's tax policies.
 - c. tracking the behavior of the nation's money supply.
 - d. All of the above are correct.

ANSWER: a

DIFFICULTY: Moderate

LEARNING OBJECTIVES: ECON.MANK.024 - Classify the different functions an economist may serve.

TOPICS: Economic thinking

U.S. economy

KEYWORDS: BLOOM'S: Comprehension CUSTOM ID: 048.02.2 - MC - MANK08

- 49. In addition to advising the president, one duty of the Council of Economic Advisers is to
 - a. prepare the federal budget.
 - b. write government regulations.
 - c. advise Congress on economic matters.
 - d. write the annual *Economic Report of the President*.

ANSWER: d

DIFFICULTY: Easy

LEARNING OBJECTIVES: ECON.MANK.024 - Classify the different functions an economist may serve.

TOPICS: Economic thinking

U.S. economy

KEYWORDS: BLOOM'S: Knowledge CUSTOM ID: 049.02.2 - MC - MANK08

- 50. The Economic Report of the President
 - a. discusses recent developments in the economy and presents analysis of current policy issues.

b. is written by the Council of Economic Advisers.

c. is the responsibility of the economists at the Office of Management and Budget.

d. Both a and b are correct.

ANSWER: d
DIFFICULTY: Easy

LEARNING OBJECTIVES: ECON.MANK.024 - Classify the different functions an economist may serve.

TOPICS: Economic thinking

U.S. economy

KEYWORDS: BLOOM'S: Knowledge CUSTOM ID: 050.02.2 - MC - MANK08

51. Economists at which of the following offices help formulate spending plans and regulatory policies?

a. Office of Management and Budget

b. Department of the Treasury

c. Congressional Budget Office

d. The Federal Reserve

ANSWER: a

DIFFICULTY: Moderate

LEARNING OBJECTIVES: ECON.MANK.024 - Classify the different functions an economist may serve.

TOPICS: Economic thinking

U.S. economy

KEYWORDS: BLOOM'S: Knowledge CUSTOM ID: 051.02.2 - MC - MANK08

52. Economists at the Department of the Treasury

a. design U.S. currency and coins.

b. provide Congress with the annual budget.

c. enforce the U.S. antitrust laws.

d. provide advice on tax policy to the President.

ANSWER: d
DIFFICULTY: Easy

LEARNING OBJECTIVES: ECON.MANK.024 - Classify the different functions an economist may serve.

TOPICS: Economic thinking

U.S. economy

KEYWORDS: BLOOM'S: Knowledge CUSTOM ID: 052.02.2 - MC - MANK08

53. The president of the United States receives tax policy advice from economists in the

a. Federal Reserve.

b. Department of Justice.

c. Department of the Treasury.

d. Congressional Budget Office.

ANSWER: c

DIFFICULTY: Easy

LEARNING OBJECTIVES: ECON.MANK.024 - Classify the different functions an economist may serve.

TOPICS: Economic thinking

U.S. economy

KEYWORDS: BLOOM'S: Knowledge CUSTOM ID: 053.02.2 - MC - MANK08

- 54. The design of tax policy is one of the responsibilities of economists who work at the
 - a. Council of Economic Advisers.
 - b. Federal Reserve.
 - c. Department of the Treasury.
 - d. Congressional Budget Office.

ANSWER:

DIFFICULTY: Easy

LEARNING OBJECTIVES: ECON.MANK.024 - Classify the different functions an economist may serve.

TOPICS: Economic thinking

U.S. economy

KEYWORDS: BLOOM'S: Knowledge CUSTOM ID: 054.02.2 - MC - MANK08

- 55. A duty of economists at the Department of Labor is to
 - a. analyze data on workers.
 - b. schedule federal holidays.
 - c. enforce the nation's antitrust laws.
 - d. All of the above are correct.

ANSWER: a

DIFFICULTY: Easy

LEARNING OBJECTIVES: ECON.MANK.024 - Classify the different functions an economist may serve.

TOPICS: Economic thinking

U.S. economy

KEYWORDS: BLOOM'S: Knowledge CUSTOM ID: 055.02.2 - MC - MANK08

- 56. Analysis of data on workers and those looking for work is conducted by economists at the
 - a. Office of Management and Budget.
 - b. Department of Labor.
 - c. Congressional Budget Office.
 - d. Department of the Treasury.

ANSWER: b

DIFFICULTY: Easy

LEARNING OBJECTIVES: ECON.MANK.024 - Classify the different functions an economist may serve.

TOPICS: Economic thinking

U.S. economy

KEYWORDS: BLOOM'S: Knowledge CUSTOM ID: 056.02.2 - MC - MANK08

- 57. Economists at the Department of Justice
 - a. track the behavior of the nation's money supply.
 - b. advise Congress on economic matters.

c. help enforce the nation's antitrust laws.

d. prepare the federal budget.

ANSWER:

DIFFICULTY: Easy

LEARNING OBJECTIVES: ECON.MANK.024 - Classify the different functions an economist may serve.

TOPICS: Economic thinking

U.S. economy

KEYWORDS: BLOOM'S: Knowledge 057.02.2 - MC - MANK08 **CUSTOM ID:**

- 58. The nation's antitrust laws are enforced by economists at the Department of
 - a. Labor.
 - b. Health and Human Services.
 - c. Justice. d. Treasury.

ANSWER:

С DIFFICULTY: Easy

LEARNING OBJECTIVES: ECON.MANK.024 - Classify the different functions an economist may serve.

TOPICS: Economic thinking

U.S. economy

KEYWORDS: BLOOM'S: Knowledge **CUSTOM ID:** 058.02.2 - MC - MANK08

- 59. Some, but not all, government economists are employed within the administrative branch of government. Which of the following government agencies employs economists *outside* of the administrative branch?
 - a. the Department of Labor
 - b. the Department of the Treasury
 - c. the Congressional Budget Office
 - d. the Council of Economic Advisers

ANSWER:

DIFFICULTY: Moderate

LEARNING OBJECTIVES: ECON.MANK.024 - Classify the different functions an economist may serve.

TOPICS: Economic thinking

U.S. economy

KEYWORDS: BLOOM'S: Comprehension 059.02.2 - MC - MANK08 **CUSTOM ID:**

- 60. Economists who are primarily responsible for advising Congress on economic matters work in which agency?
 - a. the Federal Reserve
 - b. the Congressional Budget Office
 - c. the Department of the Treasury
 - d. the Department of Commerce

ANSWER: b

DIFFICULTY: Easy

LEARNING OBJECTIVES: ECON.MANK.024 - Classify the different functions an economist may serve.

TOPICS: Economic thinking U.S. economy

KEYWORDS: BLOOM'S: Knowledge CUSTOM ID: 060.02.2 - MC - MANK08

- 61. Congress relies on economists at the Congressional Budget Office to
 - a. enforce the nation's antitrust laws.
 - b. set the nation's monetary policy.
 - c. provide evidence that incumbent members of Congress are performing well in their jobs.
 - d. provide independent evaluations of policy proposals.

ANSWER: d

DIFFICULTY: Moderate

LEARNING OBJECTIVES: ECON.MANK.024 - Classify the different functions an economist may serve.

TOPICS: Economic thinking

U.S. economy

KEYWORDS: BLOOM'S: Comprehension CUSTOM ID: 061.02.2 - MC - MANK08

- 62. The President receives economic policy advice from economists at each of the following except
 - a. the Council of Economic Advisors.
 - b. the Department of the Treasury.
 - c. the Congressional Budget office.
 - d. the Department of Labor.

ANSWER: c

DIFFICULTY: Easy

LEARNING OBJECTIVES: ECON.MANK.024 - Classify the different functions an economist may serve.

TOPICS: Economic thinking

U.S. economy

KEYWORDS: BLOOM'S: Knowledge CUSTOM ID: 062.02.2 - MC - MANK08

- 63. The Federal Reserve
 - a. designs tax policy.
 - b. enforces the nation's antitrust laws.
 - c. sets the nation's monetary policy.
 - d. analyzes data on workers.

ANSWER: c

DIFFICULTY: Easy

LEARNING OBJECTIVES: ECON.MANK.129 - Explain what function the Federal Reserve System serves.

TOPICS: Economic thinking

U.S. economy

KEYWORDS: BLOOM'S: Knowledge CUSTOM ID: 063.02.2 - MC - MANK08

- 64. Economists hold many positions advising the president and Congress including
 - a. being a member of the Council of Economic Advisers.
 - b. helping to enforce antitrust laws at the Department of Justice.

c. conducting research at the Congressional Budget Office.

d. All of these are possible positions that economists hold.

ANSWER: d
DIFFICULTY: Easy

LEARNING OBJECTIVES: ECON.MANK.024 - Classify the different functions an economist may serve.

TOPICS: Economic thinking

U.S. economy

KEYWORDS: BLOOM'S: Application CUSTOM ID: 064.02.2 - MC - MANK08

- 65. John Maynard Keynes believed the ideas of economists to be
 - a. generally incorrect.
 - b. powerful.
 - c. academic and without practical application.
 - d. rantings of madmen.

ANSWER: b
DIFFICULTY: Easy

LEARNING OBJECTIVES: ECON.MANK.024 - Classify the different functions an economist may serve.

TOPICS: Economic thinking

KEYWORDS: BLOOM'S: Knowledge

CUSTOM ID: 065.02.2 - MC - MANK08

- 66. One difference between a hypothetical benevolent king implementing the best policy and the president implementing the best policy in the real world is the president has to be concerned about
 - a. any misunderstandings in communicating the policy to the public.
 - b. whether the policy will affect his standing among different groups in the electorate.
 - c. what amendments will be suggested by members of Congress.
 - d. All of the above are correct.

ANSWER: d
DIFFICULTY: Easy

LEARNING OBJECTIVES: ECON.MANK.024 - Classify the different functions an economist may serve.

TOPICS: Economic thinking

Economic systems

KEYWORDS: BLOOM'S: Comprehension CUSTOM ID: 066.02.2 - MC - MANK08

- 67. Policymaking in a representative democracy
 - a. is straightforward and does not involve any disagreement.
 - b. benefits from the input of economists, even if their advice is not always followed.
 - c. is conducted without the input of economists.
 - d. is always based exclusively on the results of economic analysis.

ANSWER: b
DIFFICULTY: Easy

LEARNING OBJECTIVES: ECON.MANK.024 - Classify the different functions an economist may serve.

TOPICS: Economic thinking Economic systems

KEYWORDS: BLOOM'S: Application CUSTOM ID: 067.02.2 - MC - MANK08

- 68. Suppose an economist advises a city's mayor to begin charging drivers a fee to drive on a busy highway during congested times. The mayor does not implement the policy because it would not be popular with voters. Which of the following statements best describes the scenario?
 - a. This is a common occurrence. The policymaker knows the best policy but chooses not to institute it for other reasons.
 - b. This is a common occurrence. The policymaker usually disregards an economist's advice because they do not believe it is the most efficient policy.
 - c. This is an unlikely occurrence. Most of the time, policymakers follow the advice of economists and institute the most efficient policies.
 - d. This would never happen. Policymakers always follow the advice of economists.

ANSWER: a

DIFFICULTY: Moderate

LEARNING OBJECTIVES: ECON.MANK.024 - Classify the different functions an economist may serve.

TOPICS: Economic thinking

Economic systems

KEYWORDS: BLOOM'S: Comprehension CUSTOM ID: 068.02.2 - MC - MANK08

- 69. Which of the following is an example of a normative, as opposed to positive, statement?
 - a. The growth rate of the economy last year was higher than any other year in the last decade.
 - b. The federal government reduced spending in the last quarter of the fiscal year.
 - c. The Federal Reserve Bank adjusted interest rates in response to the lower-than-expected growth rate of the economy.
 - d. The federal government should decrease unemployment benefits to stimulate the economy out of the recession.

ANSWER: d

DIFFICULTY: Moderate

LEARNING OBJECTIVES: ECON.MANK.021 - Classify an economic statement as either positive or

normative.

TOPICS: Economic thinking

KEYWORDS: BLOOM'S: Application

CUSTOM ID: 069.02.2 - MC - MANK08

- 70. Which of the following is an example of a positive, as opposed to normative, statement?
 - a. The federal government should decrease coverage of unemployment benefits to stimulate the economy out of the recession.
 - b. Congress should agree on lower government spending for the next fiscal year.
 - c. The Federal Reserve Bank should increase interest rates in response to the higher-than-expected inflation in the economy.
 - d. The unemployment rate last year was lower than any other year in the last century.

ANSWER: d

DIFFICULTY: Moderate

LEARNING OBJECTIVES: ECON.MANK.021 - Classify an economic statement as either positive or

normative.

TOPICS: Economic thinking

KEYWORDS: BLOOM'S: Application
CUSTOM ID: 070.02.2 - MC - MANK08

- 1. "If all economists were laid end to end, they would not reach a conclusion." Who made this whimsical observation?
 - a. Harry Truman
 - b. George Bernard Shaw
 - c. John Maynard Keynes
 - d. Ronald Reagan

ANSWER: b
DIFFICULTY: Easy

LEARNING OBJECTIVES: ECON.MANK.024 - Classify the different functions an economist may serve.

TOPICS: Economic thinking

KEYWORDS: BLOOM'S: Knowledge

CUSTOM ID: 001.02.3 - MC - MANK08

- 2. President Ronald Reagan once joked that a Trivial Pursuit game designed for economists would
 - a. have no questions but hundreds of answers.
 - b. have 100 questions and 3,000 answers.
 - c. have 1,000 questions but no answers.
 - d. never produce a winner.

ANSWER: b
DIFFICULTY: Easy

LEARNING OBJECTIVES: ECON.MANK.024 - Classify the different functions an economist may serve.

TOPICS: Economic thinking
KEYWORDS: BLOOM'S: Knowledge
CUSTOM ID: 002.02.3 - MC - MANK08

- 3. Economists sometimes give conflicting advice because
 - a. graduate students in economics are encouraged to argue with each other.
 - b. economists have different values and scientific judgment.
 - c. economists acting as scientists do not like to agree with economists acting as policy advisers.
 - d. economics is more of a belief system than a science.

ANSWER: b

DIFFICULTY: Moderate

LEARNING OBJECTIVES: ECON.MANK.222 - Given a scenario, identify the source of disagreement between

two economists.

TOPICS: Economic thinking

U.S. economy

KEYWORDS: BLOOM'S: Comprehension CUSTOM ID: 003.02.3 - MC - MANK08

- 4. The two basic reasons why economists often appear to give conflicting advice to policymakers are differences in
 - a. opinions and education.
 - b. opinions and values.
 - c. scientific judgments and education.
 - d. scientific judgments and values.

ANSWER: d

DIFFICULTY: Moderate

LEARNING OBJECTIVES: ECON.MANK.222 - Given a scenario, identify the source of disagreement between

two economists.

TOPICS: Economic thinking

KEYWORDS: BLOOM'S: Comprehension CUSTOM ID: 004.02.3 - MC - MANK08

- 5. Sometimes economists disagree because their scientific judgments differ. Which of the following instances best reflects this source of disagreement?
 - a. One economist believes everyone should pay the same percentage of their income in taxes; another economist believes that wealthier citizens should pay a higher percentage of their income in taxes.
 - b. One economist believes that manufacturing firms should face greater regulation to preserve the environment; another economist believes the government should not intervene in free markets.
 - c. One economist believes that equality should be valued over efficiency in policy decisions; another economist believes that efficiency should be valued over equality in policy decisions.
 - d. One economist believes the government should tax a household's income; another economist believes the government should tax a household's consumption.

ANSWER: d

DIFFICULTY: Moderate

LEARNING OBJECTIVES: ECON.MANK.222 - Given a scenario, identify the source of disagreement between

two economists.

TOPICS: Economic thinking

KEYWORDS: BLOOM'S: Comprehension CUSTOM ID: 005.02.3 - MC - MANK08

- 6. Differences in scientific judgment between economists are similar to all of the following except
 - a. astronomers debating whether the sun or earth was at the center of the solar system.
 - b. meteorologists debating the existence of global warming.
 - c. two politicians arguing about the fairness of the tax code.
 - d. explorers debating whether or not the earth was flat before the time of Christopher Columbus.

ANSWER: c
DIFFICULTY: Easy

LEARNING OBJECTIVES: ECON.MANK.024 - Classify the different functions an economist may serve.

TOPICS: Economic thinking

KEYWORDS: BLOOM'S: Knowledge

CUSTOM ID: 006.02.3 - MC - MANK08

- 7. Sometimes economists disagree because their values differ. Which of the following instances best reflects this source of disagreement?
 - a. One economist believes the North American Free Trade Agreement (NAFTA) has led to a loss of American jobs; another economist disputes this claim.
 - b. One economist believes that when income taxes are cut, people will increase their spending; another economist believes that when income taxes are cut, people will increase their saving.
 - c. One economist advises against increases in sales taxes because she thinks such increases are unfair to low-income people; another economist disputes the idea that increases in sales taxes are unfair to low-income people.
 - d. One economist believes that, prior to the Civil War, slavery contributed to economic growth in the South; another economist believes that slavery held back the South's economic growth.

ANSWER: c

DIFFICULTY: Moderate
Copyright Cengage Learning. Powered by Cognero.

LEARNING OBJECTIVES: ECON.MANK.222 - Given a scenario, identify the source of disagreement between

two economists.

TOPICS: Economic thinking

KEYWORDS: BLOOM'S: Comprehension CUSTOM ID: 007.02.3 - MC - MANK08

- 8. Joe and Fred are economists. Joe thinks that the wealthiest 10% of the US population should be taxed a rate higher than the rest of society because they can better afford it. Fred thinks that everyone should be taxed at the same rate because that is the fairest scenario and the wealthy should not be penalized for their success. In this example, Joe and Fred
 - a. disagree about the validity of a positive theory.
 - b. have different normative views about tax policy.
 - c. must both be incorrect because tax policy is never that simple.
 - d. None of the above is correct.

ANSWER: b

DIFFICULTY: Moderate

LEARNING OBJECTIVES: ECON.MANK.222 - Given a scenario, identify the source of disagreement between

two economists.

TOPICS: Economic thinking

KEYWORDS: BLOOM'S: Application

CUSTOM ID: 008.02.3 - MC - MANK08

- 9. Which of the following is one of the basic reasons why economists often appear to give conflicting advice to policymakers?
 - a. similar opinions about the validity of economic theories
 - b. significant differences in education
 - c. differences in personal values
 - d. a reliance on normative statement for research theories

ANSWER: c
DIFFICULTY: Easy

LEARNING OBJECTIVES: ECON.MANK.222 - Given a scenario, identify the source of disagreement between

two economists.

TOPICS: Economic thinking

KEYWORDS: BLOOM'S: Knowledge

CUSTOM ID: 009.02.3 - MC - MANK08

- 10. Yi and Avik are both economists. Yi thinks that taxing consumption, rather than income, would result in higher household saving because income that is saved would not be taxed. Avik does not think that household saving would respond much to a change in the tax laws. In this example, Yi and Avik
 - a. hold different normative views about the tax system.
 - b. disagree about the validity of a positive theory.
 - c. have a fundamental misunderstanding of the tax system.
 - d. More than one of the above is correct.

ANSWER: d

DIFFICULTY: Challenging

LEARNING OBJECTIVES: ECON.MANK.222 - Given a scenario, identify the source of disagreement between

two economists.

TOPICS: Economic thinking

KEYWORDS: BLOOM'S: Application
CUSTOM ID: 010.02.3 - MC - MANK08

- 11. Which of the following statements is correct about the extent of disagreement among economists?
 - a. There is a great deal of agreement among economists on virtually every economic issue.
 - b. There is a great deal of agreement among economists on many important economic issues.
 - c. All disagreements among economists are attributable to differences in their values.
 - d. All disagreements among economists are attributable to the fact that different economists have different degrees of faith in the validity of alternative economic theories.

ANSWER: b

DIFFICULTY: Moderate

LEARNING OBJECTIVES: ECON.MANK.222 - Given a scenario, identify the source of disagreement between

two economists.

TOPICS: Economic thinking

KEYWORDS: BLOOM'S: Comprehension CUSTOM ID: 011.02.3 - MC - MANK08

- 12. A survey which sought the opinion of professional economists on fourteen propositions about economic policy found that
 - a. the respondents were almost equally divided on the propositions.
 - b. the respondents favored the propositions by a slight margin.
 - c. the respondents disagreed with the propositions by a slight margin.
 - d. there was overwhelming endorsement of the propositions among the respondents.

ANSWER: d

DIFFICULTY: Easy

LEARNING OBJECTIVES: ECON.MANK.024 - Classify the different functions an economist may serve.

TOPICS: Economic thinking

KEYWORDS: BLOOM'S: Knowledge

CUSTOM ID: 012.02.3 - MC - MANK08

- 13. A survey of professional economists revealed that more than three-fourths of them agreed with a number of statements, including which of the following?
 - a. Tariffs and import quotas usually reduce general economic welfare.
 - b. A large federal budget deficit has an adverse effect on the economy.
 - c. Minimum wage increases unemployment among young and unskilled workers.
 - d. All of the above are correct.

ANSWER: d
DIFFICULTY: Easy

LEARNING OBJECTIVES: ECON.MANK.024 - Classify the different functions an economist may serve.

TOPICS: Economic thinking

KEYWORDS: BLOOM'S: Knowledge

CUSTOM ID: 013.02.3 - MC - MANK08

- 14. A survey of professional economists revealed that more than three-fourths of them agreed with fourteen economic propositions. Which of the following is *not* one of those propositions?
 - a. The United States should not restrict employers from outsourcing work to foreign countries.
 - b. The United States should withdraw from the North American Free Trade Agreement (NAFTA).

c. The United States should eliminate agricultural subsidies.

d. Local and state governments should eliminate subsidies to professional sports franchises.

ANSWER: b
DIFFICULTY: Easy

LEARNING OBJECTIVES: ECON.MANK.024 - Classify the different functions an economist may serve.

TOPICS: Economic thinking

U.S. economy

KEYWORDS: BLOOM'S: Knowledge CUSTOM ID: 014.02.3 - MC - MANK08

- 15. A survey of professional economists revealed that more than three-fourths of them agreed with fourteen economic propositions. Which of the following is *not* one of those propositions?
 - a. A ceiling on rents reduces the quantity and quality of housing available.
 - b. Fiscal policy has a significant stimulative impact on a less than fully employed economy.
 - c. The gap between Social Security funds and expenditures will become unsustainably large within the next fifty years if current policies remain unchanged.
 - d. The United States should implement universal health care for its citizens.

ANSWER: d
DIFFICULTY: Easy

LEARNING OBJECTIVES: ECON.MANK.024 - Classify the different functions an economist may serve.

TOPICS: Economic thinking

KEYWORDS: BLOOM'S: Knowledge

CUSTOM ID: 015.02.3 - MC - MANK08

- 16. Almost all economists agree that rent control
 - a. has no effect on the rental income of landlords.
 - b. allows the market for housing to work more efficiently.
 - c. adversely affects the availability and quality of housing.
 - d. is a very inexpensive way to help the most needy members of society.

ANSWER: c
DIFFICULTY: Easy

LEARNING OBJECTIVES: ECON.MANK.024 - Classify the different functions an economist may serve.

TOPICS: Economic thinking
KEYWORDS: BLOOM'S: Knowledge
CUSTOM ID: 016.02.3 - MC - MANK08

- 17. Policies such as rent control and trade barriers persist in spite of the fact that economists are virtually united in their opposition to such policies, probably because
 - a. economists have not yet convinced the general public that the policies are undesirable.
 - b. economists engage in positive analysis, not normative analysis.
 - c. economists have values that are different from the values of most non-economists.
 - d. economists' theories are not easily confirmed or refuted in laboratory analysis.

ANSWER: a

DIFFICULTY: Moderate

LEARNING OBJECTIVES: ECON.MANK.024 - Classify the different functions an economist may serve.

TOPICS: Economic thinking

KEYWORDS: BLOOM'S: Comprehension CUSTOM ID: 017.02.3 - MC - MANK08

- 18. Policies such as rent control and trade barriers persist
 - a. because economists are about evenly divided as to the merits of those policies.
 - b. because almost all economists agree that those policies have no discernible economic effects.
 - c. because almost all economists agree that those policies are desirable.
 - d. despite the fact that almost all economists agree that those policies are undesirable.

ANSWER: d

DIFFICULTY: Moderate

LEARNING OBJECTIVES: ECON.MANK.024 - Classify the different functions an economist may serve.

TOPICS: Economic thinking

KEYWORDS: BLOOM'S: Comprehension CUSTOM ID: 018.02.3 - MC - MANK08

- 19. Almost all economists agree that tariffs and import quotas
 - a. reduces general economic welfare.
 - b. increases general economic welfare.
 - c. have no effect on general economic welfare.
 - d. stimulate a less than fully employed economy.

ANSWER: a

DIFFICULTY: Easy

LEARNING OBJECTIVES: ECON.MANK.024 - Classify the different functions an economist may serve.

TOPICS: Economic thinking

KEYWORDS: BLOOM'S: Knowledge

CUSTOM ID: 019.02.3 - MC - MANK08

- 20. Almost all economists agree that local and state governments should
 - a. eliminate subsidies to professional sports franchises.
 - b. increase subsidies to professional sports franchises.
 - c. copy economic policy from Washington, D.C.
 - d. prevent companies from outsourcing work.

ANSWER: a

DIFFICULTY: Easy

LEARNING OBJECTIVES: ECON.MANK.024 - Classify the different functions an economist may serve.

TOPICS: Economic thinking

KEYWORDS: BLOOM'S: Knowledge

CUSTOM ID: 020.02.3 - MC - MANK08

- 1. John Maynard Keynes referred to economics as an easy subject,
 - a. at which very few excel.
 - b. but not as easy as philosophy or the pure sciences.
 - c. which very few can enjoy.
 - d. which deals primarily with common sense.

ANSWER: a

DIFFICULTY: Easy

LEARNING OBJECTIVES: ECON.MANK.024 - Classify the different functions an economist may serve.

TOPICS: Economic thinking

CUSTOM ID: 001.02.4 - MC - MANK08

- 2. How did the influential economist John Maynard Keynes explain his remark that though economics is an easy subject compared with the higher branches of philosophy or pure science, it is a subject at which few excel?
 - a. Most people who study economics are not very bright.
 - b. Good economists must possess a rare combination of gifts.
 - c. Economics is quite boring; hence, people tend to lose interest in it before mastering it.
 - d. Good thinkers become frustrated with economics because it does not make use of the scientific method.

ANSWER: b

DIFFICULTY: Moderate

LEARNING OBJECTIVES: ECON.MANK.024 - Classify the different functions an economist may serve.

TOPICS: Economic thinking

CUSTOM ID: 002.02.4 - MC - MANK08

- 3. According to economist John Maynard Keynes, a great economist must also be a(n)
 - a. mathematician.
 - b. historian.
 - c. philosopher.
 - d. All of the above are correct.

ANSWER: d
DIFFICULTY: Easy

LEARNING OBJECTIVES: ECON.MANK.024 - Classify the different functions an economist may serve.

TOPICS: Economic thinking

CUSTOM ID: 003.02.4 - MC - MANK08

- 4. John Maynard Keynes described economics as an easy subject at which very few excel. Which of the following is *not* one of the reasons Keynes gave for why so few people excel at the study of economics?
 - a. An economist must also be a mathematician, historian, statesman, and philosopher in some degree.
 - b. An economist must understand symbols and speak in words.
 - c. An economist must be purposeful and disinterested in a simultaneous mood.
 - d. An economist must understand environmental science, regulation, and political science.

ANSWER:

DIFFICULTY: Moderate

LEARNING OBJECTIVES: ECON.MANK.024 - Classify the different functions an economist may serve.

TOPICS: Economic thinking

CUSTOM ID: 004.02.4 - MC - MANK08

- 5. Which of the following is *not* something that John Maynard Keynes used to describe an economist?
 - a. He must be a mathematician, historian, statesman, and philosopher in some degree.
 - b. He must understand symbols and speak in words.
 - c. He must only contemplate in abstract and general terms.
 - d. He must study the present in light of the past for purposes of the future.

ANSWER: c
DIFFICULTY: Easy

LEARNING OBJECTIVES: ECON.MANK.024 - Classify the different functions an economist may serve.

TOPICS: Economic thinking

CUSTOM ID: 005.02.4 - MC - MANK08

- 6. Irregular fluctuations in economic activity are known as the
 - a. business cycle.
 - b. broken window fallacy.
 - c. tradeoff between inflation and unemployment.
 - d. ten principles of economics.

ANSWER: a
DIFFICULTY: Easy

LEARNING OBJECTIVES: ECON.MANK.007 - Analyze the factors that affect a country's growth.

TOPICS: Business cycles

CUSTOM ID: 006.02.4 - MC - MANK08

- 7. The "broken window fallacy"
 - a. explains why inflation is so high.
 - b. is a justification for the government to print more money.
 - c. is illustrated when a government program is justified not on its merits but on the number of jobs it will create.
 - d. has nothing to do with public policy.

ANSWER: c
DIFFICULTY: Easy

LEARNING OBJECTIVES: ECON.MANK.007 - Analyze the factors that affect a country's growth.

TOPICS: Economic thinking

CUSTOM ID: 007.02.4 - MC - MANK08

- 8. When a government program is justified not on its merits but on the number of jobs it will create,
 - a. the program is an efficient use of taxpayer dollars.
 - b. it should be approved only if the unemployment rate is low.
 - c. taxes should be raised to fund the program.
 - d. it is known as the "broken window fallacy."

ANSWER: d
DIFFICULTY: Easy

LEARNING OBJECTIVES: ECON.MANK.007 - Analyze the factors that affect a country's growth.

TOPICS: Economic thinking

CUSTOM ID: 008.02.4 - MC - MANK08

9. Congressman Dearmark justified spending \$3 million on a new entertainment complex in his district because it will create 450 new jobs for his residents. As a student of economics, you know that

a. this is a case of the "broken window fallacy."

b. this is a great use of taxpayer dollars.

- c. this policy diverts money from spending somewhere else in the economy.
- d. Both a and c are correct.

ANSWER:

DIFFICULTY: Moderate

LEARNING OBJECTIVES: ECON.MANK.007 - Analyze the factors that affect a country's growth.

TOPICS: Economic thinking

CUSTOM ID: 009.02.4 - MC - MANK08

- 1. Which of the following is *not* correct?
 - a. When developing economic theories, graphs offer a way to visually express ideas that might be less clear if described with equations or words.
 - b. Graphs are one way of expressing the relationships among variables.
 - c. When studying the relationship between two economic variables, graphs allow economists to draw indisputable conclusions about causes and effects.
 - d. When analyzing economic data, graphs provide a powerful way of finding and interpreting patterns.

ANSWER: c

DIFFICULTY: Moderate

LEARNING OBJECTIVES: ECON.MANK.012 - Apply basic, economic principles of individual decision making

that determine how an economy generally works.

TOPICS: Economic thinking

KEYWORDS: BLOOM'S: Comprehension CUSTOM ID: 001.02.5 - MC - MANK08

- 2. Which of the following is *not* an example of a graph of a single variable?
 - a. a pie chart
 - b. a bar graph
 - c. a time-series graph
 - d. a scatterplot

ANSWER: d

DIFFICULTY: Moderate

LEARNING OBJECTIVES: ECON.MANK.012 - Apply basic, economic principles of individual decision making

that determine how an economy generally works.

TOPICS: Economic thinking

KEYWORDS: BLOOM'S: Comprehension CUSTOM ID: 002.02.5 - MC - MANK08

- 3. Graphs such as bar graphs and pie charts are limited in that they
 - a. can only show variables that are positively related.
 - b. can only show variables that have a negative correlation.
 - c. provide information on only one variable.
 - d. provide information on no more than two variables.

ANSWER:

DIFFICULTY: Moderate

LEARNING OBJECTIVES: ECON.MANK.012 - Apply basic, economic principles of individual decision making

that determine how an economy generally works.

TOPICS: Economic thinking

KEYWORDS: BLOOM'S: Comprehension CUSTOM ID: 003.02.5 - MC - MANK08

- 4. Eva wants to create a graph containing the prices of concert tickets and the corresponding quantities of concert tickets demanded by customers. She should use a(n)
 - a. pie chart.
 - b. bar graph.
 - c. time-series graph
 - d. coordinate system.

ANSWER: d

DIFFICULTY: Moderate

LEARNING OBJECTIVES: ECON.MANK.012 - Apply basic, economic principles of individual decision making

that determine how an economy generally works.

TOPICS: Economic thinking

KEYWORDS: BLOOM'S: Comprehension CUSTOM ID: 004.02.5 - MC - MANK08

5. The use of the coordinate system allows

a. for the display of the flows of dollars, goods and services, and factors of production in an economic system.

b. for the display of how labor and other resources are organized in the production process.

c. for the display of two variables on a single graph.

d. for the creation of pie charts and bar graphs.

ANSWER: c

DIFFICULTY: Moderate

LEARNING OBJECTIVES: ECON.MANK.012 - Apply basic, economic principles of individual decision making

that determine how an economy generally works.

TOPICS: Economic thinking

KEYWORDS: BLOOM'S: Comprehension CUSTOM ID: 005.02.5 - MC - MANK08

6. To display information on two variables, an economist must use

a. a bar graph.

b. a pie chart.

c. the coordinate system.

d. a time-series graph.

ANSWER: c

DIFFICULTY: Moderate

LEARNING OBJECTIVES: ECON.MANK.012 - Apply basic, economic principles of individual decision making

that determine how an economy generally works.

TOPICS: Economic thinking

KEYWORDS: BLOOM'S: Comprehension CUSTOM ID: 006.02.5 - MC - MANK08

7. Which of the following allows you to provide information about the relationship between two variables?

a. coordinate system.

b. pie chart

c. bar graph

d. time-series graph

ANSWER: a

DIFFICULTY: Moderate

LEARNING OBJECTIVES: ECON.MANK.012 - Apply basic, economic principles of individual decision making

that determine how an economy generally works.

TOPICS: Economic thinking

KEYWORDS: BLOOM'S: Comprehension CUSTOM ID: 007.02.5 - MC - MANK08

- 8. An ordered pair is
 - a. the process of checking calculations twice before placing them on a graph.
 - b. two numbers that can be represented by a single point on a graph.
 - c. two numbers that are represented by two points on a graph.
 - d. two points on a graph that are of equal distance from the origin.

ANSWER: b

DIFFICULTY: Moderate

LEARNING OBJECTIVES: ECON.MANK.012 - Apply basic, economic principles of individual decision making

that determine how an economy generally works.

TOPICS: Economic thinking

KEYWORDS: BLOOM'S: Comprehension CUSTOM ID: 008.02.5 - MC - MANK08

- 9. The x-coordinate is the
 - a. first number of an ordered pair and represents the point's horizontal location.
 - b. second number of an ordered pair and represents the point's horizontal location.
 - c. first number of an ordered pair and represents the point's vertical location.
 - d. second number of an ordered pair and represents the point's vertical location.

ANSWER: a

DIFFICULTY: Easy

LEARNING OBJECTIVES: ECON.MANK.012 - Apply basic, economic principles of individual decision making

that determine how an economy generally works.

TOPICS: Economic thinking

KEYWORDS: BLOOM'S: Knowledge

CUSTOM ID: 009.02.5 - MC - MANK08

- 10. The x-coordinate of an ordered pair specifies the
 - a. diagonal location of the point.
 - b. vertical location of the point.
 - c. horizontal location of the point.
 - d. quadrant location in which the point is located.

ANSWER: c

DIFFICULTY: Easy

LEARNING OBJECTIVES: ECON.MANK.012 - Apply basic, economic principles of individual decision making

that determine how an economy generally works.

TOPICS: Economic thinking

KEYWORDS: BLOOM'S: Knowledge

CUSTOM ID: 010.02.5 - MC - MANK08

- 11. The first number in any ordered pair is
 - a. the x-coordinate.
 - b. the y-coordinate.
 - c. the vertical location of the point.
 - d. the slope.

ANSWER: a
DIFFICULTY: Easy

LEARNING OBJECTIVES: ECON.MANK.012 - Apply basic, economic principles of individual decision making

that determine how an economy generally works.

TOPICS: Economic thinking
KEYWORDS: BLOOM'S: Knowledge
CUSTOM ID: 011.02.5 - MC - MANK08

- 12. The y-coordinate is the
 - a. first number of an ordered pair and represents the point's horizontal location.
 - b. second number of an ordered pair and represents the point's horizontal location.
 - c. first number of an ordered pair and represents the point's vertical location.
 - d. second number of an ordered pair and represents the point's vertical location.

ANSWER: d
DIFFICULTY: Easy

LEARNING OBJECTIVES: ECON.MANK.012 - Apply basic, economic principles of individual decision making

that determine how an economy generally works.

TOPICS: Economic thinking

KEYWORDS: BLOOM'S: Knowledge

CUSTOM ID: 012.02.5 - MC - MANK08

- 13. The y-coordinate of an ordered pair specifies the
 - a. diagonal location of the point.
 - b. vertical location of the point.
 - c. horizontal location of the point.
 - d. quadrant location in which the point is located.

ANSWER: b
DIFFICULTY: Easy

LEARNING OBJECTIVES: ECON.MANK.012 - Apply basic, economic principles of individual decision making

that determine how an economy generally works.

TOPICS: Economic thinking

KEYWORDS: BLOOM'S: Knowledge

CUSTOM ID: 013.02.5 - MC - MANK08

- 14. The second number in any ordered pair is
 - a. the x-coordinate.
 - b. the y-coordinate.
 - c. the horizontal location of the point.
 - d. the slope.

ANSWER: b
DIFFICULTY: Easy

LEARNING OBJECTIVES: ECON.MANK.012 - Apply basic, economic principles of individual decision making

that determine how an economy generally works.

TOPICS: Economic thinking

KEYWORDS: BLOOM'S: Knowledge

CUSTOM ID: 014.02.5 - MC - MANK08

- 15. In the ordered pair (20, 30), 20 is the
 - a. the x-coordinate.

- b. the horizontal location of the point.
- c. the y-coordinate.
- d. Both a and b are correct.

ANSWER:

DIFFICULTY: Moderate

LEARNING OBJECTIVES: ECON.MANK.012 - Apply basic, economic principles of individual decision making

that determine how an economy generally works.

TOPICS: Economic thinking

KEYWORDS: BLOOM'S: Application

CUSTOM ID: 015.02.5 - MC - MANK08

- 16. In the ordered pair (5, 3), 3 is the
 - a. horizontal location of the point.
 - b. the slope.
 - c. the x-coordinate.
 - d. the y-coordinate.

ANSWER: d

DIFFICULTY: Moderate

LEARNING OBJECTIVES: ECON.MANK.012 - Apply basic, economic principles of individual decision making

that determine how an economy generally works.

TOPICS: Economic thinking

KEYWORDS: BLOOM'S: Application

CUSTOM ID: 016.02.5 - MC - MANK08

- 17. The point where both x and y are zero is known as the
 - a. origin.
 - b. null.
 - c. zero coordinate.
 - d. center.

ANSWER: a
DIFFICULTY: Easy

LEARNING OBJECTIVES: ECON.MANK.012 - Apply basic, economic principles of individual decision making

that determine how an economy generally works.

TOPICS: Economic thinking

KEYWORDS: BLOOM'S: Knowledge

CUSTOM ID: 017.02.5 - MC - MANK08

- 18. The ordered pair that represents the origin on a graph is
 - a. (1, 1).
 - b. (0, 0).
 - c. (-1, -1).
 - d. (∞, ∞).

ANSWER: b

DIFFICULTY: Moderate

LEARNING OBJECTIVES: ECON.MANK.012 - Apply basic, economic principles of individual decision making

that determine how an economy generally works.

TOPICS: Economic thinking

KEYWORDS: BLOOM'S: Comprehension CUSTOM ID: 018.02.5 - MC - MANK08

- 19. When two variables have a positive correlation,
 - a. they tend to move in opposite directions.
 - b. they tend to move in the same direction.
 - c. one variable will move while the other remains constant.
 - d. the variables' values are never negative.

ANSWER: b
DIFFICULTY: Easy

LEARNING OBJECTIVES: ECON.MANK.012 - Apply basic, economic principles of individual decision making

that determine how an economy generally works.

TOPICS: Economic thinking

KEYWORDS: BLOOM'S: Knowledge

CUSTOM ID: 019.02.5 - MC - MANK08

- 20. When two variables have a positive correlation,
 - a. when the x-variable increases, the y-variable decreases.
 - b. when the x-variable decreases, the y-variable increases.
 - c. when the x-variable increases, the y-variable increases.
 - d. More than one of the above is correct.

ANSWER:

DIFFICULTY: Moderate

LEARNING OBJECTIVES: ECON.MANK.012 - Apply basic, economic principles of individual decision making

that determine how an economy generally works.

TOPICS: Economic thinking

KEYWORDS: BLOOM'S: Comprehension CUSTOM ID: 020.02.5 - MC - MANK08

- 21. When two variables have a negative correlation,
 - a. they tend to move in opposite directions.
 - b. they tend to move in the same direction.
 - c. one variable will move while the other remains constant.
 - d. the variables' values are never positive.

ANSWER: a

DIFFICULTY: Easy

LEARNING OBJECTIVES: ECON.MANK.012 - Apply basic, economic principles of individual decision making

that determine how an economy generally works.

TOPICS: Economic thinking

KEYWORDS: BLOOM'S: Knowledge

CUSTOM ID: 021.02.5 - MC - MANK08

- 22. When two variables have a negative correlation,
 - a. when the x-variable decreases, the y-variable decreases.
 - b. when the x-variable decreases, the y-variable increases.

c. when the x-variable increases, the y-variable increases.

d. More than one of the above is correct.

ANSWER: b

DIFFICULTY: Moderate

LEARNING OBJECTIVES: ECON.MANK.012 - Apply basic, economic principles of individual decision making

that determine how an economy generally works.

TOPICS: Economic thinking

KEYWORDS: BLOOM'S: Comprehension CUSTOM ID: 022.02.5 - MC - MANK08

- 23. When two variables have a negative correlation and the x-variable decreases,
 - a. the y-variable increases.
 - b. the y-variable decreases.
 - c. the y-variable stays the same.
 - d. the x-variable can never be positive.

ANSWER: a

DIFFICULTY: Moderate

LEARNING OBJECTIVES: ECON.MANK.012 - Apply basic, economic principles of individual decision making

that determine how an economy generally works.

TOPICS: Economic thinking

KEYWORDS: BLOOM'S: Comprehension CUSTOM ID: 023.02.5 - MC - MANK08

Figure 2-16



- 24. **Refer to Figure 2-16**. The graph shown is known as a
 - a. time-series graph.
 - b. bar graph.
 - c. scatterplot.
 - d. pie chart.

ANSWER: c

DIFFICULTY: Easy

LEARNING OBJECTIVES: ECON.MANK.012 - Apply basic, economic principles of individual decision making

that determine how an economy generally works.

TOPICS: Economic thinking

KEYWORDS: BLOOM'S: Knowledge CUSTOM ID: 024.02.5 - MC - MANK08

25. Refer to Figure 2-16. Cups of coffee per day and the hours that someone can go without sleep appear to have

a. a positive correlation.

b. a negative correlation.

c. a random correlation.

d. no correlation.

ANSWER: a

DIFFICULTY: Moderate

LEARNING OBJECTIVES: ECON.MANK.012 - Apply basic, economic principles of individual decision making

that determine how an economy generally works.

TOPICS: Economic thinking

KEYWORDS: BLOOM'S: Application

CUSTOM ID: 025.02.5 - MC - MANK08

26. **Refer to Figure 2-16**. Taking cause and effect into account, which of the following interpretations would be most reasonable regarding the relationship between coffee and hours without sleep?

- a. The less coffee a person drinks per day, the more time he can go without sleep.
- b. There is no relationship between how much coffee per day a person drinks and how long he can go without sleep.
- c. The more coffee a person drinks per day, the more time he can go without sleep.
- d. The more coffee a person drinks per day, the less time he can go without sleep.

ANSWER: c

DIFFICULTY: Moderate

LEARNING OBJECTIVES: ECON.MANK.012 - Apply basic, economic principles of individual decision making

that determine how an economy generally works.

TOPICS: Economic thinking

KEYWORDS: BLOOM'S: Application

CUSTOM ID: 026.02.5 - MC - MANK08

27. When two variables move in opposite directions, the curve relating them is

- a. upward sloping, and we say the variables are positively related.
- b. upward sloping, and we say the variables are negatively related.
- c. downward sloping, and we say the variables are positively related.
- d. downward sloping, and we say the variables are negatively related.

ANSWER: d

DIFFICULTY: Moderate

LEARNING OBJECTIVES: ECON.MANK.012 - Apply basic, economic principles of individual decision making

that determine how an economy generally works.

TOPICS: Economic thinking

KEYWORDS: BLOOM'S: Comprehension CUSTOM ID: 027.02.5 - MC - MANK08

28. When two variables move in the same direction, the curve relating them is

- a. upward sloping, and we say the variables are positively related.
- b. upward sloping, and we say the variables are negatively related.

c. downward sloping, and we say the variables are positively related.

d. downward sloping, and we say the variables are negatively related.

ANSWER: a

DIFFICULTY: Moderate

LEARNING OBJECTIVES: ECON.MANK.012 - Apply basic, economic principles of individual decision making

that determine how an economy generally works.

TOPICS: Economic thinking

KEYWORDS: BLOOM'S: Comprehension CUSTOM ID: 028.02.5 - MC - MANK08

- 29. When a relevant variable that is not named on either axis changes,
 - a. there will be a movement along the curve.
 - b. the curve will rotate clockwise.
 - c. the curve will be unaffected since only the variables on the axis affect the curve.
 - d. the curve will shift.

ANSWER: d

DIFFICULTY: Moderate

LEARNING OBJECTIVES: ECON.MANK.012 - Apply basic, economic principles of individual decision making

that determine how an economy generally works.

TOPICS: Economic thinking

KEYWORDS: BLOOM'S: Comprehension CUSTOM ID: 029.02.5 - MC - MANK08

- 30. Suppose price is measured along the vertical axis on a graph. When price changes, there will be a
 - a. rotation of the curve.
 - b. shift of the curve.
 - c. movement along the curve.
 - d. change in the slope of the curve.

ANSWER:

DIFFICULTY: Moderate

LEARNING OBJECTIVES: ECON.MANK.012 - Apply basic, economic principles of individual decision making

that determine how an economy generally works.

TOPICS: Demand

Supply and demand

KEYWORDS: BLOOM'S: Application CUSTOM ID: 030.02.5 - MC - MANK08

- 31. A demand curve shows the relationship
 - a. between income and quantity demanded.
 - b. between price and income.
 - c. between price and quantity demanded.
 - d. among income, price, and quantity demanded.

ANSWER: c

DIFFICULTY: Moderate

LEARNING OBJECTIVES: ECON.MANK.071 - Determine the effects of an event using the supply and

demand model.

TOPICS: Demand

Supply and demand

KEYWORDS: BLOOM'S: Comprehension CUSTOM ID: 031.02.5 - MC - MANK08

- 32. A demand curve shows the relationship between price and
 - a. income.
 - b. quantity demanded.
 - c. production.
 - d. income and quantity demanded.

ANSWER: b
DIFFICULTY: Easy

LEARNING OBJECTIVES: ECON.MANK.071 - Determine the effects of an event using the supply and

demand model.

TOPICS: Demand

Supply and demand

KEYWORDS: BLOOM'S: Knowledge CUSTOM ID: 032.02.5 - MC - MANK08

- 33. A demand curve displaying the relationship between the price of cars and the quantity demanded of cars should have a slope that is
 - a. less than 0.
 - b. between zero and 1.
 - c. between one and infinity.
 - d. undefined.

ANSWER: a

DIFFICULTY: Moderate

LEARNING OBJECTIVES: ECON.MANK.071 - Determine the effects of an event using the supply and

demand model.

TOPICS: Demand

Supply and demand

KEYWORDS: BLOOM'S: Application
CUSTOM ID: 033.02.5 - MC - MANK08

- 34. Which of the following is *not* held constant when looking at an individual's demand curve?
 - a. income
 - b. price
 - c. preferences
 - d. the availability of alternative goods

ANSWER: b

DIFFICULTY: Moderate

LEARNING OBJECTIVES: ECON.MANK.071 - Determine the effects of an event using the supply and

demand model.

TOPICS: Demand

Supply and demand

KEYWORDS: BLOOM'S: Application CUSTOM ID: 034.02.5 - MC - MANK08

35. If Martina's income increases and, as a result, she chooses to buy more lattés per month at each price, then her demand curve will

a. shift to the right.

b. shift to the left.

c. not shift; instead, Martina will move along her demand curve downward and to the right.

d. not shift; instead, Martina will move along her demand curve upward and to the left.

ANSWER: a

DIFFICULTY: Moderate

LEARNING OBJECTIVES: ECON.MANK.207 - Given a scenario, determine if that scenario will cause a

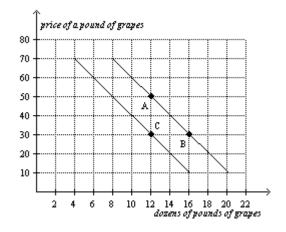
movement along or a shift of a good's demand curve.

TOPICS: Demand

Supply and demand

KEYWORDS: BLOOM'S: Application
CUSTOM ID: 035.02.5 - MC - MANK08

Figure 2-17



36. Refer to Figure 2-17. The curves shown are

- a. supply curves.
- b. demand curves.
- c. preference curves.
- d. income-consumption curves.

ANSWER: b
DIFFICULTY: Easy

LEARNING OBJECTIVES: ECON.MANK.071 - Determine the effects of an event using the supply and

demand model.

TOPICS: Demand

Supply and demand

KEYWORDS: BLOOM'S: Knowledge CUSTOM ID: 036.02.5 - MC - MANK08

37. **Refer to Figure 2-17**. The movement from point A to point B is a(n)

- a. shift of the demand curve.
- b. indication of a change in preferences for grapes.
- c. movement along the demand curve.

d. indication of an increase in income.

ANSWER:

DIFFICULTY: Moderate

LEARNING OBJECTIVES: ECON.MANK.207 - Given a scenario, determine if that scenario will cause a

movement along or a shift of a good's demand curve.

TOPICS: Demand

Supply and demand

KEYWORDS: BLOOM'S: Application
CUSTOM ID: 037.02.5 - MC - MANK08

- 38. **Refer to Figure 2-17**. The movement from point B to point C is a(n)
 - a. shift of the demand curve.
 - b. movement along the demand curve.
 - c. indication that the price of grapes has changed.
 - d. indication that the costs incurred by firms that produce grapes have changed.

ANSWER: a

DIFFICULTY: Moderate

LEARNING OBJECTIVES: ECON.MANK.207 - Given a scenario, determine if that scenario will cause a

movement along or a shift of a good's demand curve.

TOPICS: Demand

Supply and demand

KEYWORDS: BLOOM'S: Application
CUSTOM ID: 038.02.5 - MC - MANK08

- 39. Refer to Figure 2-17. The movement from point B to point C could have been caused by
 - a. inflation.
 - b. a change in income.
 - c. a change in the price of grapes.
 - d. a change in the cost of producing grapes.

ANSWER: b

DIFFICULTY: Moderate

LEARNING OBJECTIVES: ECON.MANK.306 - Indicate the effect of a change in a demand determinant on

the demand curve for a good.

TOPICS: Demand

Supply and demand

KEYWORDS: BLOOM'S: Application CUSTOM ID: 039.02.5 - MC - MANK08

- 40. Refer to Figure 2-17. The slope of the curve between points A and B is
 - a. -5
 - b. -1/5
 - c. 1/5
 - d. 5

ANSWER: a

DIFFICULTY: Moderate

LEARNING OBJECTIVES: ECON.MANK.071 - Determine the effects of an event using the supply and

demand model.

TOPICS: Demand

Supply and demand

KEYWORDS: BLOOM'S: Application CUSTOM ID: 040.02.5 - MC - MANK08

- 41. The slope of a line is equal to
 - a. the change in the value of x divided by the change in the value of y.
 - b. the change in the value of y divided by the change in the value of x.
 - c. the horizontal distance divided by the vertical distance.
 - d. the value of y divided by the value of x.

ANSWER: b
DIFFICULTY: Easy

LEARNING OBJECTIVES: ECON.MANK.012 - Apply basic, economic principles of individual decision making

that determine how an economy generally works.

TOPICS: Economic thinking

KEYWORDS: BLOOM'S: Knowledge

CUSTOM ID: 041.02.5 - MC - MANK08

- 42. The slope of a line is equal to
 - a. rise divided by run.
 - b. run divided by rise.
 - c. rise minus run.
 - d. rise plus run.

ANSWER: a

DIFFICULTY: Easy

LEARNING OBJECTIVES: ECON.MANK.012 - Apply basic, economic principles of individual decision making

that determine how an economy generally works.

TOPICS: Economic thinking

KEYWORDS: BLOOM'S: Knowledge

CUSTOM ID: 042.02.5 - MC - MANK08

- 43. Which of the following is *not* correct?
 - a. The slope of a line will be a small positive number for a fairly flat upward-sloping line.
 - b. The slope of a line will be a large positive number for a steep upward-sloping line.
 - c. The slope of a line will be a negative number for a downward-sloping line.
 - d. The slope of a line will be infinite for a horizontal line.

ANSWER:

DIFFICULTY: Moderate

LEARNING OBJECTIVES: ECON.MANK.012 - Apply basic, economic principles of individual decision making

that determine how an economy generally works.

TOPICS: Economic thinking

KEYWORDS: BLOOM'S: Comprehension CUSTOM ID: 043.02.5 - MC - MANK08

- 44. Which of the following is correct?
 - a. A horizontal line has an infinite slope, and a vertical line has a zero slope.
 - b. A horizontal line has a slope of 1, and a vertical line has a slope of -1.

c. A horizontal line has a zero slope, and a vertical line has an infinite slope.

d. A horizontal line has a slope of -1, and a vertical line has a slope of 1.

ANSWER: c

DIFFICULTY: Moderate

LEARNING OBJECTIVES: ECON.MANK.012 - Apply basic, economic principles of individual decision making

that determine how an economy generally works.

TOPICS: Economic thinking

KEYWORDS: BLOOM'S: Comprehension CUSTOM ID: 044.02.5 - MC - MANK08

- 45. The slope of a fairly flat upward-sloping line will be a
 - a. small positive number.
 - b. large positive number.
 - c. small negative number.
 - d. large negative number.

ANSWER: a

DIFFICULTY: Easy

LEARNING OBJECTIVES: ECON.MANK.012 - Apply basic, economic principles of individual decision making

that determine how an economy generally works.

TOPICS: Economic thinking

KEYWORDS: BLOOM'S: Knowledge

CUSTOM ID: 045.02.5 - MC - MANK08

- 46. The slope of a steep upward-sloping line will be a
 - a. small positive number.
 - b. large positive number.
 - c. small negative number.
 - d. large negative number.

ANSWER: b

DIFFICULTY: Easy

LEARNING OBJECTIVES: ECON.MANK.012 - Apply basic, economic principles of individual decision making

that determine how an economy generally works.

TOPICS: Economic thinking

KEYWORDS: BLOOM'S: Knowledge

CUSTOM ID: 046.02.5 - MC - MANK08

47. The slope of a line that passes through the points (20, 30) and (40, 14) is

a. -5/4.

b. -4/5.

c. 4/5.

d. 5/4.

ANSWER: b

DIFFICULTY: Moderate

LEARNING OBJECTIVES: ECON.MANK.012 - Apply basic, economic principles of individual decision making

that determine how an economy generally works.

TOPICS: Economic thinking

KEYWORDS: BLOOM'S: Application
CUSTOM ID: 047.02.5 - MC - MANK08

48. The slope of a line that passes through the points (5, 8) and (12, 12) is

a. -7/4.

b. -4/7.

c. 4/7.d. 7/4.

ANSWER:

DIFFICULTY: Moderate

LEARNING OBJECTIVES: ECON.MANK.012 - Apply basic, economic principles of individual decision making

that determine how an economy generally works.

TOPICS: Economic thinking

KEYWORDS: BLOOM'S: Application

CUSTOM ID: 048.02.5 - MC - MANK08

49. The slope of a line passing through the points (15, 3) and (10, 6) is

a. -3/5.

b. 3/5.

c. -5/3.

d. 5/3.

ANSWER: a

DIFFICULTY: Moderate

LEARNING OBJECTIVES: ECON.MANK.012 - Apply basic, economic principles of individual decision making

that determine how an economy generally works.

TOPICS: Economic thinking

KEYWORDS: BLOOM'S: Application

CUSTOM ID: 049.02.5 - MC - MANK08

50. A relatively steep demand curve indicates that

a. quantity demanded will adjust only slightly to a price change.

b. quantity demanded will adjust significantly to a price change.

c. quantity demanded will not adjust to a price change.

d. the change in quantity demanded will exactly equal a change in price.

ANSWER: a

DIFFICULTY: Moderate

LEARNING OBJECTIVES: ECON.MANK.071 - Determine the effects of an event using the supply and

demand model.

TOPICS: Demand

Supply and demand

KEYWORDS: BLOOM'S: Application
CUSTOM ID: 050.02.5 - MC - MANK08

51. A relatively flat demand curve indicates that

a. quantity demanded will adjust only slightly to a price change.

b. quantity demanded will adjust significantly to a price change.

c. quantity demanded will not adjust to a price change.

d. the change in quantity demanded will exactly equal a change in price.

ANSWER: b

DIFFICULTY: Moderate

LEARNING OBJECTIVES: ECON.MANK.071 - Determine the effects of an event using the supply and

demand model.

TOPICS: Demand

Supply and demand

KEYWORDS: BLOOM'S: Application
CUSTOM ID: 051.02.5 - MC - MANK08

- 52. When income increases the slope of an individual's demand curve, the demand curve
 - a. turns positive.
 - b. becomes undefined.
 - c. remains negative.
 - d. becomes infinite.

ANSWER: c

DIFFICULTY: Moderate

LEARNING OBJECTIVES: ECON.MANK.306 - Indicate the effect of a change in a demand determinant on

the demand curve for a good.

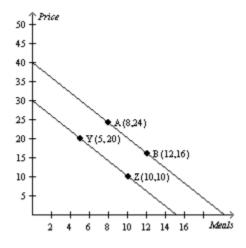
TOPICS: Demand

Supply and demand

KEYWORDS: BLOOM'S: Application
CUSTOM ID: 052.02.5 - MC - MANK08

Figure 2-18

Relationship between Price and Restaurant Meals



- 53. Refer to Figure 2-18. In the ordered pair (8, 24)
 - a. the x-coordinate is 8 and the y-coordinate is 24.
 - b. the x-coordinate is 24 and the y-coordinate is 8.
 - c. the numbers tell the location of the origin.
 - d. the 8 represents the price and the 24 represents the number of restaurant meals.

ANSWER: a

DIFFICULTY: Easy

LEARNING OBJECTIVES: ECON.MANK.071 - Determine the effects of an event using the supply and

demand model.

TOPICS: Demand

Supply and demand

KEYWORDS: BLOOM'S: Application
CUSTOM ID: 053.02.5 - MC - MANK08

54. Refer to Figure 2-18. The slope of the line containing points Y and Z is

a. -0.5.

b. -1.

c. -2.

d. -4.

ANSWER: c

DIFFICULTY: Moderate

LEARNING OBJECTIVES: ECON.MANK.071 - Determine the effects of an event using the supply and

demand model.

TOPICS: Demand

Supply and demand

KEYWORDS: BLOOM'S: Application
CUSTOM ID: 054.02.5 - MC - MANK08

55. Refer to Figure 2-18. The slope of the line containing points A and B is

a. -1/2.

b. -2.

c. 1/2.

d. 2.

ANSWER: b

DIFFICULTY: Moderate

LEARNING OBJECTIVES: ECON.MANK.071 - Determine the effects of an event using the supply and

demand model.

TOPICS: Demand

Supply and demand

KEYWORDS: BLOOM'S: Application CUSTOM ID: 055.02.5 - MC - MANK08

56. Refer to Figure 2-18. A movement from point A to point Z is called

a. a shift in demand.

b. a movement along the demand curve.

c. a shift in supply.

d. a movement along the supply curve.

ANSWER: a

DIFFICULTY: Easy

LEARNING OBJECTIVES: ECON.MANK.207 - Given a scenario, determine if that scenario will cause a

movement along or a shift of a good's demand curve.

TOPICS: Demand

Supply and demand

KEYWORDS: BLOOM'S: Application

CUSTOM ID: 056.02.5 - MC - MANK08

57. Refer to Figure 2-18. A movement from point A to point B is called

a. a shift in demand.

b. a movement along the demand curve.

c. a shift in supply.

d. a movement along the supply curve.

ANSWER: b
DIFFICULTY: Easy

LEARNING OBJECTIVES: ECON.MANK.207 - Given a scenario, determine if that scenario will cause a

movement along or a shift of a good's demand curve.

TOPICS: Demand

Supply and demand

KEYWORDS: BLOOM'S: Application
CUSTOM ID: 057.02.5 - MC - MANK08

58. **Refer to Figure 2-18.** Which of the following could result in a movement from point A to point B?

a. a change in income

b. a change in the cost of producing a restaurant meal

c. a change in the price of restaurant meals

d. a change in the price of movies

ANSWER: c

DIFFICULTY: Moderate

LEARNING OBJECTIVES: ECON.MANK.306 - Indicate the effect of a change in a demand determinant on

the demand curve for a good.

TOPICS: Demand

Supply and demand

KEYWORDS: BLOOM'S: Application CUSTOM ID: 058.02.5 - MC - MANK08

59. **Refer to Figure 2-18.** Which of the following could result in a movement from point B to point Z?

a. a change in the price of a restaurant meal

b. a change in the number of restaurant meals demanded

c. a change in income

d. Both a and b are correct.

ANSWER:

DIFFICULTY: Moderate

LEARNING OBJECTIVES: ECON.MANK.306 - Indicate the effect of a change in a demand determinant on

the demand curve for a good.

TOPICS: Demand

Supply and demand

KEYWORDS: BLOOM'S: Application CUSTOM ID: 059.02.5 - MC - MANK08

60. Suppose that someone makes the argument that because empty alcohol containers are found at many accidents, the containers cause accidents. This would be an example of

a. sound logic.

b. reverse causality.

c. omitted variables.

d. bias.

ANSWER: c

DIFFICULTY: Moderate

LEARNING OBJECTIVES: ECON.MANK.012 - Apply basic, economic principles of individual decision making

that determine how an economy generally works.

TOPICS: Economic thinking

KEYWORDS: BLOOM'S: Application

CUSTOM ID: 060.02.5 - MC - MANK08

- 61. Alfonso has noticed that increases in unemployment insurance claims are associated with recessions, and therefore he advocates limits on unemployment insurance so as to prevent recessions. Mary has noticed that most drug addicts once attended schools, and therefore she advocates getting rid of schools so as to prevent drug addiction.
 - a. The reasoning of both Alfonso and Mary suffers from the omitted variable problem.
 - b. The reasoning of both Alfonso and Mary suffers from the reverse causality problem.
 - c. Alfonso's reasoning suffers from the reverse causality problem, and Mary's reasoning suffers from the omitted variable problem.
 - d. Mary's reasoning suffers from the reverse causality problem, and Alfonso's reasoning suffers from the omitted variable problem.

ANSWER: a

DIFFICULTY: Moderate

LEARNING OBJECTIVES: ECON.MANK.012 - Apply basic, economic principles of individual decision making

that determine how an economy generally works.

TOPICS: Economic thinking

KEYWORDS: BLOOM'S: Application

CUSTOM ID: 061.02.5 - MC - MANK08

- 62. In the early 19th century, the Russian government sent doctors to southern Russian villages to provide assistance during a cholera epidemic. The villagers noticed that wherever doctors appeared, people died. Therefore, many doctors were chased away from villages, and some were even killed. This reaction to the correlation between doctors and deaths is most likely a problem of
 - a. omitted variables.
 - b. reverse causality.
 - c. government propaganda.
 - d. medical incompetence.

ANSWER: b

DIFFICULTY: Moderate

LEARNING OBJECTIVES: ECON.MANK.012 - Apply basic, economic principles of individual decision making

that determine how an economy generally works.

TOPICS: Economic thinking

KEYWORDS: BLOOM'S: Application

CUSTOM ID: 062.02.5 - MC - MANK08

- 63. The argument that purchases of minivans cause large families is an example of
 - a. omitted variables.
 - b. normative statements.

c. reverse causality.

d. bias.

ANSWER: c

DIFFICULTY: Moderate

LEARNING OBJECTIVES: ECON.MANK.012 - Apply basic, economic principles of individual decision making

that determine how an economy generally works.

TOPICS: Economic thinking

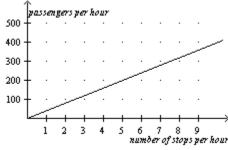
KEYWORDS: BLOOM'S: Application

CUSTOM ID: 063.02.5 - MC - MANK08

Figure 2-19

In the following graph the x-axis shows the number of times a commuter rail train stops at a station per hour and the y-axis shows the number of commuter rail passengers per hour.

Commuter Rail Passengers by Frequency of Service



- 64. Refer to Figure 2-19. Which of the following conclusions should *not* be drawn from observing this graph?
 - a. There is a positive correlation between the frequency of service and the number of passengers.
 - b. When there are 5 stops per hour, there are approximately 200 passengers.
 - c. More stops per hour is associated with more passengers per hour.
 - d. No other factors besides the frequency of service affect the number of passengers.

ANSWER: d
DIFFICULTY: Easy

LEARNING OBJECTIVES: ECON.MANK.012 - Apply basic, economic principles of individual decision making

that determine how an economy generally works.

TOPICS: Economic thinking

KEYWORDS: BLOOM'S: Comprehension CUSTOM ID: 064.02.5 - MC - MANK08

- 65. **Refer to Figure 2-19.** A policymaker observes this graph and concludes that increasing the frequency of commuter rail service is a certain way to get more commuters to choose the commuter rail instead of driving their own cars. You warn the policymaker about making a reverse causality mistake with which of the following statements?
 - a. Higher gas prices are causing more people to choose the commuter rail over driving.
 - b. The service frequency was increased in response to an increase in the number of passengers per hour.
 - c. There is a positive relationship between frequency of stops and number of passengers.
 - d. None of the above is correct.

ANSWER: b

DIFFICULTY: Moderate

LEARNING OBJECTIVES: ECON.MANK.012 - Apply basic, economic principles of individual decision making

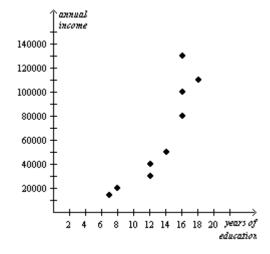
that determine how an economy generally works.

TOPICS: Economic thinking

KEYWORDS: BLOOM'S: Comprehension CUSTOM ID: 065.02.5 - MC - MANK08

Figure 2-20

Relationship Between Years of Education and Annual Income



66. **Refer to Figure 2-20.** The graph above is a

a. bar graph

b. scatterplot

c. pie chart

d. time series analysis

ANSWER: b
DIFFICULTY: Easy

LEARNING OBJECTIVES: ECON.MANK.012 - Apply basic, economic principles of individual decision making

that determine how an economy generally works.

TOPICS: Economic thinking
KEYWORDS: BLOOM'S: Knowledge
CUSTOM ID: 066.02.5 - MC - MANK08

67. Refer to Figure 2-20. According to the graph, the correlation between years of education and annual income is

a. positive

b. negative

c. inverse

d. normative

ANSWER: a

DIFFICULTY: Easy

LEARNING OBJECTIVES: ECON.MANK.012 - Apply basic, economic principles of individual decision making

that determine how an economy generally works.

TOPICS: Economic thinking

KEYWORDS: BLOOM'S: Comprehension CUSTOM ID: 067.02.5 - MC - MANK08

- 68. **Refer to Figure 2-20.** Senator Smith observes the graph and concludes that people who earn higher incomes attend school for more years. Senator Jones observes the graph and concludes that people who attend school for more years earn higher incomes. Who is correct?
 - a. Senator Smith is correct.
 - b. Senator Jones is correct.
 - c. It is difficult to say which senator might be correct due to the reverse causality problem.
 - d. It is difficult to say which senator might be correct due to omitted variable bias.

ANSWER: c
DIFFICULTY: Easy

LEARNING OBJECTIVES: ECON.MANK.012 - Apply basic, economic principles of individual decision making

that determine how an economy generally works.

TOPICS: Economic thinking

KEYWORDS: BLOOM'S: Comprehension CUSTOM ID: 068.02.5 - MC - MANK08

- 69. In the ordered pair (3, 6), 3 is the
 - a. x-coordinate.
 - b. y-coordinate.
 - c. origin.
 - d. slope.

ANSWER: a

DIFFICULTY: Easy

LEARNING OBJECTIVES: ECON.MANK.012 - Apply basic, economic principles of individual decision making

that determine how an economy generally works.

TOPICS: Economic thinking

KEYWORDS: BLOOM'S: Application

CUSTOM ID: 069.02.5 - MC - MANK08

70. Between the two ordered pairs (3, 6) and (7, 18), the slope is

a. 1/3

b. -1/3.

c. 3.

d. -3.

ANSWER: c

DIFFICULTY: Moderate

LEARNING OBJECTIVES: ECON.MANK.012 - Apply basic, economic principles of individual decision making

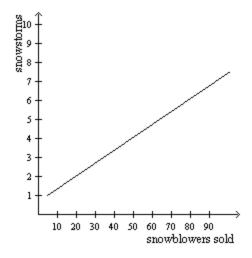
that determine how an economy generally works.

TOPICS: Economic thinking

KEYWORDS: BLOOM'S: Application

CUSTOM ID: 070.02.5 - MC - MANK08

Figure 2-21



- 71. **Refer to Figure 2-21.** According to the graph, snowstorms
 - a. and snowblowers sold are positively correlated.
 - b. and snowblowers sold are negatively correlated
 - c. and snowblowers sold are uncorrelated.
 - d. are caused by more snowblowers being sold.

ANSWER: a

DIFFICULTY: Moderate

LEARNING OBJECTIVES: ECON.MANK.012 - Apply basic, economic principles of individual decision making

that determine how an economy generally works.

TOPICS: Economic thinking
KEYWORDS: BLOOM'S: Application
CUSTOM ID: 071.02.5 - MC - MANK08

- 72. **Refer to Figure 2-21.** Your friend John created the graph above to illustrate that snowstorms are caused by more snowblowers being sold. You inform him that his interpretation is incorrect due to
 - a. omitted variable bias.
 - b. reverse causality.
 - c. slope mismatch.
 - d. shifting versus moving along a curve.

ANSWER:

DIFFICULTY: Moderate

LEARNING OBJECTIVES: ECON.MANK.012 - Apply basic, economic principles of individual decision making

that determine how an economy generally works.

TOPICS: Economic thinking

KEYWORDS: BLOOM'S: Application

CUSTOM ID: 072.02.5 - MC - MANK08

- 73. **Refer to Figure 2-21.** Which of the following could be an omitted variable in the graph?
 - a. the price of snowblowers
 - b. a change in consumers' incomes
 - c. a change in the seasons
 - d. All of the above are correct.

ANSWER: d

DIFFICULTY: Moderate

Essentials of Economics 8th Edition Mankiw Test Bank

LEARNING OBJECTIVES: ECON.MANK.012 - Apply basic, economic principles of individual decision making

that determine how an economy generally works.

TOPICS: Economic thinking
KEYWORDS: BLOOM'S: Application
CUSTOM ID: 073.02.5 - MC - MANK08