# INSTRUCTOR'S SOLUTIONS MANUAL

# AN INTRODUCTION TO MATHEMATICAL STATISTICS AND ITS APPLICATIONS Sixth Edition

# **Richard Larsen**

Vanderbilt University

## Morris Marx

University of West Florida



Visit TestBankDeal.com to get complete for all chapters

This work is protected by United States copyright laws and is provided solely for the use of instructors in teaching their courses and assessing student learning. Dissemination or sale of any part of this work (including on the World Wide Web) will destroy the integrity of the work and is not permitted. The work and materials from it should never be made available to students except by instructors using the accompanying text in their classes. All recipients of this work are expected to abide by these restrictions and to honor the intended pedagogical purposes and the needs of other instructors who rely on these materials.

The author and publisher of this book have used their best efforts in preparing this book. These efforts include the development, research, and testing of the theories and programs to determine their effectiveness. The author and publisher make no warranty of any kind, expressed or implied, with regard to these programs or the documentation contained in this book. The author and publisher shall not be liable in any event for incidental or consequential damages in connection with, or arising out of, the furnishing, performance, or use of these programs.

Reproduced by Pearson from electronic files supplied by the author.

Copyright © 2018, 2012, 2006 Pearson Education, Inc. Publishing as Pearson, 330 Hudson Street, NY NY 10013

All rights reserved. No part of this publication may be reproduced, stored in a retrieval system, or transmitted, in any form or by any means, electronic, mechanical, photocopying, recording, or otherwise, without the prior written permission of the publisher. Printed in the United States of America.



ISBN-13: 978-0-13-411427-9 ISBN-10: 0-13-411427-2

### Contents

Chapter 2: Probability		
2.2	Samples Spaces and the Algebra of Sets	1
2.2	The Probability Function	
2.3	Conditional Probability	
2.4	Independence	
2.5	Combinatorics	
2.0 2.7	Combinatorial Probability	
2.1		24
Chapter 3: Random Variables		
3.2	Binomial and Hypergeometric Probabilities	27
3.3	Discrete Random Variables	
3.4	Continuous Random Variables	41
3.5	Expected Values	44
3.6	The Variance	
3.7	Joint Densities	
3.8	Transforming and Combining Random Variables	
3.9	Further Properties of the Mean and Variance	
3.10	Order Statistics	
3.11	Conditional Densities	
3.12	Moment-Generating Functions	
Chapter 4: Special Distributions		
4.2	The Poisson Distribution	93
4.3	The Normal Distribution	
4.4	The Geometric Distribution	
4.5	The Negative Binomial Distribution	
4.6	The Gamma Distribution	
Chapter 5: Estimation		
5.2	Estimating Parameters: The Method of Maximum Likelihood	
	and Method of Moments	
5.3	Interval Estimation	
5.4	Properties of Estimators	
5.5	Minimum-Variance Estimators: The Cramér-Rao Lower Bound	
5.6	Sufficient Estimators	
5.7	Consistency	
5.8	Bayesian Estimation	

Copyright  $\ensuremath{\mathbb C}$  2018 Pearson Education, Inc.

Chapter 6: Hypothesis Testing		137
6.2	The Decision Rule	
6.3	Testing Binomial Data	
6.4	Type I and Type II Errors	139
6.5	A Notion of Optimality: The Generalized Likelihood Ratio	144
Chapter	7: Inferences Based on the Normal Distribution	147
7.3	Deriving the Distribution of $\frac{\overline{Y}-\mu}{S/\sqrt{n}}$	147
7.4	Drawing Inferences About $\mu$	
7.5	Drawing Inferences About $\sigma^2$	156
Chapter	8: Types of Data: A Brief Overview	161
8.2	Classifying Data	161
Chapter	9: Two-Sample Inference	163
9.2	Testing $H_0: \mu_X = \mu_Y$	
9.3	Testing $H_0: \sigma_X^2 = \sigma_Y^2$ —The <i>F</i> Test	
9.4	Binomial Data: Testing $H_0: p_X = p_Y$	
9.5	Confidence Intervals for the Two-Sample Problem	
Chapter	10: Goodness-of-Fit Tests	173
10.2	The Multinomial Distribution	173
10.2	Goodness-of-Fit Tests: All Parameters Known	
10.4	Goodness-of-Fit Tests: Parameters Unknown	
10.5	Contingency Tables	
Chapter	11: Regression	189
11.2	The Method of Least Squares	
11.3	The Linear Model	199
11.4	Covariance and Correlation	
11.5	The Bivariate Normal Distribution	208
Chapter	12: The Analysis of Variance	211
12.2	The F test	
12.3	Multiple Comparisons: Tukey's Method	

Copyright © 2018 Pearson Education, Inc.

12.4 12.5 Appe	Testing Subhypotheses with Constrasts Data Transformations <b>ndix 12.A.2</b> The Distribution of $\frac{SSTR/(k-1)}{SSE/(n-k)}$ When $H_1$ Is True		
Chapter	13: Randomized Block Designs	221	
13.2 13.3	The F Test for a Randomized Block Design The Paired t Test		
Chapter 14: Nonparametric Statistics			
14.2 14.3 14.4 14.5 14.6	The Sign Test Wilcoxon Tests The Kruskal-Wallis Test The Friedman Test Testing for Randomness		

## **Chapter 2: Probability**

#### Section 2.2: Sample Spaces and the Algebra of Sets

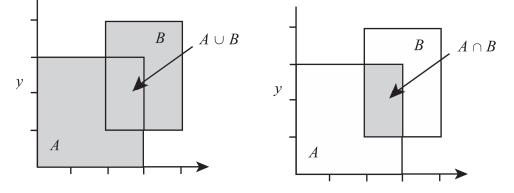
- 2.2.1  $S = \{(s, s, s), (s, s, f), (s, f, s), (f, s, s), (s, f, f), (f, s, f), (f, f, s), (f, f, f)\}$  $A = \{(s, f, s), (f, s, s)\}; B = \{(f, f, f)\}$
- **2.2.2** Let (x, y, z) denote a red x, a blue y, and a green z. Then  $A = \{(2,2,1), (2,1,2), (1,2,2), (1,1,3), (1,3,1), (3,1,1)\}$
- **2.2.3** (1,3,4), (1,3,5), (1,3,6), (2,3,4), (2,3,5), (2,3,6)
- **2.2.4** There are 16 ways to get an ace and a 7, 16 ways to get a 2 and a 6, 16 ways to get a 3 and a 5, and 6 ways to get two 4's, giving 54 total.
- **2.2.5** The outcome sought is (4, 4). It is "harder" to obtain than the set  $\{(5, 3), (3, 5), (6, 2), (2, 6)\}$  of other outcomes making a total of 8.

**2.2.6** The set *N* of five card hands in hearts that are not flushes are called *straight flushes*. These are five cards whose denominations are consecutive. Each one is characterized by the lowest value in the hand. The choices for the lowest value are A, 2, 3, ..., 10. (Notice that an ace can be high or low). Thus, *N* has 10 elements.

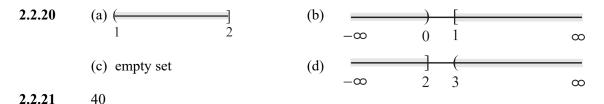
- **2.2.7**  $P = \{ \text{right triangles with sides } (5, a, b): a^2 + b^2 = 25 \}$
- **2.2.8**  $A = \{SSBBBB, SBSBBB, SBBSBB, SBBBSB, BSSBBB, BSBSBB, BSBSBB, BBSSBB, BBSBBB, BBSBB, BBSBB, BBSBB, BBSBB, BBSBB, BBSBBB, BBSBBB, BBSBB, BBSBB, BBSBB, BBSBB, BBSBB, BBSBB, BBSBBB, BBSBB, BBB, BBSBB, BBB, BBB, BBSBB, BBSBB, BBB, BBSBB, BBB, BB, BBB, BBB, BBB, BBB, BBB, BBB, BBB, BB, BBB, BB, BB,$
- **2.2.9** (a)  $S = \{(0, 0, 0, 0) (0, 0, 0, 1), (0, 0, 1, 0), (0, 0, 1, 1), (0, 1, 0, 0), (0, 1, 0, 1), (0, 1, 1, 0), (0, 1, 1, 1), (1, 1, 0, 0, 0), (1, 0, 0, 1), (1, 0, 1, 0), (1, 0, 1, 1), (1, 1, 1, 0), (1, 1, 1, 1, 1)\}$ (b)  $A = \{(0, 0, 1, 1), (0, 1, 0, 1), (0, 1, 1, 0), (1, 0, 0, 1), (1, 0, 1, 0), (1, 1, 0, 0, 1)\}$ (c) 1 + k
- **2.2.10** (a)  $S = \{(1, 1), (1, 2), (1, 4), (2, 1), (2, 2), (2, 4), (4, 1), (4, 2), (4, 4)\}$ (b)  $\{2, 3, 4, 5, 6, 8\}$
- 2.2.11 Let  $p_1$  and  $p_2$  denote the two perpetrators and  $i_1$ ,  $i_2$ , and  $i_3$ , the three in the lineup who are innocent. Then  $S = \{(p_1, i_1), (p_1, i_2), (p_1, i_3), (p_2, i_1), (p_2, i_2), (p_2, i_3), (p_1, p_2), (i_1, i_2), (i_1, i_3), (i_2, i_3)\}$ . The event *A* contains every outcome in *S* except  $(p_1, p_2)$ .
- **2.2.12** The quadratic equation will have complex roots—that is, the event A will occur—if  $b^2 4ac < 0$ .
- **2.2.13** In order for the shooter to win with a point of 9, one of the following (countably infinite) sequences of sums must be rolled: (9,9), (9, no 7 or no 9,9), (9, no 7 or no 9, no 7 or no 9,9), ...

Copyright  $\ensuremath{\mathbb{C}}$  2018 Pearson Education, Inc.

- 2.2.14 Let (x, y) denote the strategy of putting x white chips and y red chips in the first urn (which results in 10 x white chips and 10 y red chips being in the second urn). Then  $S = \{(x, y) : x = 0, 1, ..., 10, y = 0, 1, ..., 10, and 1 \le x + y \le 19\}$ . Intuitively, the optimal strategies are (1, 0) and (9, 10).
- 2.2.15 Let  $A_k$  be the set of chips put in the urn at  $1/2^k$  minute until midnight. For example,  $A_1 = \{11, 12, 13, 14, 15, 16, 17, 18, 19, 20\}$ . Then the set of chips in the urn at midnight is  $\bigcup_{k=1}^{\infty} (A_k - \{k+1\}) = \emptyset$ .
- 2.2.16 move arrow on first figure raise B by 1



- 2.2.17 If  $x^2 + 2x \le 8$ , then  $(x + 4)(x 2) \le 0$  and  $A = \{x: -4 \le x \le 2\}$ . Similarly, if  $x^2 + x \le 6$ , then  $(x + 3)(x 2) \le 0$  and  $B = \{x: -3 \le x \le 2\}$ . Therefore,  $A \cap B = \{x: -3 \le x \le 2\}$  and  $A \cup B = \{x: -4 \le x \le 2\}$ .
- **2.2.18**  $A \cap B \cap C = \{x: x = 2, 3, 4\}$
- **2.2.19** The system fails if either the first pair fails or the second pair fails (or both pairs fail). For either pair to fail, though, both of its components must fail. Therefore,  $A = (A_{11} \cap A_{21}) \cup (A_{12} \cap A_{22}).$



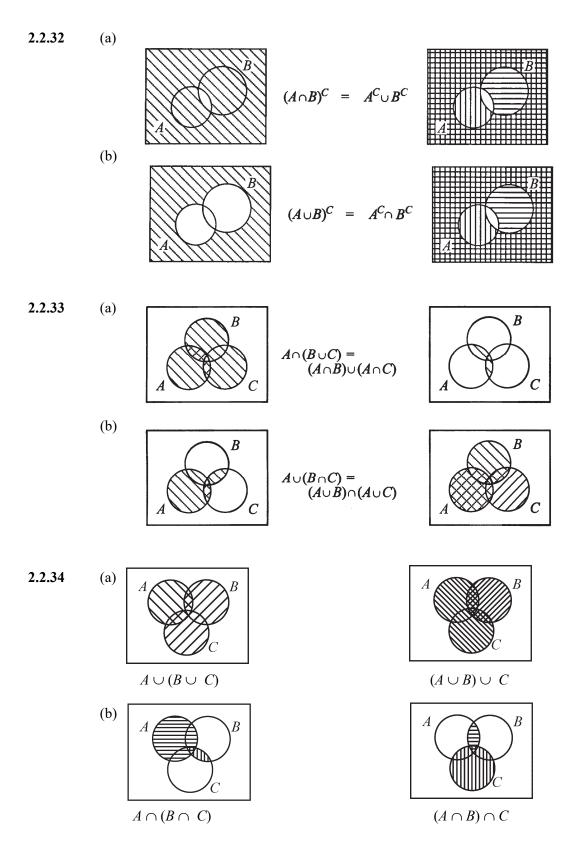
**2.2.22** (a)  $\{E1, E2\}$  (b)  $\{S1, S2, T1, T2\}$  (c)  $\{A, I\}$ 

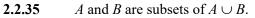
<sup>(</sup>a) If s is a member of A ∪ (B ∩ C) then s belongs to A or to B ∩ C. If it is a member of A or of B ∩ C, then it belongs to A ∪ B and to A ∪ C. Thus, it is a member of (A ∪ B) ∩ (A ∪ C). Conversely, choose s in (A ∪ B) ∩ (A ∪ C). If it belongs to A, then it belongs to A ∪ (B ∩ C). If it does not belong to A, then it must be a member of B ∩ C. In that case it also is a member of A ∪ (B ∩ C).

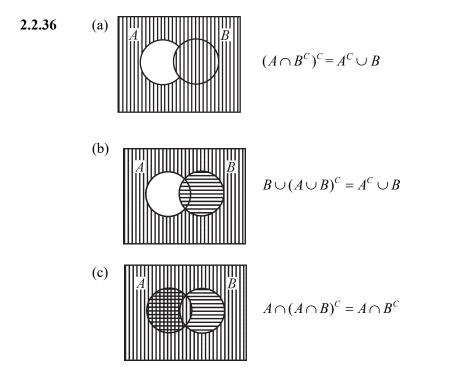
- (b) If s is a member of A ∩ (B ∪ C) then s belongs to A and to B ∪ C. If it is a member of B, then it belongs to A ∩ B and, hence, (A ∩ B) ∪ (A ∩ C). Similarly, if it belongs to C, it is a member of (A ∩ B) ∪ (A ∩ C). Conversely, choose s in (A ∩ B) ∪ (A ∩ C). Then it belongs to A. If it is a member of A ∩ B then it belongs to A ∩ (B ∪ C). Similarly, if it belongs to A ∩ C, then it must be a member of A ∩ (B ∪ C).
- **2.2.24** Let  $B = A_1 \cup A_2 \cup \ldots \cup A_k$ . Then  $A_1^C \cap A_2^C \cap \ldots \cap A_k^C = (A_1 \cup A_2 \cup \ldots \cup A_k)^C = B^C$ . Then the expression is simply  $B \cup B^C = S$ .
- (a) Let s be a member of A ∪ (B ∪ C). Then s belongs to either A or B ∪ C (or both). If s belongs to A, it necessarily belongs to (A ∪ B) ∪ C. If s belongs to B ∪ C, it belongs to B or C or both, so it must belong to (A ∪ B) ∪ C. Now, suppose s belongs to (A ∪ B) ∪ C. Then it belongs to either A ∪ B or C or both. If it belongs to C, it must belong to A ∪ (B ∪ C). If it belongs to A ∪ B, it must belong to either A or B or both, so it must belong to A ∪ (B ∪ C).
  - (b) Suppose s belongs to  $A \cap (B \cap C)$ , so it is a member of A and also  $B \cap C$ . Then it is amember of A and of B and C. That makes it a member of  $(A \cap B) \cap C$ . Conversely, if s is a member of  $(A \cap B) \cap C$ , a similar argument shows it belongs to  $A \cap (B \cap C)$ .
- **2.2.26** (a)  $A^C \cap B^C \cap C^C$ 
  - (b)  $A \cap B \cap C$
  - (c)  $A \cap B^C \cap C^C$
  - (d)  $(A \cap B^C \cap C^C) \cup (A^C \cap B \cap C^C) \cup (A^C \cap B^C \cap C)$
  - (e)  $(A \cap B \cap C^{C}) \cup (A \cap B^{C} \cap C) \cup (A^{C} \cap B \cap C)$
- **2.2.27** *A* is a subset of *B*.
- **2.2.28** (a)  $\{0\} \cup \{x: 5 \le x \le 10\}$ 
  - (b)  $\{x: 3 \le x < 5\}$
  - (c)  $\{x: 0 < x \le 7\}$
  - (d)  $\{x: 0 < x < 3\}$
  - (e)  $\{x: 3 \le x \le 10\}$
  - (f)  $\{x: 7 < x \le 10\}$
- **2.2.29** (a) *B* and *C* 
  - (b) B is a subset of A.
- **2.2.30** (a)  $A_1 \cap A_2 \cap A_3$ 
  - (b)  $A_1 \cup A_2 \cup A_3$

The second protocol would be better if speed of approval matters. For very important issues, the first protocol is superior.

**2.2.31** Let *A* and *B* denote the students who saw the movie the first time and the second time, respectively. Then N(A) = 850, N(B) = 690, and  $N[(A \cup B)^C] = 4700$  (implying that  $N(A \cup B) = 1300$ ). Therefore,  $N(A \cap B) =$  number who saw movie twice = 850 + 690 - 1300 = 240.







**2.2.37** Let *A* be the set of those with MCAT scores  $\ge 27$  and *B* be the set of those with GPAs  $\ge 3.5$ . We are given that N(A) = 1000, N(B) = 400, and  $N(A \cap B) = 300$ . Then  $N(A^{C} \cap B^{C}) = N[(A \cup B)^{C}] = 1200 - N(A \cup B) = 1200 - [(N(A) + N(B) - N(A \cap B)] = 1200 - [(1000 + 400 - 300] = 100$ . The requested proportion is 100/1200.

2.2.38

 $N(A \cup B \cup C) = N(A) + N(B) + N(C) - N(A \cap B) - N(A \cap C) - N(B \cap C) + N(A \cap B \cap C)$ 

**2.2.39** Let *A* be the set of those saying "yes" to the first question and *B* be the set of those saying "yes" to the second question. We are given that N(A) = 600, N(B) = 400, and  $N(A^C \cap B) = 300$ . Then  $N(A \cap B) = N(B) - N(A^C \cap B) = 400 - 300 = 100$ .  $N(A \cap B^C) = N(A) - N(A \cap B) = 600 - 100 = 500$ .

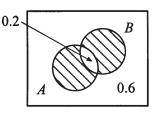
2.2.40 
$$N[(A \cap B)^C] = 120 - N(A \cup B) = 120 - [N(A^C \cap B) + N(A \cap B^C) + N(A \cap B)]$$
  
= 120 - [50 + 15 + 2] = 53

### **Section 2.3: The Probability Function**

- **2.3.1** Let *L* and *V* denote the sets of programs with offensive language and too much violence, respectively. Then P(L) = 0.42, P(V) = 0.27, and  $P(L \cap V) = 0.10$ . Therefore,  $P(\text{program complies}) = P((L \cup V)^C) = 1 [P(L) + P(V) P(L \cap V)] = 0.41$ .
- 2.3.2  $P(A \text{ or } B \text{ but not both}) = P(A \cup B) P(A \cap B) = P(A) + P(B) P(A \cap B) P(A \cap B)$ = 0.4 + 0.5 - 0.1 - 0.1 = 0.7
- **2.3.3** (a)  $1 P(A \cap B)$ (b)  $P(B) - P(A \cap B)$
- **2.3.4**  $P(A \cup B) = P(A) + P(B) P(A \cap B) = 0.3; P(A) P(A \cap B) = 0.1.$  Therefore, P(B) = 0.2.

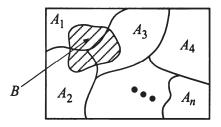
2.3.5 No.  $P(A1 \cup A2 \cup A3) = P(at least one "6" appears) = 1 - P(no 6's appear) = 1 - \left(\frac{5}{6}\right)^3 \neq \frac{1}{2}$ . The Ai's are not mutually exclusive, so  $P(A_1 \cup A_2 \cup A_3) \neq P(A_1) + P(A_2) + P(A_3)$ .

2.3.6



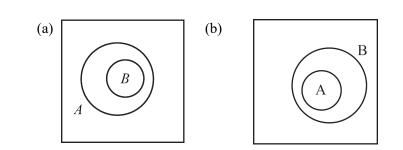
P(A or B but not both) = 0.5 - 0.2 = 0.3

2.3.7



By inspection,  $B = (B \cap A_1) \cup (B \cap A_2) \cup \ldots \cup (B \cap A_n)$ .

2.3.8



2.3.9 
$$P(\text{odd man out}) = 1 - P(\text{no odd man out}) = 1 - P(HHH \text{ or } TTT) = 1 - \frac{2}{8} = \frac{3}{4}$$

**2.3.10** 
$$A = \{2, 4, 6, \dots, 24\}; B = \{3, 6, 9, \dots, 24\}; A \cap B = \{6, 12, 18, 24\}.$$
  
Therefore,  $P(A \cup B) = P(A) + P(B) - P(A \cap B) = \frac{12}{24} + \frac{8}{24} - \frac{4}{24} = \frac{16}{24}$ 

- **2.3.11** Let A: State wins Saturday and B: State wins next Saturday. Then P(A) = 0.10, P(B) = 0.30, and  $P(\text{lose both}) = 0.65 = 1 P(A \cup B)$ , which implies that  $P(A \cup B) = 0.35$ . Therefore,  $P(A \cap B) = 0.10 + 0.30 0.35 = 0.05$ , so  $P(\text{State wins exactly once}) = P(A \cup B) P(A \cap B) = 0.35 0.05 = 0.30$ .
- 2.3.12 Since  $A_1$  and  $A_2$  are mutually exclusive and cover the entire sample space,  $p_1 + p_2 = 1$ . But  $3p_1 - p_2 = \frac{1}{2}$ , so  $p_2 = \frac{5}{8}$ .
- **2.3.13** Let *F*: female is hired and *T*: minority is hired. Then P(F) = 0.60, P(T) = 0.30, and  $P(F^{C} \cap T^{C}) = 0.25 = 1 P(F \cup T)$ . Since  $P(F \cup T) = 0.75$ ,  $P(F \cap T) = 0.60 + 0.30 0.75 = 0.15$ .
- **2.3.14** The smallest value of  $P[(A \cup B \cup C)^C]$  occurs when  $P(A \cup B \cup C)$  is as large as possible. This, in turn, occurs when A, B, and C are mutually disjoint. The largest value for  $P(A \cup B \cup C)$  is P(A) + P(B) + P(C) = 0.2 + 0.1 + 0.3 = 0.6. Thus, the smallest value for  $P[(A \cup B \cup C)^C]$  is 0.4.
- **2.3.15** (a)  $X^C \cap Y = \{(H, T, T, H), (T, H, H, T)\}, \text{ so } P(X^C \cap Y) = 2/16$ (b)  $X \cap Y^C = \{(H, T, T, T), (T, T, T, H), (T, H, H, H), (H, H, H, T)\}$  so  $P(X \cap Y^C) = 4/16$
- **2.3.16**  $A = \{(1, 5), (2, 4), (3, 3), (4, 2), (5, 1)\}$  $A \cap B^{C} = \{(1, 5), (3, 3), (5, 1)\}, \text{ so } P(A \cap B^{C}) = 3/36 = 1/12.$
- **2.3.17**  $A \cap B, (A \cap B) \cup (A \cap C), A, A \cup B, S$
- **2.3.18** Let *A* be the event of getting arrested for the first scam; *B*, for the second. We are given P(A) = 1/10, P(B) = 1/30, and  $P(A \cap B) = 0.0025$ . Her chances of not getting arrested are  $P[(A \cup B)^C] = 1 P(A \cup B) = 1 [P(A) + P(B) P(A \cap B)] = 1 [1/10 + 1/30 0.0025] = 0.869$

#### **Section 2.4: Conditional Probability**

2.4.1 
$$P(\text{sum} = 10 | \text{sum exceeds } 8) = \frac{P(\text{sum} = 10 \text{ and sum exceeds } 8)}{P(\text{sum exceeds } 8)}$$
$$= \frac{P(\text{sum} = 10)}{P(\text{sum} = 9, 10, 11, \text{ or } 12)} = \frac{3/36}{4/36 + 3/36 + 2/36 + 1/36} = \frac{3}{10}.$$

2.4.2 
$$P(A|B) + P(B|A) = 0.75 = \frac{P(A \cap B)}{P(B)} + \frac{P(A \cap B)}{P(A)} = \frac{10P(A \cap B)}{4} + 5P(A \cap B)$$
, which implies that  $P(A \cap B) = 0.1$ .

2.4.3 If 
$$P(A|B) = \frac{P(A \cap B)}{P(B)} < P(A)$$
, then  $P(A \cap B) < P(A) \cdot P(B)$ 

It follows that 
$$P(B|A) = \frac{P(A \cap B)}{P(A)} < \frac{P(A) \cdot P(B)}{P(A)} = P(B).$$

2.4.4 
$$P(E|A \cup B) = \frac{P(E \cap (A \cup B))}{P(A \cup B)} = \frac{P(E)}{P(A \cup B)} = \frac{P(A \cup B) - P(A \cap B)}{P(A \cup B)} = \frac{0.4 - 0.1}{0.4} = \frac{3}{4}$$

**2.4.5** The answer would remain the same. Distinguishing only three family types does not make them equally likely; (girl, boy) families will occur twice as often as either (boy, boy) or (girl, girl) families.

2.4.6 
$$P(A \cup B) = 0.8 \text{ and } P(A \cup B) - P(A \cap B) = 0.6, \text{ so } P(A \cap B) = 0.2.$$
  
Also,  $P(A|B) = 0.6 = \frac{P(A \cap B)}{P(B)}$ , so  $P(B) = \frac{0.2}{0.6} = \frac{1}{3}$  and  $P(A) = 0.8 + 0.2 - \frac{1}{3} = \frac{2}{3}$ 

2.4.7 Let  $R_i$  be the event that a red chip is selected on the *i*th draw, i = 1, 2. Then  $P(\text{both are red}) = P(R_1 \cap R_2) = P(R_2 \mid R_1)P(R_1) = \frac{3}{4} \cdot \frac{1}{2} = \frac{3}{8}$ .

2.4.8 
$$P(A|B) = \frac{P(A \cap B)}{P(B)} = \frac{P(A) + P(B) - P(A \cup B)}{P(B)} = \frac{a + b - P(A \cup B)}{b}.$$
But  $P(A \cup B) \le 1$ , so  $P(A|B) \ge \frac{a + b - 1}{b}.$ 

2.4.9 Let  $W_i$  be the event that a white chip is selected on the *i*th draw, i = 1, 2. Then  $P(W_2|W_1) = \frac{P(W_1 \cap W_2)}{P(W_1)}$ . If both chips in the urn are white,  $P(W_1) = 1$ ; if one is white and one is black,  $P(W_1) = \frac{1}{2}$ .

Since each chip distribution is equally likely,  $P(W_1) = 1 \cdot \frac{1}{2} + \frac{1}{2} \cdot \frac{1}{2} = \frac{3}{4}$ . Similarly,  $P(W_1 \cap W_2) = 1 \cdot \frac{1}{2} + \frac{1}{4} \cdot \frac{1}{2} = \frac{5}{8}$ , so  $P(W_2|W_1) = \frac{5/8}{3/4} = \frac{5}{6}$ .

2.4.10 
$$P[(A \cap B)| (A \cup B)^{C}] = \frac{P[(A \cap B) \cap (A \cup B)^{C}]}{P[(A \cup B)^{C}]} = \frac{P(\emptyset)}{P[(A \cup B)^{C}]} = 0$$

**2.4.11** (a) 
$$P(A^C \cap B^C) = 1 - P(A \cup B) = 1 - [P(A) + P(B) - P(A \cap B)] = 1 - [0.65 + 0.55 - 0.25] = 0.05$$

	(b) $P[(A^{C} \cap B) \cup (A \cap B^{C})] = P(A^{C} \cap B) + P(A \cap B^{C}) =$ $[P(A) - P(A \cap B)] + [P(B) - P(A \cap B)] = [0.65 - 0.25] + [0.55 - 0.25] = 0.70$ (c) $P(A \cup B) = 0.95$ (d) $P[(A \cap B)^{C}] = 1 - P(A \cap B) = 1 - 0.25 = 0.75$ (c) $P(A \cup B) = 0.95 = 0.95 = 0.75$
	(e) $P\{[(A^{C} \cap B) \cup (A \cap B^{C})]   A \cup B\} = \frac{P[(A^{C} \cap B) \cup (A \cap B^{C})]}{P(A \cup B)} = 0.70/0.95 = 70/95$ (f) $P(A \cap B)   A \cup B = P(A \cap B)/P(A \cup B) = 0.25/0.95 = 25/95$ (g) $P(B A^{C}) = P(A^{C} \cap B)/P(A^{C}) = [P(B) - P(A \cap B)]/[1 - P(A)] = [0.55 - 0.25]/[1 - 0.65]$ = 30/35
2.4.12	$P(\text{No. of heads} \ge 2  \text{ No. of heads} \le 2)$ = $P(\text{No. of heads} \ge 2 \text{ and No. of heads} \le 2)/P(\text{No. of heads} \le 2)$ = $P(\text{No. of heads} = 2)/P(\text{No. of heads} \le 2) = (3/8)/(7/8) = 3/7$
2.4.13	$P(\text{first die} \ge 4 \text{sum} = 8) = P(\text{first die} \ge 4 \text{ and sum} = 8)/P(\text{sum} = 8)$ $= P(\{(4, 4), (5, 3), (6, 2)\}/P(\{(2, 6), (3, 5), (4, 4), (5, 3), (6, 2)\}) = 3/5$
2.4.14	There are 4 ways to choose three aces (count which one is left out). There are 48 ways to choose the card that is not an ace, so there are $4 \times 48 = 192$ sets of cards where exactly three are aces. That gives 193 sets where there are at least three aces. The conditional probability is $(1/270,725)/(193/270,725) = 1/193$ .
2.4.15	First note that $P(A \cup B) = 1 - P[(A \cup B)^C] = 1 - 0.2 = 0.8$ . Then $P(B) = P(A \cup B) - P(A \cap B^C) - P(A \cap B) = 0.8 - 0.3 - 0.1 = 0.5$ . Finally $P(A B) = P(A \cap B)/P(B) = 0.1/0.5 = 1/5$
2.4.16	$P(A B) = 0.5$ implies $P(A \cap B) = 0.5P(B)$ . $P(B A) = 0.4$ implies $P(A \cap B) = (0.4)P(A)$ . Thus, $0.5P(B) = 0.4P(A)$ or $P(B) = 0.8P(A)$ . Then, $0.9 = P(A) + P(B) = P(A) + 0.8P(A)$ or $P(A) = 0.9/1.8 = 0.5$ .
2.4.17	$P[(A \cap B)^{C}] = P[(A \cup B)^{C}] + P(A \cap B^{C}) + P(A^{C} \cap B) = 0.2 + 0.1 + 0.3 = 0.6$ $P(A \cup B (A \cap B)^{C}) = P[(A \cap B^{C}) \cup (A^{C} \cap B)]/P((A \cap B)^{C}) = [0.1 + 0.3]/0.6 = 2/3$
2.4.18	P(sum ≥ 8 at least one die shows 5) = $P(sum ≥ 8 and at least one die shows 5)/P(at least one die shows 5)$ = $P(\{(5, 3), (5, 4), (5, 6), (3, 5), (4, 5), (6, 5), (5, 5)\})/(11/36) = 7/11$
2.4.19	P(Outandout wins Australian Doll and Dusty Stake don't win) = $P$ (Outandout wins and Australian Doll and Dusty Stake don't win)/ $P$ (Australian Doll and Dusty Stake don't win) = $0.20/0.55 = 20/55$
2.4.20	Suppose the guard will randomly choose to name Bob or Charley if they are the two to go free. Then the probability the guard will name Bob, for example, is $P(\text{Andy, Bob}) + (1/2)P(\text{Bob, Charley}) = 1/3 + (1/2)(1/3) = 1/2$ . The probability Andy will go free given the guard names Bob is $P(\text{Andy, Bob})/P(\text{Guard names Bob}) = (1/3)/(1/2) = 2/3$ . A similar argument holds for the guard naming Charley. Andy's concern is not justified.