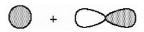
### Organic Chemistry, 8e (Wade)

# **Chapter 2 Structure and Properties of Organic Molecules**

| the electr  | bital can be described by its, which is the mathematical description of the shape of ron wave as it oscillates.  wave function  2.1 |
|---|---|
|   | lectron density at any point is proportional to the of the electron wave at that point square of the wave function  2.1             |
| 3) Which A) 4 6 B) 5 + 6 C) 5 + 7 D) 4 7 Answer: Diff: 1 Section: | B   |
|   |   |
|   |   |
|   | orbitals on different atoms interact, are produced. molecular orbitals  2.2   |

Copyright © 2013 Pearson Education, Inc.

7) What kind of molecular orbital  $(\sigma, \sigma^*, \pi, \text{ or } \pi^*)$  results when the two atomic orbitals shown below interact in the manner indicated?



Answer:  $\sigma^*$  Diff: 2 Section: 2.2

8) What kind of molecular orbital  $(\sigma, \sigma^*, \pi, \text{ or } \pi^*)$  results when the two atomic orbitals shown below interact in the manner indicated?



Answer: σ Diff: 2 Section: 2.2

9) What kind of molecular orbital  $(\sigma, \sigma^*, \pi, \text{ or } \pi^*)$  results when the two atomic orbitals shown below interact in the manner indicated?



Answer:  $\sigma^*$ Diff: 2
Section: 2.2

10) How many carbon-carbon  $\sigma$  bonds are present in the molecule shown?



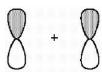
- A) 1
- B) 2
- C) 3
- D) 4 E) 5

Answer: E Diff: 2

11) How many carbon-carbon s bonds are present in the molecule shown? CH2=CHCH2CH2CH3 A) 1 B) 2 C) 3 D) 4 E) 5 Answer: D Diff: 2 Section: 2.2 12) How many carbon-carbon s bonds are present in the molecule shown? H-C=C-CH2CH3 A) 1 B) 2 C) 3 D) 4 E) 5 Answer: C Diff: 2 Section: 2.2 13) Consider the interaction of two hydrogen 1s atomic orbitals of the same phase. Which of the statements below is an incorrect description of this interaction? A) A sigma bonding molecular orbital is formed. B) The molecular orbital formed is lower in energy than a hydrogen 1s atomic orbital. C) The molecular orbital formed has a node between the atoms. D) The molecular orbital formed is cylindrically symmetric. E) A maximum of two electrons may occupy the molecular orbital formed. Answer: C Diff: 3 Section: 2.2 14) A bond results when parallel p orbitals overlap sideways.

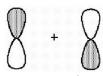
Answer:  $\pi$  Diff: 1 Section: 2.3

15) What kind on molecular orbital  $(\sigma, \sigma^*, \pi, \text{ or } \pi^*)$  results when the two atomic orbitals shown below interact in the manner indicated?



Answer:  $\pi$  Diff: 2 Section: 2.3

16) What kind of molecular orbital  $(\sigma, \sigma^*, \pi, \text{ or } \pi^*)$  results when the two atomic orbitals shown below interact in the manner indicated?



Answer:  $\pi^*$  Diff: 2 Section: 2.3

17) If a compound, C5H7NO, contains 1 ring, how many pi bonds are there in this compound?

A) 0

B) 1

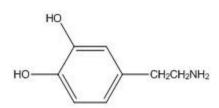
C) 2

D) 3

Answer: C Diff: 2

Section: 2.3

18) How many  $\pi$  bonds are present in the molecule shown?



A) 0

B) 1

C) 3

D) 4

E) 6

Answer: C Diff: 2

19) How many  $\pi$  bonds are present in the molecule shown?



- A)0
- B) 1
- C) 2
- D) 4
- E) 6

Answer: C Diff: 2

Section: 2.3

20) Which of the following statements about  $\pi$  molecular orbitals is/are correct?

A)  $\pi$  molecular orbitals are cylindrically symmetric.

- B) Most of the electron density in a  $\pi$  molecular orbital is centered above and below the internuclear axis.
- C) When two atoms are connected by a double bond, both of these bonds are  $\pi$  bonds.
- D) Both statements B and C are correct.
- E) Statements A, B, and C are all correct.

Answer: B Diff: 3 Section: 2.3

21) Vildagliptin is a recently released antidiabetic drug (*J. Med. Chem.* **2010**, 7902). How many degrees of unsaturation are in Vildagliptin?

- A) 3
- B) 4
- C) 5
- D) 6

Answer: D Diff: 3 Section: 2.3

22) What is the approximate value of any HCC bond angle in H<sub>2</sub>C=CHCCl<sub>3</sub>?

Answer: 120°

Diff: 1 Section: 2.4 23) What is the approximate value of the CCC bond angle in CH<sub>3</sub>CH<sub>2</sub>CH<sub>2</sub>OH?

Answer: 109.5°

Diff: 1 Section: 2.4

24) What is the approximate value of the CCC bond angle in CH<sub>3</sub>C≡CCH<sub>3</sub>?

Answer: 180°

Diff: 1 Section: 2.4

25) Based on the structure below, what is the value for the H-N-CH3 bond angle?

A) 60 degrees

B) 90 degrees

C) 109 degrees

D) 120 degrees

Answer: D

Diff: 2

Section: 2.4

26) In the structure below, the sigma bond of the carbonyl is formed from the overlap of a(n) \_\_\_\_\_ atomic orbital of carbon and a(n) \_\_\_\_\_ atomic orbital of oxygen.

A) sp,  $sp^2$ 

B)  $sp^3$ ,  $sp^2$ 

C)  $sp^2$ ,  $sp^2$ 

D) p, p

Answer: C

Diff: 2

27) Choose the term below which best describes the geometry of acetylene (HCCH).

- A) trigonal bipyramidal
- B) trigonal
- C) tetrahedral
- D) square planar
- E) linear


Answer: E

Diff: 2

Section: 2.4

28) Which of the following line orbital energy diagrams describes the orbital location of valence electrons in an sp<sup>3</sup> hybridized carbon atom (consider that SP is a generic notation that could reference either sp, sp<sup>2</sup> or sp<sup>3</sup> hybrid orbitals)?

A)

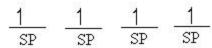


B)

$$\frac{1}{S}$$
  $\frac{1}{SP}$   $\frac{1}{SP}$   $\frac{1}{SP}$ 

**C**)

D)



E)

$$\frac{1}{S}$$
  $\frac{1}{SP}$   $\frac{1}{SP}$   $\frac{1}{P}$ 

Answer: D

Diff: 2

29) Complete the structure of methyl azide by adding any necessary formal charges.

H<sub>3</sub>C-N-N≡N:

Answer:

H₃C−Ņ−N≣N:

Diff: 2

Section: 2.4

30) The CCC bond angle in allene (H2CCCH2) is \_\_\_\_\_.

Answer: 180°

Diff: 2

Section: 2.4

31) The HCH bond angle in allene (H2CCCH2) is \_\_\_\_\_.

Answer: approximately 120°

Diff: 2 Section: 2.4

32) What two hybrid atomic orbitals overlap to form the C-C s bond in acetonitrile,

CH<sub>3</sub>C≡N?

Answer: Csp<sup>3</sup> and Csp

Diff: 2 Section: 2.4

33) What two hybrid atomic orbitals overlap to form the C-C s bond in acetaldehyde, CH3CHO?

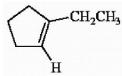
Answer: Csp3 and Csp2

Diff: 2 Section: 2.4

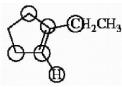
34) What two hybrid atomic orbitals overlap to form the C-C s bond in allene, H<sub>2</sub>C=C=CH<sub>2</sub>?

Answer: Csp and Csp2

Diff: 2 Section: 2.4 35) Circle the coplanar atoms in 1-ethylcyclopentene shown below.



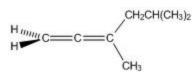
Answer:



Diff: 2

Section: 2.4

36) How many sp<sup>3</sup> hybridized carbon atoms are present in the molecule shown?



A) 1

B) 2

C) 3

D) 4

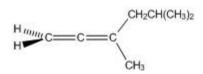
E) 5

Answer: E

Diff: 2

Section: 2.4

37) How many sp<sup>2</sup> hybridized carbon atoms are present in the molecule shown?



A) 1

B) 2

C) 3

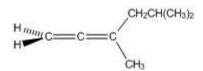
D) 4

E) 5

Answer: B

Diff: 2

38) How many sp hybridized carbon atoms are present in the molecule shown?



- A)0
- B) 1
- C) 2
- D) 3
- E) 5

Answer: B Diff: 2 Section: 2.4

39) Choose the correct hybridization for the atom indicated in the molecule below.

## CH3CH2CH2CH3

- 1
- A) sp
- B) sp2
- C) sp3
- D) none of the above

Answer: C

Diff: 1

Section: 2.6

40) Choose the correct hybridization for the atom indicated in the molecule below.

### CH3CH2CH2CH3

- | --

- A) sp
- B) sp<sup>2</sup>
- C) sp3
- D) none of the above

Answer: C

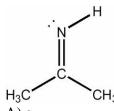
Diff: 1

41) The structure of vitamin C is shown below. Which one of the following statements concerning this structure is <u>not</u> correct?

- A) The molecule contains 2 pi bonds.
- B) The molecule contains  ${\rm sp}^3$  hybridized oxygen atoms.
- C) The molecule contains 3 sp<sup>2</sup> hybridized carbon atoms.
- D) The molecule can be classified as an aldehyde.
- E) The molecule contains more than one hydroxyl group.

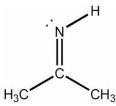
Answer: D Diff: 1 Section: 2.6

42) What is the hybridization of the nitrogen atom in the molecule below?



- A) s
- B) sp
- C) sp<sup>2</sup>
- D) sp3
- E) none of the above

Answer: C Diff: 1 Section: 2.6 43) What is the approximate CCC bond angle in the compound below?



- A) 60°
- B) 90°
- C) 109.5°
- D) 120°
- E) 180°

Answer: D

Diff: 1

Section: 2.6

44) The HCC bond angle in allene (H2C=C=CH2) is approximately what?

Answer: 120°

Diff: 1

Section: 2.6

45) The CCC bond angle in allene (H<sub>2</sub>C=C=CH<sub>2</sub>) is approximately what?

Answer: 180°

Diff: 1

Section: 2.6

46) Triethylamine [(CH<sub>3</sub>CH<sub>2</sub>)<sub>3</sub>N] is a molecule in which the nitrogen atom is \_\_\_\_\_ hybridized and the CNC bond angle is \_\_\_\_\_.

- A)  $sp^2$ , >109.5°
- B) sp2,  $<109.5^{\circ}$
- C) sp<sup>3</sup>, >109.5°
- D) sp $^{3}$ ,  $<109.5^{\circ}$
- E) sp, 109.5°

Answer: D

Diff: 2

47) Choose the correct hybridization for the atom indicated in the molecule below.

O || C | CH<sub>3</sub> ↑ H

A) sp

B) sp<sup>2</sup>

C) sp<sup>3</sup>

D) none of the above

Answer: B Diff: 2 Section: 2.6

48) Choose the correct hybridization for the atom indicated in the molecule below.

(CH<sub>3</sub>)<sub>2</sub>CHCN

1

A) sp

B) sp<sup>2</sup>

C) sp3

D) none of the above

Answer: A Diff: 2

Section: 2.6

49) Choose the correct hybridization for the atom indicated in the molecule below.

(CH<sub>3</sub>)<sub>2</sub>CHCN

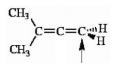
↑ A) sp

B) sp<sup>2</sup>

C) sp<sup>3</sup>

D) none of the above

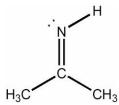
Answer: C Diff: 2 Section: 2.6 50) Choose the correct hybridization for the atom indicated in the molecule below.



- A) sp
- B) sp<sup>2</sup>
- C) sp3
- D) none of the above

Answer: B Diff: 2 Section: 2.6

51) How many s bonds does the compound shown contain?



- A) 3
- B) 5
- C) 9
- D) 10
- E) 11

Answer: D

Diff: 2

Section: 2.6

52) Acrylonitrile (CH<sub>2</sub>=CHCN) contains \_\_\_\_\_ s bonds and \_\_\_\_ p bonds.

- A) 4, 1
- B) 6, 3
- C) 4, 3
- D) 6, 1
- E) 2, 0

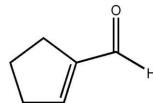
Answer: B Diff: 2

53) The CCN bond angle in acrylonitrile (CH<sub>2</sub>=CHCN) is approximately \_\_\_\_\_.

- $A) 60^{\circ}$
- B) 90°
- C) 109.5°
- D) 120°
- E) 180°
- Answer: E
- Diff: 2

Section: 2.6

54) Which of the following statements concerning the cyclic molecule shown is not true?



A) It contains a  $\pi$  molecular orbital formed by the overlap of a carbon p atomic orbital with an oxygen p atomic orbital.

B) It contains a  $\sigma$  molecular orbital formed by the overlap of two carbon sp<sup>2</sup> hybrid atomic orbitals.

C) It contains a  $\sigma$  molecular orbital formed by the overlap of two carbon sp<sup>3</sup> hybrid atomic orbitals.

D) It contains a  $\pi$  molecular orbital formed by the overlap of two carbon p atomic orbitals.

E) It contains a  $\sigma$  molecular orbital formed by the overlap of a carbon p atomic orbital with an oxygen sp<sup>3</sup> atomic orbital.

Answer: E Diff: 2

Section: 2.6

55) The HNC bond angle in the cation [CH2NH2]+ is approximately \_\_\_\_\_.

- $A) 60^{\circ}$
- B) 90°
- C) 109.5°
- D) 120°
- E) 180°

Answer: D Diff: 2

56) Which of the labeled atoms in the following structure are sp<sup>2</sup> hybridized?

- A) 1 & 4
- B) 2 & 5
- C) 2 & 4
- D) 2 & 3
- E) 2, 3, & 4
- Answer: D
- Diff: 2
- Section: 2.6

57) The HCN bond angle in hydrogen cyanide (HCN) is \_\_\_\_\_.

- Answer: 180°
- Diff: 2
- Section: 2.6

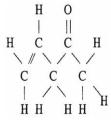
58) The HCH bond angle in propane (CH<sub>3</sub>CH<sub>2</sub>CH<sub>3</sub>) is \_\_\_\_\_.

- Answer: approximately 109.5°
- Diff: 2
- Section: 2.6

59) The CCO bond angle in acetone (CH<sub>3</sub>COCH<sub>3</sub>) is \_\_\_\_\_.

- Answer: approximately 120°
- Diff: 2
- Section: 2.6

60) The molecule shown below contains \_\_\_\_\_ pi bonds and \_\_\_\_ sigma bonds.



- Answer: 2, 13
- Diff: 2
- Section: 2.6

61) The molecule shown below contains \_\_\_\_\_ sigma bonds and \_\_\_\_\_ pi bonds.



Answer: 14 sigma, 3 pi

Diff: 2 Section: 2.6

62) What hybrid atomic orbitals are overlapping to form the carbon-oxygen s bond in acetaldehyde (CH<sub>3</sub>CHO)?

Answer: carbon sp<sup>2</sup> and oxygen sp<sup>2</sup>

Diff: 2 Section: 2.6

63) Provide the hybridization of oxygen in dimethyl ether (CH<sub>3</sub>OCH<sub>3</sub>) and estimate the COC bond angle.

Answer: The hybridization of the oxygen atom is  ${\rm sp}^3$  and the COC bond angle is slightly less than

109.5°. Diff: 2 Section: 2.6

64) Provide the hybridization of oxygen in acetaldehyde (CH3CHO) and estimate the OCH bond angle.

Answer: The hybridization of the oxygen atom is sp<sup>2</sup> and the OCH bond angle is approximately 120°.

Diff: 2 Section: 2.6

65) Choose the correct hybridization for the atom indicated in the molecule below.

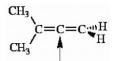


A) sp

B) sp<sup>2</sup> C) sp<sup>3</sup>

D) none of the above

Answer: D Diff: 3 Section: 2.6 66) Choose the correct hybridization for the atom indicated in the molecule below.



- A) sp
- B) sp<sup>2</sup>
- C) sp3

D) none of the above

Answer: A Diff: 3 Section: 2.6

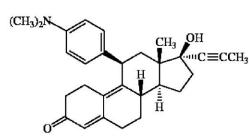
67) Boron trifluoride (BF3) is a molecule in which the boron atom is \_\_\_\_\_ hybridized and the FBF bond angle is \_\_\_\_\_.

Answer: sp<sup>2</sup>, 120°

Diff: 3

Section: 2.6

68) The synthetic steroid RU-486 is shown below. How many pi bonds does RU-486 contain?



Answer: 8 Diff: 3 Section: 2.6

69) Structures which differ only in rotations about a single bond are called \_\_\_\_\_.

**Answer: Conformations** 

Diff: 2 Section: 2.7

70) From a molecular orbital perspective, why is there relatively free rotation about the carbon-carbon bond of ethane (CH<sub>3</sub>CH<sub>3</sub>)?

Answer: This carbon-carbon s bond is formed by the head-to-head overlap of two sp<sup>3</sup> hybrid orbitals. Rotation about this bond does not disrupt the orbital overlap.

Diff: 2

71) From a molecular orbital perspective why isn't there relatively free rotation about the carbon-carbon double bond in ethene (CH<sub>2</sub>=CH<sub>2</sub>)?

Answer: Two carbon p atomic orbitals overlap side-to-side and in phase to form the p bond that is present. Rotation about the carbon-carbon bond axis requires quite a bit of energy because the p bond is broken as the overlap between the two p orbitals is disrupted.

Diff: 2 Section: 2.7

72) Explain why the free rotation about the carbon-carbon bond in CH<sub>3</sub>CH<sub>3</sub> is not present in CH<sub>2</sub>CH<sub>2</sub>. Answer: The single carbon-carbon sigma bond present in CH<sub>3</sub>CH<sub>3</sub> is formed by the overlap of two C sp<sup>3</sup> hybrid atomic orbitals. The overlap of these orbitals is not disrupted by rotation about the carbon-carbon bond axis. In the case of CH<sub>2</sub>CH<sub>2</sub>, the carbon-carbon bond is a double bond with both a sigma and pi bond present. Rotation about the carbon-carbon bond axis disrupts the overlap of the two carbon p orbitals forming the pi bond.

Diff: 2 Section: 2.7

73) Which of the following best describes the relationship between the two structures shown?

A) They represent the same compound.

B) They represent different compounds that are constitutional isomers.

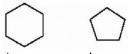
C) They represent different compounds that are geometric isomers.

D) They represent different compounds that are alkenes.

E) They represent different compounds that are alkanes.

Answer: A Diff: 1 Section: 2.8

74) Are the two compounds shown below best described as <u>cis-trans isomers</u>, <u>constitutional isomers</u>, or <u>not isomeric</u>?



Answer: not isomeric

Diff: 1 Section: 2.8 75) Are the two compounds shown below best described as <u>cis-trans isomers</u>, <u>constitutional isomers</u>, or <u>not isomeric?</u>

**^ ^ ^**

Answer: constitutional isomers

Diff: 1 Section: 2.8

76) Are the two compounds shown below best described as <u>cis-trans isomers</u>, <u>constitutional isomers</u>, or <u>not isomeric</u>?

H OH

Answer: constitutional isomers

Diff: 2 Section: 2.8

77) Which of the following compounds is **not** a constitutional isomer of a compound with an empirical formula C<sub>3</sub>H<sub>7</sub>O and a formula mass of 118.164?

A)

$$\sim$$
0 $\sim$ 0 $\sim$ 

B)

C) OH OH

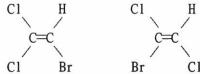
D)

E)

Answer: E Diff: 2 Section: 2.8 78) Provide the skeletal structures of the five constitutional isomers with molecular formula  $C_6H_{14}$ . Answer:

Diff: 2 Section: 2.8

79) Are the two compounds shown below best described as <u>cis-trans isomers</u>, <u>constitutional isomers</u>, or <u>not isomeric</u>?



Answer: constitutional isomers

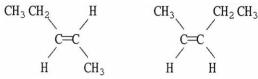
Diff: 2 Section: 2.8

80) Are the two compounds shown below best described as <u>cis-trans isomers</u>, <u>constitutional isomers</u>, or not isomeric?

Answer: constitutional isomers

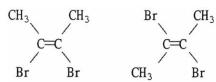
Diff: 2 Section: 2.8

81) Are the two compounds shown below best described as <u>cis-trans isomers</u>, <u>constitutional isomers</u>, or <u>not isomeric?</u>



Answer: cis-trans isomers

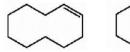
Diff: 2 Section: 2.8 82) Are the two compounds shown below best described as <u>cis-trans isomers</u>, <u>constitutional isomers</u>, or <u>not isomeric</u>?



Answer: cis-trans isomers

Diff: 2 Section: 2.8

83) Are the two compounds shown below best described as <u>cis-trans isomers</u>, <u>constitutional isomers</u>, or <u>not isomeric</u>?



Answer: cis-trans isomers

Diff: 2

Section: 2.8

84) Provide the condensed formulas of three structural isomers with molecular formula  $C_5H_{12}$  and arrange them in order of increasing boiling point.

Answer: C(CH<sub>3</sub>)<sub>4</sub> < (CH<sub>3</sub>)<sub>2</sub>CHCH<sub>2</sub>CH<sub>3</sub> < CH<sub>3</sub>(CH<sub>2</sub>)<sub>3</sub>CH<sub>3</sub>

Diff: 2 Section: 2.8

85) A molecule of acetylene ( $C_2H_2$ ) has a \_\_\_\_\_ geometry and a molecular dipole moment that is

- A) tetrahedral, nonzero
- B) bent, nonzero
- C) bent, zero
- D) linear, nonzero
- E) linear, zero

Answer: E Diff: 1

Section: 2.9

- 86) Which of the following statements is **correct**?
- A) Higher molecular dipole values  $(\mu)$  are associated with nonpolar molecules
- B) All polar molecules are capable of hydrogen bond formation
- C) The polarity of a molecule is dependent on its three-dimensional structure
- D) Induced dipole interactions are usually stronger than dipole-dipole interactions
- E) Polar solutes tend to be more soluble in nonpolar solvents

Answer: C Diff: 1 Section: 2.9 87) Which one of the molecules shown below has no net molecular dipole moment?

- A) CH<sub>3</sub>Cl
- B) H2C□CH2
- C) CH2O
- D) CH<sub>2</sub>Cl<sub>2</sub>
- E) CH<sub>3</sub>OH Answer: B

Diff: 2

Section: 2.9

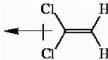
88) Which one of the molecules shown below has a net molecular dipole moment?

- A) CCl4
- B) CO<sub>2</sub>
- C) CH<sub>3</sub>CCl<sub>3</sub>
- D) BeCl<sub>2</sub>

Answer: C Diff: 2 Section: 2.9

89) Does 1,1-dichloroethene ( $Cl_2C \square CH_2$ ) have a net molecular dipole moment? If it does, draw the molecule and indicate the direction of this molecular dipole moment.

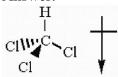
Answer: Net molecular dipole moment present.



Diff: 2 Section: 2.9

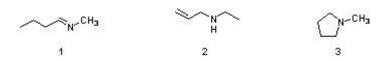
90) Draw the three-dimensional structure of chloroform (CHCl<sub>3</sub>) and show the direction of the molecular dipole moment.

Answer:



Diff: 2

91) Which sequence ranks the following isomers in order of increasing boiling points?



- A) 2<1<3
- B) 2<3<1
- C) 3<1<2
- D) 3<2<1

Answer: C

Diff: 2

Section: 2.9

92) Does the  $C \square O$  bond in methanol (CH3OH) possess an individual bond dipole moment? Briefly explain your answer.

Answer: Yes, the  $C \square O$  bond in methanol does have an individual bond dipole moment since the C and O atoms comprising the bond have differing electronegativities.

Diff: 3

Section: 2.9

93) Draw the structure of the isomeric form of 1,2-dichloroethene (CHCl $\square$ CHCl) which has no net dipole moment.

Answer:

Diff: 3

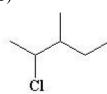
94) Which of the following has the highest boiling point?

OH

B)

C)

D)



E)

Answer: A Diff: 1

Section: 2.10

- 95) What intermolecular forces are present among molecules in dimethyl ether, CH3OCH3?
- A) London forces only
- B) hydrogen bonding only
- C) both London dispersion forces and hydrogen bonding
- D) both London dispersion forces and dipole-dipole forces

Answer: D Diff: 2

Section: 2.10

- 96) Which of the molecules below can hydrogen bond to another of the same compound?
- A) CH3CH2OCH2CH3
- B) CH<sub>3</sub>CH<sub>2</sub>COOCH<sub>3</sub>
- C) (CH<sub>3</sub>CH<sub>2</sub>)<sub>2</sub>CHOH
- D) CH3CH2COCH2CH3

E) all of the above

Answer: C Diff: 2

97) What intermolecular attractions exist in a pure sample of methylthiol, CH<sub>3</sub>SH?

Answer: London dispersion forces and dipole-dipole attractions

Diff: 2

Section: 2.10

98) Which of the molecules below has the higher boiling point? Briefly explain your choice.

#### CH3CH2CH2OH or CH3CH2OCH3

Answer: CH3CH2CH2OH has the higher boiling point since it is capable of intermolecular hydrogen

bonding. Diff: 2

Section: 2.10

99) Which of the molecules below has the higher boiling point? Briefly explain your choice.

#### CH3CH2CH2CH3 or (CH3)2CHCH2CH3

Answer: CH<sub>3</sub>CH<sub>2</sub>CH<sub>2</sub>CH<sub>2</sub>CH<sub>3</sub> has the higher boiling point. As the degree of branching increases, the surface area of the molecule decreases and the potential for intermolecular attraction via London forces decreases. Greater surface area leads to a more intermolecular attraction which in results in a higher boiling point.

Diff: 2

Section: 2.10

100) Would you expect sodium chloride (NaCl) to be highly soluble in the organic solvent hexane (CH<sub>3</sub>CH<sub>2</sub>CH<sub>2</sub>CH<sub>2</sub>CH<sub>3</sub>)? Briefly explain your answer.

Answer: One would <u>not</u> expect NaCl to be highly soluble in hexane. NaCl is an ionic solid (i.e., a very polar material) while hexane is nonpolar. Nonpolar solvent molecules do not solvate ions well. The attractions of oppositely charged ions to each other are vastly greater than the weak attractions of the ions for the solvent.

Diff: 2

Section: 2.10

101) What type of intermolecular force results from the attraction of coordinated temporary dipoles induced in adjacent molecules?

Answer: London dispersion forces

Diff: 2

Section: 2.10

102) Which of the molecules below has the higher boiling point? Briefly explain your choice.

#### (CH<sub>3</sub>)<sub>3</sub>N or CH<sub>3</sub>CH<sub>2</sub>CH<sub>2</sub>NH<sub>2</sub>

Answer: CH<sub>3</sub>CH<sub>2</sub>CH<sub>2</sub>NH<sub>2</sub> has the higher boiling point since it is capable of intermolecular hydrogen

bonding. Diff: 3

103) The compounds below are base pairs used to form supramolecular polymers (*Org. Lett.* **2011**, 240). They are held together by three intermolecular hydrogen bonds and each contains one intramolecular hydrogen bond. Which atom in structure B forms a hydrogen bond with the circled hydrogen in structure A?

Structure A

Structure B

A) 1

B) 2

C) 3

D) 4

Answer: C Diff: 3

Section: 2.10

104) Which compound is more soluble in water? Briefly explain your choice.

#### (CH<sub>3</sub>)<sub>2</sub>NH or CH<sub>3</sub>CH<sub>2</sub>CH<sub>3</sub>

Answer: (CH<sub>3</sub>)<sub>2</sub>NH is more soluble in water since it can hydrogen bond with water. Alkanes are not capable of hydrogen bonding with water.

Diff: 2

Section: 2.11

105) Which compound is more soluble in water? Briefly explain your choice.

#### CH3OCH3 or CH3CH2OH

Answer: CH<sub>3</sub>CH<sub>2</sub>OH is more soluble in water since it can donate a hydrogen bond to water and accept a hydrogen bond from water. CH<sub>3</sub>OCH<sub>3</sub> can only accept a hydrogen bond from water; it does not have hydrogen which can hydrogen bond to water.

Diff: 3

Section: 2.11

106) Which functional groups below indicate the presence of two atoms connected by a triple bond?

- A) alkyne
- B) alkene
- C) nitrile
- D) ester
- E) both A and C

Answer: E

Diff: 1

107) What name is given to a hydrocarbon that contains a carbon-carbon triple bond?

A) alkane

B) alkene

C) alkyne

D) aromatic

E) none of the above

Answer: C Diff: 1

Section: 2.12

108) Do any of the six-membered rings present in RU-486 have the structural features which characterize an aromatic hydrocarbon?

Answer: Yes

Diff: 1

Section: 2.12

109) Draw the structure of any hydrocarbon alkane which contains 5 carbon atoms.

Answer: CH<sub>3</sub>CH<sub>2</sub>CH<sub>2</sub>CH<sub>2</sub>CH<sub>3</sub> (CH<sub>3</sub>)<sub>2</sub>CHCH<sub>2</sub>CH<sub>3</sub> (CH<sub>3</sub>)<sub>4</sub>C

Diff: 2

Section: 2.12

110) Draw the structure of any hydrocarbon alkene which contains 4 carbon atoms.

Answer:

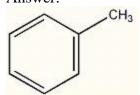
~ ~ \ \ \ \ \

Diff: 2

Section: 2.12

111) Provide the structure of an aromatic compound with seven carbon atoms.

Answer:



Diff: 2

Section: 2.12

112) Choose the functional group which is **not** represented in the structure of RU-486.

A) alkyne

B) alcohol

C) ketone

D) amine

E) ether

Answer: E

Diff: 1

- 113) Which of the molecules below is an ester?
- A) CH<sub>3</sub>CH<sub>2</sub>CH(CH<sub>3</sub>)<sub>2</sub>
- B) CH3OCH2CH2CH3
- C) CH<sub>3</sub>COOH
- D) CH3COOCH3
- E) HC≡CCH<sub>3</sub>

Answer: D Diff: 1

Section: 2.13

- 114) Which of the functional groups below contain a hydroxyl group as a part of their structure?
- A) aldehyde
- B) alcohol
- C) carboxylic acid
- D) amine
- E) B and C only

Answer: E Diff: 1

Section: 2.13

- 115) Which of the class of organic compound below contains a carbonyl group as a part of its structure?
- A) aldehyde
- B) ketone
- C) carboxylic acid
- D) ester
- E) all of the above

Answer: E Diff: 1

Section: 2.13

- 116) Which of the following does not contain a carbonyl group?
- A) aldehyde
- B) ketone
- C) carboxylic acid
- D) ester
- E) ether

Answer: E

Diff: 1

117) Which of the following functional groups **does not** have at least one sp<sup>2</sup> hybridized carbon atom as a constituent of the group?

A) carboxylic acid

B) alkene

C) aldehyde

D) ether

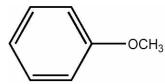
E) ester

Answer: D

Diff: 1

Section: 2.13

118) Anisole, the compound shown below, is an example of \_\_\_\_\_.



A) an ester

B) an ether

C) an alcohol

D) an aldehyde

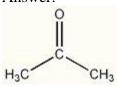
E) a ketone

Answer: B Diff: 1

Section: 2.13

119) Acetone is a ketone that contains three carbon atoms. Provide its structure.

Answer:



Diff: 1

Section: 2.13

120) What is the name of the characteristic functional group found in the molecule CH<sub>3</sub>CH<sub>2</sub>COOH?

Answer: This molecule is a carboxylic acid which contains the carboxyl group as its characteristic functional group.

Diff: 1

121) Dopamine is shown below. What functional group, or structural element is not present in this compound?

- A) hydroxyl
- B) amino
- C) methylene
- D) aromatic ring
- E) carboxyl

Answer: E Diff: 1

Section: 2.13

122) Which molecule below is an ether?

A) CH3CH2OCH2CH3

- B) (CH<sub>3</sub>)<sub>2</sub>CHCH<sub>2</sub>OH
- C) (CH<sub>3</sub>)<sub>2</sub>CHCH<sub>2</sub>NH<sub>2</sub>
- D) (CH<sub>3</sub>)<sub>2</sub>C=CH<sub>2</sub>
- E) CH3CH2CH2CO2H

Answer: A Diff: 1

Use the following structure for the questions below.

### Saquinavir Structure

- 123) Which of the following functional groups is **not** present in the HIV protease inhibitor drug called Saquinavir?
- A) alcohol
- B) amide
- C) aromatic
- D) amine
- E) ketone

Answer: E

Diff: 2

Section: 2.13

- 124) Which functional group occurs more than two times in the structure of the HIV protease inhibitor drug called Saquinavir?
- A) ketone
- B) carboxylic acid
- C) amine
- D) amide
- E) alkene

Answer: D

Diff: 2

125) Which of the molecules below can be properly called an amine?

- A) CH<sub>3</sub>CN
- B) CH<sub>3</sub>COOH
- C) CH3CH2CH2OH
- D) CH3CH2NHCH3
- E) CH3CH2CH2NO2

Answer: D Diff: 1

Section: 2.14

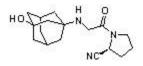
126) Provide the condensed structures of two structurally isomeric amines that contain two carbons.

Answer: (CH3)2NH and CH3CH2NH2

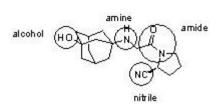
Diff: 2

Section: 2.14

127) Vildagliptin is a recently released antidiabetic drug (*J. Med. Chem.* **2010**, 7902). Circle and name each functional group in vildagliptin.



Answer:



Diff: 2

Section: 2.14

128) Which molecule below is an alkene?

A) CH3CH2OCH2CH3

B) (CH<sub>3</sub>)<sub>2</sub>CHCH<sub>2</sub>OH

C) (CH3)2C=CH2

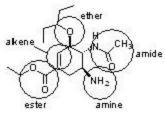
D) (CH<sub>3</sub>)<sub>2</sub>CHCH<sub>2</sub>NH<sub>2</sub>

E) CH3CH2CH2CO2H

Answer: C Diff: 2

129) The structure of Tamiflu, an antiinfluenza drug, is shown below (*Organic Lett.* **2007**, 259). Circle and identify each functional group in Tamiflu.

Answer:



Diff: 3